FIGURE 7208

BEAM CLAMPS



UNIVERSAL JR. BEAM CLAMP

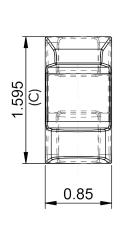
FEATURES

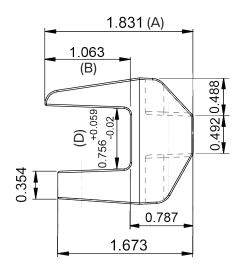
- · Finish: Plain or zinc plated
- · Material: Malleable iron, ASTM A47 Grade 32510
- Per: MSS SP-58, type 19
- · Hanger rod not included
- 3/8" and 1/2" Universal Design: Allows for use in an upright and inverted position on the top and bottom flange of beam
- · UL Approved
- FM Approved

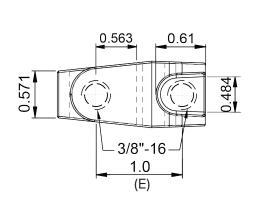












REFERENCE CHART

Catalog Number	Finish	Rod Size	Max Load		Dimensions										Weight	
					in.					mm					vveignt	
			lbs	kn	Α	В	С	D	Е	Α	В	С	D	E	oz	kg
FNW7208UPC	Plain	3/8"-16	400	1.78	1.83	1.06	1.6	0.75	1	46.5	26.9	40.6	19.1	25.4	5.07	0.14
FNW7208UZC	Zinc Plated	3/8"-16	400	1.78	1.83	1.06	1.6	0.75	1	46.5	26.9	40.6	19.1	25.4	5.30	0.15

Note: Do not overtighten the set screw or the clamp can be damaged. The set screw should be finger-tight, then given approximately an additional 1/4 to 1/3 turn. The recommended set screw torque is 5 ft-lbs (60 in-lbs).

FIGURE 7208

BEAM CLAMPS



UNIVERSAL JR. BEAM CLAMP

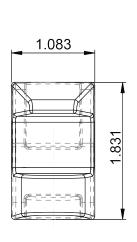
FEATURES

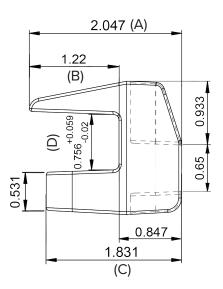
- · Finish: Plain or zinc plated
- · Material: Malleable iron, ASTM A47 Grade 32510
- Per: MSS SP-58, type 19
- · Hanger rod not included
- 3/8" and 1/2" Universal Design: Allows for use in an upright and inverted position on the top and bottom flange of beam
- · UL Approved
- FM Approved

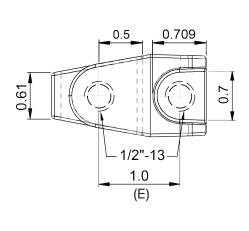












REFERENCE CHART

Catalog Number	Finish	Rod Size	Max Load		Dimensions										Weight	
					in.					mm					Weight	
			lbs	kn	Α	В	С	D	Е	Α	В	С	D	E	oz	kg
FNW7208UPD	Plain	1/2"-13	800	3.56	2.05	1.22	1.83	0.75	1	52.1	31.0	46.5	19.1	25.4	8.50	0.24
FNW7208UZD	Zinc Plated	1/2"-13	800	3.56	2.05	1.22	1.83	0.75	1	52.1	31.0	46.5	19.1	25.4	8.67	0.25

Note: Do not overtighten the set screw or the clamp can be damaged. The set screw should be finger-tight, then given approximately an additional 1/4 to 1/3 turn. The recommended set screw torque is 5 ft-lbs (60 in-lbs).