

GEBERIT SIGMA70 ACTUATORS

For Sigma Concealed Tanks, 2x6 and 2x4 Installations

SPECIFICATIONS

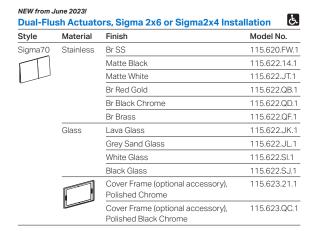
Actuators for concealed tank and carrier system. Actuator flush plates shall be glass, zinc die-cast or fabricated stainless steel and plated to guard against scratches. All components shall be compliant with applicable codes and product standards.

FEATURES

- Designed to maintain appearance push after push
- Moving parts are accessible behind actuator flush plate
- Made of glass, zinc die cast or stainless steel and plated
- Available in a variety of unique combinations of finish/color
- Incorporates water saving possibilities when used with Geberit dual-flush tanks
 1.6 GPF (6 LPF) and 0.8 GPF (3 LPF) or
 1.28 GPF (4.8 LPF) and 0.8 GPF (3 LPF)
- Includes mounting frame and hardware

WARRANTY

• One-year limited warranty



NOTE: ORDER GUARANTEED TO FULFILL UNTIL 4/1/23 Dual-Flush Actuators, Sigma 2x6 Installation			હ
Style	Material	Finish	Model No.
Sigma70	Plastic	Customizable	115.620.00.1
	Stainless	Br SS	115.620.FW.1
	Glass	Lava Glass	115.620.JK.1
		Grey Sand Glass	115.620.JL.1
		White Glass	115.620.SI.1
		Black Glass	115.620.SJ.1
Dual-Flu	sh Actuate	ors, Sigma 2x4 Installation	<u>ځ</u>
Sigma70	Plastic	Customizable	115.625.00.1
	Stainless	Br SS	115.625.FW.1
	Glass	Lava Glass	116.625.JK.1

Grey Sand Glass

White Glass

Black Glass





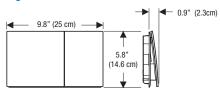
Geberit 2100 S. Clearwater Drive Des Plaines, IL 60018 USA

P 847-803-7777 F 847-849-1845

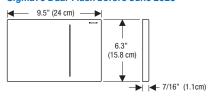
www.geberit.us

DIMENSIONS

Sigma70 Dual-Flush from June 2023



Sigma70 Dual-Flush before June 2023



Products marked with comply with the American Disabilities Act (ADA) when installed per the requirements of the latest ADA Accessibility Guidelines (ADAAG) and/or ICC/ANSI A117.1.

116.625.JL.1

115.625.SI.1

115.625.SJ.1

ARCHITECT/ENGINEER APPROVAL			
Job Name:			
Date:	Quantity:		
Model Specified:			
Variations Specified:			
Customer/Wholesaler:			
Contractor:			
Architect:			