Yepsen™



20" rectangular undermount bathroom sink, no overflow **K-28823-G8**

Features

- Deep rectangular basin in opaque glass with concealing linear texture
- Handcrafted in small batches by expert glassmakers, featuring bubbles, textures, and other markings, unique to each individual piece
- Glass material provides a strong durable surface that is easy to clean yet visually distinctive
- The Yepsen sink is available in clear glass, translucent colors, and opaque colors
- Allows flexible faucet and accessory installation
- No faucet holes; requires wall- or counter-mount faucet

Installation

Undermount

Included Components

Additional Components: 1070246 1201980



ADA

Codes/Standards CSA B45.11/IAPMO Z401 ADA ICC/ANSI A117.1

KOHLER® One-Year Limited Warranty

See website for detailed warranty information.

Available Colors/Finishes

Color tiles intended for reference only.

Color Code Description

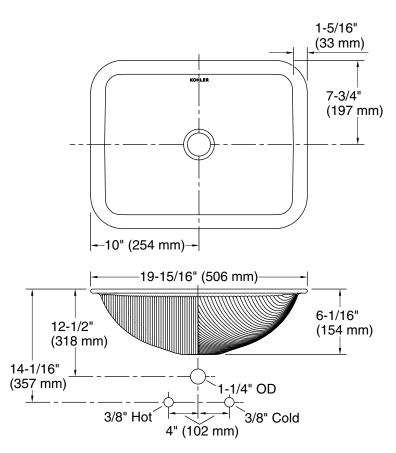
B11 Ice

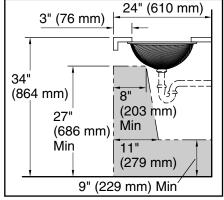


Yepsen™

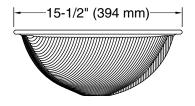


20" rectangular undermount bathroom sink, no overflow **K-28823-G8**





Recommended ADA Installation



Technical Information

All	product	dimensions	are	nominal.

Bowl configuration: Installation:	Single Undermount
Min. base cabinet width:	13" (330 mm)
Bowl area (Only):	Length: 17-3/8" (441 mm) Width: 13" (330 mm) Bowl depth: 5-5/16" (135 mm) Water depth: 5-5/16" (135 mm)
With overflow:	No
Drain hole:	1-11/16" (43 mm)
Template:	Undermount, 1281904-7, required, included

Notes

Install this product according to the installation instructions.

ADA compliant when installed to the specific requirements of these regulations.

