

SUBMITTAL 24LUAS1R



Inverter Driven Heat Pump

24,000 BTU Single Zone Mid Static Duct System

Job Name		
Location	Date	
Engineer	Approval	
Submitted To	Construction	
Submitted By	Unit No	
Reference	Drawing No	

PRODUCT FEATURES

- Up To 0.8" WC
- Quiet Operation (as low as 24 db)
- Automatic Static Pressure Detection
- Heating Operation Rated Down to -5 °F
- Built-in Drain Pump
- Lineset Length up to 164ft
- Controls Sold Separately





MODEL NUMBERS				
Indoor Unit			ARUH24LUAS	
Outdoor Unit AOUH24LUA				
System			24LUAS1R	
EFFICIENCIES				
SEER				
SEER 2			18.5	
EER				
EER 2	EER 2 11.7			
HSPF				
HSPF 2 (IV) / HSPF 2 (V)			10/8.1	
СОР	kW/kW			
СОР	Btu/hW			
COP2	kW/kW	3.6		
COP2	Btu/hW		12.4	
OUTDOOR TEMPERATUR	E OPERATIO	N RANGE		
Cooling	۰۲(۰۲)		-5 to 115 (-21 to 46)	
Heating	°F(°C)	-5 to 75 (-21 to 24)		
CAPACITIES				
Cooling	Rated Min.–Max.		24000	
Cooling		Btu/h	5,400-28,000	
Heating	Rated		27000	
Heating	Min.–Max.		5,400-32,000	
LINESET REQUIREMENTS	5			
Connection Method			Flare	
Liquid	in (mm)		Ø3/8 (Ø9.52)	
Gas	111 (111111)		Ø5/8 (Ø15.88)	
Pre-charge length		66 (20)		
Minimum Length	ft (m)	16 (5)		
Max. length		164 (50)		
Max. height difference	1	98 (30)		
INDOOR DIMENSIONS &	WEIGHT			
Net (H × W × D)	in (mm)	11-13/16 × 39-3/8 × 27-9/16 (300 × 1,000 × 700)		
Gross (H × W × D)	()	15-3/4 × 48-3/4 × 34-7/16 (400 × 1,238 × 875)		
Net Weight	lb (kg)	93 (42)		
Gross Weight	iv (kg)	110 (50)		
OUTDOOR DIMENSIONS	& WEIGHT			
Net (H x W x D)	in (mm)	31 × 37 × 12-5/8 (788 × 940 × 320)		
Gross (H x W x D)	()	38-1/16 × 40-7/16 × 17-1/2 (966 × 1,027 × 445)		
AL . MAZ . L.		117 (52)		

Warranty Information



7 Year Compressor, 5 Year Parts out-of-the-box Warranty



10 Year Compressor, 10 Year Parts Warranty when registered within 60 days of installation in a residence



12 Year Compressor, 12 Year Parts Warranty when registered within 60 days of installation in a residence, and installed by a Fujitsu Elite contractor

ACCESSORIES	
UTY-RNRUZ- Series	Wired Remote Controller
UTY-RSRY	Simple Remote Controller
UTY-RHRY	Simple Remote Controller
UTY-LBTUM	IR Receiver Kit with Wireless Remote Controller
UTY-XSZXZ1	Remote Sensor Unit
UTD-LFNB	Long-life Filter
UTY-XWZXZG	External Connect Kit
UTY-XCSX	External Input and Output PCB
UTZ-GXNA	External Input and Output PCB Bracket
UTY-TFSXJ4	WLAN Adapter
UTY-VMSX	Modbus Converter
UTY-VKSX	KNX Convertor
UTY-TTRXZ1	Thermostat Converter
UTY-VTGX	Network Converter
UTY-VTGXV	Network Converter (AC power supply)
UTY-TERX	External Switch Controller

Due to continuous product improvements, specifications are subject to change without notice. Please log in to the Fujitsu Portal for the most up-to-date documentation https://connect.fujitsugeneral.com

Effective Date: 4/12/2023

lb (kg)

Net Weight

Gross Weight

Fujitsu General America, Inc. • 340 Changebrige Rd, Pine Brook, NJ 07058 • Toll Free: (888) 888-3424 • www.fujitsugeneral.com

117 (53)

134 (61)







Inverter Driven Heat Pump

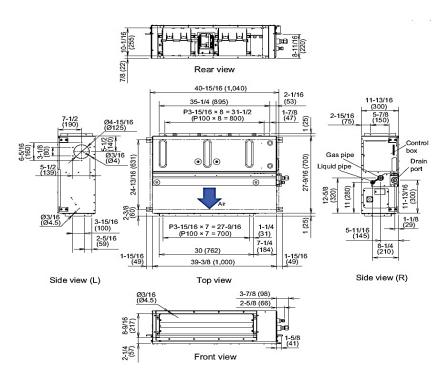
24,000 BTU Single Zone Mid Static Duct System

FAN DATA	_			
		HIGH	CFM (m3/h)	800 (1,360)
	Cooling	MED		636 (1,080)
		LOW		518 (880)
Indoor Unit Airflow rate		QUIET		400 (680)
indoor unit Airriow rate	Heating	HIGH		800 (1,360)
		MED		636 (1,080)
		LOW		518 (880)
		QUIET		400 (680)
Outdoor Unit Airflow	Cooling	•		2,187 (3,715)
rate	Heating			2,187 (3,715)
SOUND PRESSURE				
		HIGH	dB (A)	35
	Cooling	MED		30
		LOW		28
Indoor Unit		QUIET		24
indoor onic	Heating	HIGH		35
		MED		30
		LOW		28
		QUIET		24
Outdoor Unit	Cooling			52
Odtdoor Offic	Heating			54
REFRIGERANT				
Туре				R410A
Charge	lb oz			4 lb 10 oz
charge	g			2100
Oil Type				POE (RB68)

ELECTRICAL SPECIF	ICATIONS			
Voltage/Frequency/	/Phase			208/230 V~ 60 Hz
Available Voltage R	Range	187–253		
Current	Cooling	Rated		9.1
	Heating	Rated		9.6
Maximum Operation	a Current	Cooling		15.8
Maximum Operating Current		Heating	A	15.8
Starting current				10.3
MCA				19.2
Maximum Circuit Breaker				20
	Cooling	Rated		2.05
Input Power		Min.–Max.	kW	0.44-2.89
iliput rowei	Heating	Rated	KVV	2.17
		Max.		3.29
Power Factor	Cooling	Cooling		97.9
rowerractor	Heating		%	98.3
OTHER				
Moisture Removal		pints/h (L/h)		5.1 (2.4)
Energy Star				No
	Material		PVC	
Drain hose	Tip diameter	in (mm)	Ø1/2 (Ø13.0) (I.D.)	
			Ø5/8 to Ø11/16 (Ø16.0 to Ø16.7)	
	Cooling	°F (°C)	64 to 90 (18 to 32)	
Operation Range		%RH	80 or less	
	Heating	°F (°C)	60 to 86 (16 to 30)	
Static Pressure Range		inWG (Pa)	0.12 to 0.80 (30 to 200)	

DIMENSIONS:

Units: In. (mm)



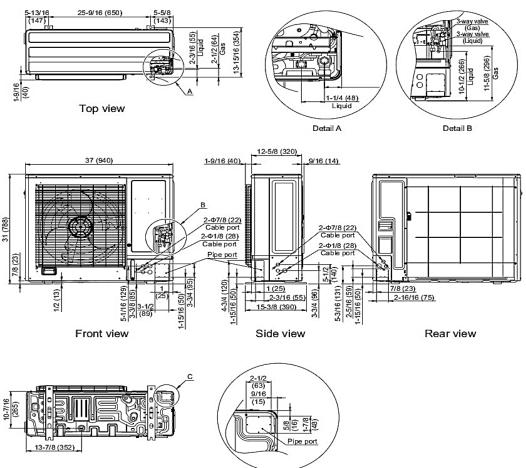


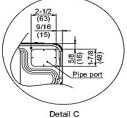
Inverter Driven Heat Pump

24,000 BTU Single Zone Mid Static Duct System

DIMENSIONS

Outdoor Unit





Bottom view