

32" undermount double-bowl workstation kitchen sink

K-33664-PC

Features

- 33" (838 mm) minimum base cabinet width
- Offset, double-bowl sink
- 9" (229 mm) depth provides generous workspace
- Smart Divide® feature offers a lower bowl divider that increases workspace versatility
- Rear drains increase workspace in the sink and storage space underneath
- Rounded 3/8" (10 mm) corners are easy to clean
- SilentShield® sound-absorption technology offers quieter performance
- All included accessories nest neatly together for easy storage when not in use
- Included accessories: cutting board, drain board, colander / drying rack, soaking bin with drain, stainless steel bottom sink ASME A112.19.3/CSA B45.4 rack, drain cover
- Sink drain and strainer sold separately



Premium 16-gauge stainless steel

Installation

- Undermount
- Installation hardware and templates included

Recommended Products/Accessories

K-35484 Three-piece workstation sink prep bowl set

K-35487 Three-piece ice bucket set

K-35488 Ice bucket holder

K-35489 HDPE cutting board

K-35491 Marble serving tray

K-35485 Workstation sink cover

Optional Products/Accessories

K-8801 Sink drain and strainer with tailpiece

K-11352 Disposal Flange with Stopper

K-23729 Stainless steel cleaner

K-35492 Bar sink cover

Included Components

K-33675 Left-side sink rack for K-33664-PC Strive kitchen sink

K-35478 Three-piece workstation sink accessory set

K-35480 Hardwood cutting board

K-35482 Drain cover



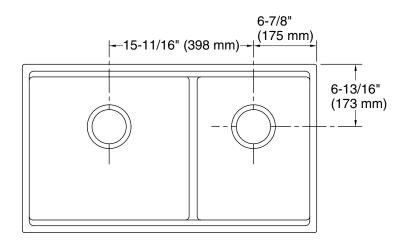
Codes/Standards

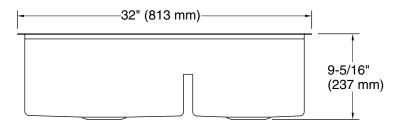
KOHLER® Stainless Steel Sinks Lifetime Limited Warranty

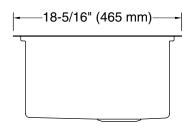
See website for detailed warranty information.



32" undermount double-bowl workstation kitchen sink K-33664-PC







Technical Information

All product dimensions are nominal.

Basin configuration: Large Bowl on Left Min. base cabinet 33" (838 mm)

width:

Bowl area (Left): Length: 17-1/8" (435 mm)

Width: 15-9/16" (395 mm) Bowl depth: 9" (229 mm) Water depth: 9" (229 mm)

Bowl area (Right): Length: 12" (305 mm)

Width: 15-9/16" (395 mm) Bowl depth: 9" (229 mm) Water depth: 9" (229 mm)

Drain hole: 3-3/4" (94 mm)

Template: Undermount, 1564888-7, required,

included

Notes

Install this product according to the installation instructions.

"NOTICE: Countertop manufacturer or cutter must use the cut-out template provided with the product, or a current one provided by Kohler Co. (call 1-800-4KOHLER). Kohler Co. is not responsible for cutout errors when the incorrect cut-out template is used."

