KALLISTA

Original For Her Undercounter Basin

FEATURES

- Vitreous china for a remarkably clean, sanitary product that maintains its polished shine
- Undercounter mounting
- Includes mounting hardware
- Available without overflow only
- Complements the Original collection

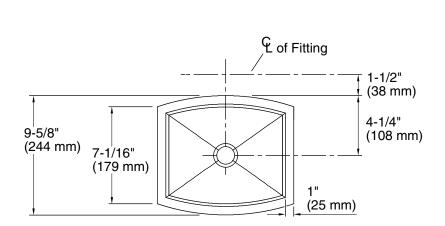
CODES/STANDARDS APPLICABLE

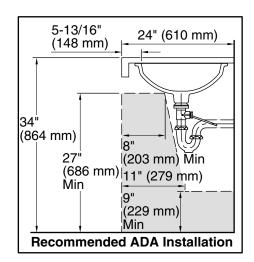
Specified model meets or exceeds the following:

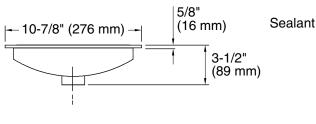
- ASME A112.19.2/CSA B45.1
- ADA
- ICC/ANSI A117.1

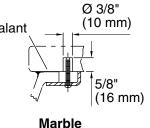
P72026

ADA









Installation



Wood Installation

PRODUCT INFORMATION					
Fixture*:	Basin Area	Water Depth			
Lavatory	9" (229 mm) x 7-3/4" (197 mm)	2-3/8" (60 mm)			
Outlet	Ø 1-1/2" (38 mm)				
*Approximate Measurements For Comparison Only					
Included Components:					
Basin Clamp Assembly					
Cutout Templa	ate	87028-7			

INSTALLATION NOTES			
All dimensions are nominal.			
Will comply with ADA when installed per section 606 Lavatories and			
Sinks of the 2010 ADA Standards for Accessible Design.			
Supplied basin clamp assemblies require 1" (25 mm) minimum			
countertop thickness. Installer must supply anchors for thinner			
countertops.			

SPECIFIED MODEL					
Model	Description	Finishes			
P72026-00 Original For Her Undercounter Basin		☐ 0 Stucco White	☐ 96 Linen		

We reserve the right to make revisions without notice in the design of products or in packaging unless this right has specifically been waived at the time the order is accepted.