



CPVC EDITION

PLATINUM CELL





INDEX

Pressure Fittings and Unions	
Pressure Fittings	1-2
Unions	
Compression Fittings	
Compression Couplings	
Compression Tees	
	_
Transition Adapters	2.4
Transition Adapters	
Drop Ears	
Transition Unions	
Transition Adapters PEX	
CPVC Stub Outs	4
Ball Valves	
Residential Ball Valves	
Commercial Lo-Torque™ Ball Valves	4
Supply Valves	
Cosley Series 1/4 Turn Valves	5
Water Hammer Arrester	
Boiler Drain Valves	
Stop Valves	
Stop and Waste Valves	
Washing Machine Valves	
Pipe Support Kit	
Pipe Support Kit Pipe Support Kit	6
Accessories and Repair Kits	
Snap-Fix™	6
Glossary	
Catalog Navigation	7
Organization	7
Column Header Information	
Product Configuration	7
KBI's Quality Policy	
Limited Lifetime Warranty	
Order and Freight Policy	8
Standards & Specifications	8
Recommendations for Installers & Users	8
Important	
Not for Use with Compressed Air or Gases	
Configuration Description	
Part Number Notations	
Additional Part Number Information	
Shipping Locations	



Part Number Size	Bag Oty	Case Oty
------------------	------------	-------------

Part Number	Size	Bag Qty	Case Oty



Female Adapter CTS HUB X FIPT (COLD WATER ONLY)

RCF-0500-S	1/2"	10	500
RCF-0750-S	3/4"	10	250
RCF-1000-S	1"	10	100





RCF-0500-S	1/2"	10	500
RCF-0750-S	3/4"	10	250
RCF-1000-S	1"	10	100

CTS SPIGOT X CTS HUB

10	500
10	100
10	100
10	100
10	100
10	100
10	100

Male Adapter
CTC LITE A WIDT ICULU INVALED UNITAL

CTS HUB X MIPT (COLD WATER ONLY)

CM-0500-S	1/2"	20	1000
CM-0705-S	3/4" x 1/2"	10	100
CM-0750-S	3/4"	10	250
CM-1000-S	1"	10	500
CM-1250-S	1 1/4"	10	100
CM-1500-S	1 1/2"	10	100
CM-2000-S	2"	10	100

CB 21 C

CB-21-S	3/4" x 1/2"	10	500
CB-31-S	1" x 1/2"	10	100
CB-32-S	1" x 3/4"	10	100
CB-41-S	1 1/4" x 1/2"	10	100
CB-42-S	1 1/4" x 3/4"	10	100
CB-43-S	1 1/4" x 1"	10	100
CB-51-S	1 1/2" x 1/2"	10	100
CB-52-S	1 1/2" x 3/4"	10	100
CB-53-S	1 1/2" x 1"	10	100
CB-54-S	1 1/2" x 1 1/4"	10	100
CB-61-S	2" x 1/2"	10	50
CB-62-S	2" x 3/4"	10	50

2" x 1"

2" x 1 1/4"

2" x 1 1/2"

CM-0705-S	3/4" x 1/2"	10	100
CM-0750-S	3/4"	10	250
CM-1000-S	1"	10	500
CM-1250-S	1 1/4"	10	100
CM-1500-S	1 1/2"	10	100
CM-2000-S	2"	10	100

Transition Bushing IPS SPIGOT X CTS HUB

CB-63-S

CB-64-S

CB-65-S




50

100

10

10



CX-0750-S	3/4"	10	100
CX-1000-S	1"	10	100
CX-1250-S	1 1/4"	10	100
CX-1500-S	1 1/2"	10	100
CX-2000-S	2"	10	100



CTS HUB			
CP-0500-S	1/2"	10	500
CP-0750-S	3/4"	10	250
CP-1000-S	1"	10	100
CP-1250-S	1 1/4"	10	100
CP-1500-S	1 1/2"	10	100
CP-2000-S	2"	10	100

Coupling





				CC-0500-S	1/2"	20	1000
			$\langle \langle \rangle \rangle$	CC-0750-S	3/4"	25	500
educer Couplin rs hub x cts hub	g	,		CC-1000-S	1"	10	100
				CC-1250-S	1 1/4"	10	100
CC-0705-S	3/4" x 1/2"	10	250	CC-1500-S	1 1/2"	10	100
				CC-2000-S	2"	10	100



CC-0705-S	3/4" x 1/2"	10	250



Drop Ear Ell

CTS HUB X CTS HUB

0.0027.0.002			
CD-0500-S	1/2"	25	250

Drop Ear Ell

CTS HUB X FIPT

CD-0500-T	1/2"	25	250





Part Number	Size	Bag Qty	Case Oty	Part Number	Size	Bag Qty	Case Qty
Street Elbow 4				Elbow 45° cts hub x cts hub			
CS-0500-S	1/2"	20	500	CW-0500-S	1/2"	20	500
CS-0750-S	3/4"	20	250	CW-0750-S	3/4"	25	250
CS-1000-S	3/4 1"	10	100	CW-1000-S	3/ 4 1"	20	100
00 1000 0	·	10	100	CW-1250-S	1 1/4"	10	100
				CW-1500-S	1 1/2"	10	100
				CW-2000-S	2"	10	100
Street Elbow 9				0 VV 2000 0	2	10	
CL-0500-S	1/2"	10	500	Elbow 90°			
CL-0750-S	3/4"	10	250	CTS HUB X CTS HUB			
CL-1000-S	1"	10	100	CE-0500-S	1/2"	20	1000
			-	CE-0705-S	3/4" x 1/2"	50	250
		f		CE-0750-S	3/4"	20	500
)	CE-1000-S	1"	10	100
) (CE-1250-S	1 1/4"	10	100
Reducer Tee				CE-1500-S	1 1/2"	10	100
CTS HUB X CTS HUE	B X CTS HUB			CE-2000-S	2"	10	100
CR-112-S	1/2" x 1/2" x 3/4"	25	100	02 2000 0	_		
CR-211-S	3/4" x 1/2" x 1/2"	25	250				
CR-212-S	3/4" x 1/2" x 3/4"	25	250				
						_	/ 1
CR-221-S	3/4" x 3/4" x 1/2"	25	250				\smile)
CR-221-S CR-223-S			250 250	Τρρ			
	3/4" x 3/4" x 1/2"	25		Tee CTS HUB X CTS HUB X	CTS HUB		
CR-223-S	3/4" x 3/4" x 1/2" 3/4" x 3/4" x 1"	25 25	250	CTS HUB X CTS HUB X		20	500
CR-223-S CR-311-S	3/4" x 3/4" x 1/2" 3/4" x 3/4" x 1" 1" x 1/2" x 1/2"	25 25 25	250 250	CTS HUB X CTS HUB X CT-0500-S	1/2"	20 25	500
CR-223-S CR-311-S CR-312-S	3/4" x 3/4" x 1/2" 3/4" x 3/4" x 1" 1" x 1/2" x 1/2" 1" x 1/2" x 3/4"	25 25 25 25	250 250 250	CTS HUB X CTS HUB X CT-0500-S CT-0750-S	1/2" 3/4"	25	250
CR-223-S CR-311-S CR-312-S CR-313-S	3/4" x 3/4" x 1/2" 3/4" x 3/4" x 1" 1" x 1/2" x 1/2" 1" x 1/2" x 3/4" 1" x 1/2" x 1"	25 25 25 25 25 25	250 250 250 250	CTS HUB X CTS HUB X CT-0500-S CT-0750-S CT-1000-S	1/2" 3/4" 1"	25 10	250 100
CR-223-S CR-311-S CR-312-S CR-313-S CR-321-S	3/4" x 3/4" x 1/2" 3/4" x 3/4" x 1" 1" x 1/2" x 1/2" 1" x 1/2" x 3/4" 1" x 1/2" x 1" 1" x 3/4" x 1/2"	25 25 25 25 25 25 25	250 250 250 250 250	CTS HUB X CTS HUB X CT-0500-S CT-0750-S CT-1000-S CT-1250-S	1/2" 3/4" 1" 1 1/4"	25 10 10	250 100 100
CR-223-S CR-311-S CR-312-S CR-313-S CR-321-S CR-322-S	3/4" x 3/4" x 1/2" 3/4" x 3/4" x 1" 1" x 1/2" x 1/2" 1" x 1/2" x 3/4" 1" x 1/2" x 1" 1" x 3/4" x 1/2" 1" x 3/4" x 3/4"	25 25 25 25 25 25 25 25 25	250 250 250 250 250 250 250	CTS HUB X CTS HUB X CT-0500-S CT-0750-S CT-1000-S CT-1250-S CT-1500-S	1/2" 3/4" 1" 1 1/4" 1 1/2"	25 10 10 5	250 100 100 100
CR-223-S CR-311-S CR-312-S CR-313-S CR-321-S CR-322-S CR-322-S	3/4" x 3/4" x 1/2" 3/4" x 3/4" x 1" 1" x 1/2" x 1/2" 1" x 1/2" x 3/4" 1" x 1/2" x 1" 1" x 3/4" x 1/2" 1" x 3/4" x 3/4" 1" x 3/4" x 1"	25 25 25 25 25 25 25 25 25 25	250 250 250 250 250 250 250	CTS HUB X CTS HUB X CT-0500-S CT-0750-S CT-1000-S CT-1250-S	1/2" 3/4" 1" 1 1/4"	25 10 10	250 100 100
CR-223-S CR-311-S CR-312-S CR-313-S CR-321-S CR-322-S CR-323-S CR-331-S	3/4" x 3/4" x 1/2" 3/4" x 3/4" x 1" 1" x 1/2" x 1/2" 1" x 1/2" x 3/4" 1" x 1/2" x 1" 1" x 3/4" x 1/2" 1" x 3/4" x 3/4" 1" x 3/4" x 1" 1" x 1/2"	25 25 25 25 25 25 25 25 25 25 25 25	250 250 250 250 250 250 250 250 250	CTS HUB X CTS HUB X CT-0500-S CT-0750-S CT-1000-S CT-1250-S CT-1500-S	1/2" 3/4" 1" 1 1/4" 1 1/2"	25 10 10 5	250 100 100 100
CR-223-S CR-311-S CR-312-S CR-313-S CR-321-S CR-322-S CR-323-S CR-331-S CR-332-S	3/4" x 3/4" x 1/2" 3/4" x 3/4" x 1" 1" x 1/2" x 1/2" 1" x 1/2" x 3/4" 1" x 1/2" x 1" 1" x 3/4" x 1" 1" x 3/4" x 3/4" 1" x 3/4" x 1" 1" x 1/2" x 1" 1" x 3/4" x 1" 1" x 1" x 1/2"	25 25 25 25 25 25 25 25 25 25 25 25	250 250 250 250 250 250 250 250 250	CTS HUB X CTS HUB X CT-0500-S CT-0750-S CT-1000-S CT-1250-S CT-1500-S	1/2" 3/4" 1" 1 1/4" 1 1/2"	25 10 10 5	250 100 100 100
CR-223-S CR-311-S CR-312-S CR-313-S CR-321-S CR-322-S CR-323-S CR-331-S CR-332-S CR-333-S	3/4" x 3/4" x 1/2" 3/4" x 3/4" x 1" 1" x 1/2" x 1/2" 1" x 1/2" x 3/4" 1" x 1/2" x 1" 1" x 3/4" x 1" 1" x 3/4" x 3/4" 1" x 3/4" x 1" 1" x 1/2" 1" x 3/4" x 1" 1" x 1" x 1/2" 1" x 1" x 1/2"	25 25 25 25 25 25 25 25 25 25 25 25 10	250 250 250 250 250 250 250 250 250 100	CTS HUB X CTS HUB X CT-0500-S CT-0750-S CT-1000-S CT-1250-S CT-1500-S	1/2" 3/4" 1" 1 1/4" 1 1/2" 2"	25 10 10 5	250 100 100 100
CR-223-S CR-311-S CR-312-S CR-313-S CR-321-S CR-322-S CR-323-S CR-331-S CR-332-S CR-433-S CR-441-S	3/4" x 3/4" x 1/2" 3/4" x 3/4" x 1" 1" x 1/2" x 1/2" 1" x 1/2" x 3/4" 1" x 1/2" x 1" 1" x 3/4" x 1/2" 1" x 3/4" x 1/2" 1" x 3/4" x 1" 1" x 1" x 1/2"	25 25 25 25 25 25 25 25 25 25 10 10	250 250 250 250 250 250 250 250 250 100 100	CTS HUB X CTS HUB X CT-0500-S CT-0750-S CT-1000-S CT-1250-S CT-1500-S CT-2000-S	1/2" 3/4" 1" 1 1/4" 1 1/2" 2"	25 10 10 5	250 100 100 100
CR-223-S CR-311-S CR-312-S CR-313-S CR-321-S CR-322-S CR-323-S CR-331-S CR-332-S CR-433-S CR-441-S CR-442-S	3/4" x 3/4" x 1/2" 3/4" x 3/4" x 1" 1" x 1/2" x 1/2" 1" x 1/2" x 3/4" 1" x 1/2" x 1" 1" x 3/4" x 1/2" 1" x 3/4" x 1/2" 1" x 3/4" x 1" 1" x 1/2" x 1" 1" x 1/2" x 1" 1" x 1/4" x 1/2" 1 1/4" x 1 1/4" x 1/2" 1 1/4" x 1 1/4" x 3/4"	25 25 25 25 25 25 25 25 25 25 10 10	250 250 250 250 250 250 250 250 250 100 100	CTS HUB X CTS HUB X CT-0500-S CT-0750-S CT-1000-S CT-1250-S CT-1500-S CT-2000-S	1/2" 3/4" 1" 1 1/4" 1 1/2" 2"	25 10 10 5	250 100 100 100
CR-223-S CR-311-S CR-312-S CR-313-S CR-321-S CR-322-S CR-323-S CR-331-S CR-332-S CR-433-S CR-441-S CR-442-S	3/4" x 3/4" x 1/2" 3/4" x 3/4" x 1" 1" x 1/2" x 1/2" 1" x 1/2" x 3/4" 1" x 1/2" x 1" 1" x 3/4" x 1/2" 1" x 3/4" x 1/2" 1" x 3/4" x 1" 1" x 1/2" x 1" 1" x 1/2" x 1" 1" x 1/4" x 1/2" 1 1/4" x 1 1/4" x 1/2" 1 1/4" x 1 1/4" x 3/4" 1 1/4" x 1 1/4" x 3/4"	25 25 25 25 25 25 25 25 25 25 10 10 10	250 250 250 250 250 250 250 250 250 100 100 100	CTS HUB X CTS HUB X CT-0500-S CT-0750-S CT-1000-S CT-1250-S CT-1500-S CT-2000-S CT-2000-S COmpression Co CTS COMP CCC-0500-C CCC-0750-C	1/2" 3/4" 1" 1 1/4" 1 1/2" 2" upling 1/2" 3/4"	25 10 10 5	250 100 100 100 100
CR-223-S CR-311-S CR-312-S CR-313-S CR-321-S CR-322-S CR-323-S CR-331-S CR-332-S CR-433-S CR-441-S CR-442-S CR-443-S	3/4" x 3/4" x 1/2" 3/4" x 3/4" x 1" 1" x 1/2" x 1/2" 1" x 1/2" x 3/4" 1" x 1/2" x 1" 1" x 3/4" x 1/2" 1" x 3/4" x 1/2" 1" x 3/4" x 1" 1" x 1/2" x 1" 1" x 1/2" x 1" 1" x 1/4" x 1" 1 1/4" x 1 1/4" x 1/2" 1 1/4" x 1 1/4" x 3/4" 1 1/4" x 1 1/4" x 1/2" 1 1/4" x 1 1/4" x 1/2" 1 1/4" x 1 1/4" x 1/1" 1 1/2" x 1" x 1"	25 25 25 25 25 25 25 25 25 25 10 10 10 10	250 250 250 250 250 250 250 250 250 100 100 100 100	CTS HUB X CTS HUB X CT-0500-S CT-0750-S CT-1000-S CT-1250-S CT-1500-S CT-2000-S CT-2000-S COmpression Co CTS COMP CCC-0500-C	1/2" 3/4" 1" 1 1/4" 1 1/2" 2"	25 10 10 5	250 100 100 100 100 48
CR-223-S CR-311-S CR-312-S CR-313-S CR-321-S CR-322-S CR-323-S CR-331-S CR-333-S CR-441-S CR-442-S CR-443-S CR-553-S CR-551-S	3/4" x 3/4" x 1/2" 3/4" x 3/4" x 1" 1" x 1/2" x 1/2" 1" x 1/2" x 3/4" 1" x 1/2" x 1" 1" x 3/4" x 1/2" 1" x 3/4" x 1/2" 1" x 3/4" x 1" 1" x 1/2" x 1" 1" x 1/2" 1" x 1/2" 1 1/4" x 1 1/4" x 1/2" 1 1/2" x 1 1/4" x 1" 1 1/2" x 1 1/2" x 1/2"	25 25 25 25 25 25 25 25 25 25 10 10 10 10 10	250 250 250 250 250 250 250 250 250 100 100 100 100	CTS HUB X CTS HUB X CT-0500-S CT-0750-S CT-1000-S CT-1250-S CT-1500-S CT-2000-S CT-2000-S COmpression Co CTS COMP CCC-0500-C CCC-0750-C	1/2" 3/4" 1" 1 1/4" 1 1/2" 2" upling 1/2" 3/4"	25 10 10 5	250 100 100 100 100 48 30
CR-223-S CR-311-S CR-312-S CR-313-S CR-321-S CR-322-S CR-323-S CR-331-S CR-332-S CR-443-S CR-443-S CR-443-S CR-553-S CR-551-S CR-552-S	3/4" x 3/4" x 1/2" 3/4" x 3/4" x 1" 1" x 1/2" x 1/2" 1" x 1/2" x 3/4" 1" x 1/2" x 1" 1" x 3/4" x 1" 1" x 3/4" x 1/2" 1" x 3/4" x 1" 1" x 3/4" x 1" 1" x 1/2" 1" x 1/2" 1" x 1/2" 1 1/4" x 1 1/4" x 1/2" 1 1/4" x 1 1/4" x 1/2" 1 1/4" x 1 1/4" x 1" 1 1/2" x 1 1/2" x 1/2" 1 1/2" x 1 1/2" x 3/4"	25 25 25 25 25 25 25 25 25 25 10 10 10 10 10	250 250 250 250 250 250 250 250 100 100 100 100 100 100	CTS HUB X CTS HUB X CT-0500-S CT-0750-S CT-1000-S CT-1250-S CT-1500-S CT-2000-S CT-2000-S COmpression Co CTS COMP CCC-0500-C CCC-0750-C	1/2" 3/4" 1" 1 1/4" 1 1/2" 2" upling 1/2" 3/4"	25 10 10 5	250 100 100 100 100 48 30
CR-223-S CR-311-S CR-312-S CR-313-S CR-321-S CR-322-S CR-323-S CR-331-S CR-332-S CR-443-S CR-443-S CR-443-S CR-443-S CR-553-S CR-555-S CR-555-S	3/4" x 3/4" x 1/2" 3/4" x 3/4" x 1" 1" x 1/2" x 1/2" 1" x 1/2" x 3/4" 1" x 1/2" x 1" 1" x 3/4" x 1" 1" x 3/4" x 1/2" 1" x 3/4" x 1" 1" x 3/4" x 1" 1" x 1/2" 1" x 1/2" 1" x 1/2" 1 1/4" x 1 1/2" 1 1/4" x 1 1/4" x 1/2" 1 1/4" x 1 1/4" x 1/2" 1 1/2" x 1 1/2" x 1/2" 1 1/2" x 1 1/2" x 3/4" 1 1/2" x 1 1/2" x 3/4"	25 25 25 25 25 25 25 25 25 26 10 10 10 10 10 10 10	250 250 250 250 250 250 250 250 100 100 100 100 100 100 100	CTS HUB X CTS HUB X CT-0500-S CT-0750-S CT-1000-S CT-1250-S CT-1500-S CT-2000-S CT-2000-S COmpression Co CTS COMP CCC-0500-C CCC-0750-C	1/2" 3/4" 1" 1 1/4" 1 1/2" 2" upling 1/2" 3/4"	25 10 10 5	250 100 100 100 100 48 30
CR-223-S CR-311-S CR-312-S CR-313-S CR-321-S CR-322-S CR-323-S CR-333-S CR-331-S CR-441-S CR-442-S CR-443-S CR-443-S CR-553-S CR-555-S CR-553-S CR-555-S CR-555-S	3/4" x 3/4" x 1/2" 3/4" x 3/4" x 1" 1" x 1/2" x 1/2" 1" x 1/2" x 1" 1" x 3/4" x 1/2" 1" x 3/4" x 1/2" 1" x 3/4" x 1/2" 1" x 3/4" x 1" 1" x 3/4" x 1" 1" x 1/2" x 1" 1" x 1/4" x 1/2" 1 1/4" x 1 1/4" x 1/2" 1 1/4" x 1 1/4" x 1/2" 1 1/2" x 1 1/2" x 1/2" 1 1/2" x 1 1/2" x 3/4" 1 1/2" x 1 1/2" x 1/2" 1 1/2" x 1 1/2" x 1/2" 1 1/2" x 1 1/2" x 1/2"	25 25 25 25 25 25 25 25 25 25 10 10 10 10 10 10 5 5	250 250 250 250 250 250 250 250 250 100 100 100 100 100 100 100 100	CTS HUB X CTS HUB X CT-0500-S CT-0750-S CT-1000-S CT-1250-S CT-1500-S CT-2000-S CT-2000-C CCC-0500-C CCC-1000-C	1/2" 3/4" 1" 1 1/4" 1 1/2" 2" upling 1/2" 3/4" 1"	25 10 10 5	250 100 100 100 100 48 30
CR-223-S CR-311-S CR-312-S CR-313-S CR-321-S CR-322-S CR-323-S CR-331-S CR-332-S CR-441-S CR-442-S CR-443-S CR-551-S CR-552-S CR-553-S CR-554-S CR-661-S	3/4" x 3/4" x 1/2" 3/4" x 3/4" x 1" 1" x 1/2" x 1/2" 1" x 1/2" x 3/4" 1" x 1/2" x 1" 1" x 3/4" x 1/2" 1" x 3/4" x 3/4" 1" x 3/4" x 1" 1" x 1/2" x 1" 1" x 1/2" x 1" 1" x 1/4" x 1/2" 1 1/4" x 1 1/4" x 1/2" 1 1/4" x 1 1/4" x 1 1/4" x 1/2" 1 1/2" x 1 1/2" x 1/4" 2" x 2" x 1/2"	25 25 25 25 25 25 25 25 25 25 10 10 10 10 10 10 10 5 5	250 250 250 250 250 250 250 250	CTS HUB X CTS HUB X CT-0500-S CT-0750-S CT-1000-S CT-1250-S CT-1500-S CT-2000-S CT-2000-S COmpression Co CTS COMP CCC-0500-C CCC-0750-C	1/2" 3/4" 1" 1 1/4" 1 1/2" 2" upling 1/2" 3/4" 1"	25 10 10 5	250 100 100 100 100 48 30
CR-223-S CR-311-S CR-312-S CR-313-S CR-321-S CR-322-S CR-323-S CR-331-S CR-332-S CR-441-S CR-442-S CR-443-S CR-553-S CR-551-S CR-553-S CR-554-S CR-661-S CR-662-S	3/4" x 3/4" x 1/2" 3/4" x 3/4" x 1" 1" x 1/2" x 1/2" 1" x 1/2" x 3/4" 1" x 1/2" x 1" 1" x 3/4" x 1/2" 1" x 3/4" x 1/2" 1" x 3/4" x 1" 1" x 3/4" x 1" 1" x 1/2" x 1" 1" x 1/2" x 1" 1" x 1" x 1/2" 1 1/4" x 1 1/4" x 1/2" 1 1/4" x 1 1/4" x 1/2" 1 1/2" x 1 1/2" x 1/4" 2" x 2" x 1/2" 2" x 2" x 3/4"	25 25 25 25 25 25 25 25 25 25 10 10 10 10 10 10 10 5 5	250 250 250 250 250 250 250 250	CTS HUB X CTS HUB X CT-0500-S CT-0750-S CT-1000-S CT-1250-S CT-1500-S CT-2000-S CT-2000-C CCC-0500-C CCC-0750-C CCC-1000-C	1/2" 3/4" 1" 1 1/4" 1 1/2" 2" upling 1/2" 3/4" 1"	25 10 10 5	250 100 100 100 100 48 30





Part Number Size	Bag Oty	Case Oty
------------------	------------	-------------

Part Number	Size	Bag Qty	Case Oty



Union

CTS HUB X CTS HUB

CU-0500-S	1/2"	12	60
CU-0750-S	3/4"	12	48
CU-1000-S	1"		36
CU-1250-S	1 1/4"		12
CU-1500-S	1 1/2"		12
CU-2000-S	2"		6

Stainless Steel Transition Adapter

FPT STAINLESS STEEL X CTS HUB

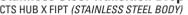
	(0101101		•
TFS-0500	1/2"	25	150
TFS-0750	3/4"	25	100
TFS-1000	1"	25	50
TFS-1250	1 1/4"		8
TFS-1500	1 1/2"		8
TFS-2000	2"		6
* SS			

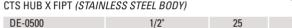




TMS-0500	1/2"	25	150
TMS-0750	3/4"	25	100
TMS-1000	1"	25	50
TMS-1250	1 1/4"		16
TMS-1500	1 1/2"		16
TMS-2000	2"		8
* SS			

Stainless Steel Transition Drop Ear 90° Ell CTS HUB X FIPT (STAINLESS STEEL BODY)







33		

Stainless Steel Transition Drop Ear 90° Ell

CTS HUB X FIPT STAINL	ESS STEEL <i>(CPVC ELBC</i>		
DE-0500-S	1/2"	25	100

Lead-Free Transition Union



COMM LEAD THEE BINK	00 / 01 100 1 01 10		
TUC-0500-GD	1/2"	25	150
TUC-0750-GD	3/4"	25	75



CTS SPIGOT X COMP W	ITH GASKET

TCA-0500	1/2"		200	
TCA-0750	3/4"		200	

Lead-Free Transition Union

MIPT LEAD-FREE BRASS X SPIGOT CPVC

TUM-0500-GD	1/2"	25	150
TUM-0750-GD	3/4"	25	75

Lead-Free Transition Union

FIPT LEAD-FREE BRASS X SPIGOT CPVC

TUF-0500-GD	1/2"	25	150
TUF-0750-GD	3/4"	25	75







Part Number Size Bag	Case
Oty	Oty

Part Number	Size	Bag Qty	Case Oty
-------------	------	------------	-------------

Residential Ball Valve



010110127101101101	nou manaro,	`	
CBV-0500-S	1/2"		72
CBV-0750-S	3/4"		36
CBV-1000-S	1"		24
CBV-1250-S	1 1/4"		8
CBV-1500-S	1 1/2"		6
CBV-2000-S	2"		4

Transition Adapter (Uponor Style)Stainless Steel PEX X CTS SPIGOT

ASTM F 1960 Standard PEX

		`	
TWC-0305	3/8" x 1/2"	25	150
TWC-0500	1/2" x 1/2"	25	150
TWC-0750	3/4" x 3/4"	25	100

Commercial Lo-Torque Ball Valve CTS HUB X CTS HUB - (Red Handle)

CLT-0500-S	1/2"	48
CLT-0750-S	3/4"	24
CLT-1000-S	1"	18
CLT-1250-S	1 1/4"	8
CLT-1500-S	1 1/2"	6
CLT-2000-S	2"	4

CPVC Stub Out

CTS HUB X CLOSED END

OTO HOD A OLOGED LINE		•
SOP-0500-CE	1/2" x 3" x 8"	50



PEX Transition Adapter Stainless Steel PEX X CTS SPIGOT ASTM F 1807 Standard PEX

TPC-0305	3/8" x 1/2"	25	150
TPC-0500	1/2" x 1/2"	25	150
TPC-0710	3/4" x 1"	25	100
TPC-0750	3/4" x 3/4"	25	100
TPC-1000	1" x 1"	25	50
TPC-1012	1" x 1 1/2"	25	50
TPC-1210	1 1/4" x 1"	25	50
TPC-1250	1 1/4" x 1 1/4"	25	50

CPVC Transition Stub Out

PEX X CLOSED END

SOP-0500-PA	1/2" x 3" x 8"	







Part Number Size	Bag Qty	Case Oty
------------------	------------	-------------

Part Number	Size	Bag Oty	Case Oty
-------------	------	------------	-------------

Cosley Quarter Turn Angle Valve

CTS HUB X Comp Thread - (Clear Handle)

CIS HOD A COMP Threat	a - (Cieai Hailule)	
CAV-0500-14C	1/2" x 1/4"	36
CAV-0500-38C	1/2" x 3/8"	36
CAV-0500-12C	1/2" x 1/2"	36

Cosley Quarter Turn Angle Valve CTS HUB X MPT - (Clear Handle)

0.0027	ou,	
CAV-0500-12T	1/2" x 1/2"	36

Cosley Quarter Turn Straight Valve

CTS HUB X Comp Thread - (Clear Handle)

0.0pp	aa jordar mamaro,	-
CSV-0500-38C	1/2" x 3/8"	36
CSV-0500-12C	1/2" x 1/2"	36

Cosley Quarter Turn Straight Valve

CTS HUB X MPT - (Clear Handle)

CSV-0500-12T	1/2" x 1/2"	36

Cosley Quarter Turn Straight Supply Valve

FPT X MPT (White Body w/Clear Handle)

ASWV-0500-12F	1/2" x 1/2"		36
---------------	-------------	--	----

Cosley Quarter Turn Angle Supply Valve FPT X MPT (White Body w/Clear Handle)

FFI A WIFI (WIIILE DUU)	/ W/Clear Harrure)	
AAWV-0500-12F	1/2" x 1/2"	36



Cosley Quarter TurnWashing Machine Valve

CTS Spigot X MHT - (Red Handle)

CWV-0500-RSHL	1/2" x 3/4"	



Cosley Quarter Turn Washing Machine Valve

CTS Spigot X MHT - (Blue Handle)

CWV-0500-BSHL	1/2" x 3/4" MHT	36



Cosley Quarter Turn Washing Machine Valve

CTS Spigot X MHT - (Clear Handle)

CWV-0500-CSHL 1/2" x 3/4"





CTS Spigot			
CHA-0500	1/2" CTS		50










Part Number	Size	Bag Qty	Case Oty
Stop Valve CTS HUB X CTS HUB (R	ed Handle)		
SCC-0500-S	1/2"		36
SCC-0750-S	3/4"		36


Part Number	Size	Bag Oty	Case Oty
Stop Valve CTS HUB X CTS HUB (C	lear Handle)		
SCC-0500-COH	1/2"		36
SCC-0750-COH	3/4"		36

Stop and Waste V		
SWC-0500-S	1/2"	36
SWC-0750-S	3/4"	36












ASSORTED		
PSK-0500-BG	1/2"	10 LS, 10 OS, 2

CTS Pipe Support Kit

PSK-0500-BG	1/2"	10 LS, 10 OS, 20 MP	8
PSK-0750-BG	3/4"	10 LS, 10 OS, 20 MP	8







CATALOG NAVIGATION

KBI's CPVC Pressure Fittings catalog has been arranged for easy use in selection of desired products according to part number, size, packaging and pricing information. Additional information on individual product dimensions can be found in KBI's publication......

ORGANIZATION

Products in this catalog are listed by columns, by type and configuration. Similar configuration types are grouped together such as Tees, then Elbows, etc.

COLUMN HEADER INFORMATION

Each product column header label identifies the following product particulars:

Size Nominal diameter of pipe with which the fitting is to be used. NOTE: Fittings may be same size (only one size designation) or

reducing (multiple sizes designated).

Bag Quantity The quantity of parts packaged in an individual bag.

Box Quantity The total quantity of parts contained in individual boxes.

PRODUCT CONFIGURATION

Each product group or configuration is headed by the product's name and abbreviated configuration description of the fitting outlet configuration. Configuration descriptions are defined on the following page. Line drawing illustrations are general representations of the fittings in the group, but may not be an exact depiction of all configurations listed. Line drawings are correlated to the configuration description. The drawing is read left to right for Elbow and Adapter configurations. Tees have an additional outlet branch and are read left to right (run) then top (branch). Drawings for Wyes and Crosses are read top to bottom then left to right and bushings drawings are read as outside x inside configuration. The configuration description also correlates to the size designation. As with nominal size designations, only the description is given when all outlets are the same. Reducing sizes list run configuration x branch configuration.

KBI's QUALITY POLICY

King Bros. Industries (KBI) is committed to providing quality products to satisfy the needs and expectations of our customers. KBI is committed to continual improvement of our products and processes. KBI documents, maintains, and continually improves its quality objectives. KBI's quality management system is implemented through the use of its Quality Manual, Quality System and related process procedures and instructions.

The quality management system is an integral part of KBI's management and production processes. It is not a separate element or function; each and every aspect of the day-to-day operations of the company critical to quality shall be conducted in accordance with the Quality Manual. Every employee is expected to understand the purpose of the quality management system and work towards our quality commitment to products that meet specification and customer satisfaction.

LIMITED LIFETIME WARRANTY

KBI warrants to the original owner of the property in which its products are installed all of its products to be free from defects in workmanship or materials for as long as the original owner owns the property.

If any such product is found to be defective during the warranty period, the product will be repaired or replaced free of charge by KBI. Should this occur, KBI should be contacted immediately either by telephone or in writing for return authorization and/or instructions as to the next step in procedure. Please note that all products reported to be defective must be made available to KBI for inspection and analysis to determine the cause.

This Lifetime Limited Warranty shall be in force for as long as products are used for the intended purposes for which they were manufactured and in conformance with industry established installation, operation and scheduled maintenance specifications. The Lifetime Limited Warranty does not cover damage caused by workmanship of the installer, freezing water conditions, any application involving compressed air or gas, other specialized applications, vandalism, sabotage, floods, earthquakes, fires, or any other event beyond the control of KBI.

The sole remedy under this Lifetime Limited Warranty shall be the repair or replacement of any defective fittings as described above. In no event shall KBI be liable for incidental or consequential damages or for labor costs or other expenses required to replace defective products or to repair any damage resulting from their use.

THIS WARRANTY IS IN LIEU OF, AND KBI DISCLAIMS, ALL OTHER WARRANTIES EXPRESS OR IMPLIED INCLUDING ANY IMPLIED WARRANTY OF MERCHANT-ABILITY OR FITNESS FOR A PARTICULAR USE.

KBI is always concerned about both our products and our relationship with our customers and/or contractors. We welcome opportunities to work together in the investigation of all possible product failures and/or discrepancies.





KBI's ORDER and FREIGHT POLICY

KBI has absorbed significant fuel surcharges passed on by our own freight providers over the last year. We are now forced to act by raising our prepaid freight limits accordingly. The raising of our prepaid freight allowance will enable us to prevent passing on fuel surcharges to our own customers. It should be noted that KBI has not increased prepaid freight levels nationally in over fifteen years.

FOB \$1,000. for all US orders for all product categories.

FOB \$2,000, for all International orders for all product categories.

Minimum order \$100.00 net invoice.

STANDARDS & SPECIFICATIONS

Standards provide greater assurance of product performance and consistency, and are available to assist design engineers in system specification. The most frequently referenced industry standards for plastic piping systems are ASTM Standard Specifications and Practices. Along with ASTM Standards, additional product specifications and certifications form the basis of product conformance to which KBI's products are manufactured.

ASTM F 1960 Standard for PEX cold expansion Insert Fittings W/PEX expansion Ring.

ASTM F 1974 Standard for PEX-AL-PEX Insert Fittings.

ASTM F 1807 Standard for PEX Insert Fittings using Copper CrimpRing.

ASTM D 2846 CPVC Plastic Pipe Fittings, CTS.

ASTM D 2466 Poly (Vinyl Chloride) (PVC) Plastic Pipe Fittings, Schedule 40.

ASTM D 1784 Rigid Poly (Vinyl Chloride) (PVC) Compounds and Chlorinated Poly (Vinyl Chloride) (CPVC) Compounds.

ASTM D 2609 Plastic Insert Fittings for Polyethylene (PE) Plastic Pipe.

(NSF) National Sanitation Foundation (NSF) Standard 61 and/or 14 Plastic Fittings for Potable Water.

Material KBI's Schedule 40 Fittings are produced from PVC Type I, Cell Classification 12454. Fabrication Fittings KBI's Fabricated Fittings conform to KBI's Special Engineering Specifications.

RECOMMENDATIONS FOR INSTALLERS & USERS

Plastic piping systems should be ENGINEERED, INSTALLED, and OPERATED in accordance with ESTABLISHED DESIGN AND ENGINEERING STANDARDS AND PROCEDURES for plastic piping system. PRIOR TO ASSEMBLY, all piping system components should be inspected for damage or irregularities. Mating components should be checked to assure that tolerances and engagements are compatible. Do not use any components that appear irregular or do not fit properly. Contact the appropriate manufacturer of the component product in question to determine usability. Consult all applicable codes and regulations for compliance prior to installation.

SOLVENT WELD CONNECTIONS - Use a quality grade of primer and solvent cement formulated for the type of connection, with the CORRECT SIZE APPLICATOR. Read and follow all of the solvent cement MANUFACTURER'S APPLICATION AND CURE TIME INSTRUCTIONS THOROUGHLY.

BEFORE APPLYING PRIMER AND CEMENT, appropriate safety precautions should be taken. Primer and Cement should be stored in the shade between 40°F and 110°F. Eliminate all ignition sources. Avoid breathing of vapors. Use only with adequate ventilation; explosion-proof general mechanical ventilation or local exhaust is recommended to maintain vapor concentrations below recommended exposure limits. In confined or partially enclosed areas, a NIOSH-approved organic respirator with full face-piece is recommended. Containers should be kept tightly closed when not in use, and covered as much as possible when in use. Avoid frequent contact with skin; wearing PVA coated protective gloves and impervious apron are recommended. Avoid any contact with eyes; splash-proof chemical goggles are recommended.

THREADED CONNECTIONS - Use a quality grade thread sealant. WARNING: SOME PIPE JOINT COMPOUNDS OR TEFLON PASTES MAY CONTAIN SUBSTANCES THAT COULD CAUSE STRESS CRACKING TO PLASTIC. Please follow the sealant manufacturer's application/installation instructions. Choice of sealant is at the discretion of the installer. One to two turns beyond FINGER TIGHT is generally all that is required to make a sound plastic threaded connection. Unnecessary OVER TIGHTENING will cause DAMAGE TO BOTH PIPE AND FITTING.

IMPORTANT

WATER HAMMER - KBI recommends that all PVC and CPVC plastic piping systems be designed and constructed to AVOID EXCESS WATER HAMMER. Water hammer can cause damage and failure to pipe, valves and fittings within the piping system.

PLEASE NOTE - When temperatures rise above 73°F, the tensile strength of thermoplastics decreases, thereby de-rating the pipe or fitting Maximum Internal Pressure. When the temperature falls below 73°F, the tensile strength of thermoplastics increases, however, the impact strength decreases. Maximum operating temperature for PVC piping systems should not exceed 140°F. Maximum operating temperature for CPVC piping systems should not exceed 200°F.

CAUTION - KBI DOES NOT RECOMMEND the use of thermoplastics piping products for systems to transport or store compressed air or gasses, or the testing of thermoplastic piping systems with compressed air or gasses above or below ground locations. The use of KBI products in compressed air or gas systems automatically voids KBI's warranty for such products, and their use against our recommendation is entirely the responsibility and liability of the installer. KBI will not accept responsibility for damage or impairment of products, or other consequential or incidental damages caused by misapplication, incorrect assembly, and/or exposure to harmful substances or conditions.





NOT FOR USE WITH COMPRESSED AIR OR GASES

WARNING: DO NOT USE COMPRESSED AIR OR GAS TO TEST ANY PVC OR CPVC THERMOPLASTIC PIPING PRODUCT OR SYSTEM, AND DO NOT USE DEVICES PROPELLED BY COMPRESSED AIR OR GAS TO CLEAR SYSTEMS. THESE PRACTICES MAY RESULT IN EXPLOSIVE FRAGMENTATION OF SYSTEM PIPING AND COMPONENTS CAUSING SERIOUS OR FATAL BODILY INJURY.

Fabricated fittings are shown in shaded areas in this publication for easy identification.

Not all of the fabricated or Molded Fittings listed in this price schedule are carried in KBI's Distribution Center inventories. When ordering Fittings, please check with your servicing Distribution Center for availability. ALL ORDERS FOR NON-STOCKED Fittings are NON-CANCELABLE and NON-RETURNABLE. Additional fabricated fittings are available upon request. All fabricated fittings are sold in bulk quantities.

CONFIGURATION DESCRIPTIONS

Definitions of abbreviated configuration descriptions follow.

MPT Male Pipe Thread
FPT Female Pipe Thread
IPS Iron Pipe Size
MHT Male Hose Thread

NPT Nominal Pipe Thread (Male)
S Solvent Weld Socket (CTS)

SPIGOT Spigot End (CTS)

PART NUMBER NOTATIONS

Listed part numbers may be accompanied by superscript, asterisks, or special symbols indicating information about the fitting. A list of such notations follow.

- + KBI's Specifications.
- n Not NSF Listed.
- B Sized with Bushing.

ADDITIONAL PART NUMBER INFORMATION

Letters contained in part numbers denote special information as indicated below.

- S CTS HUB
- E EPDM 0-ring
- V Viton O-ring
- OE Open End
- CE Closed End
- BE Bullet End
- BH Blue Handle
- RH Red Handle
- CH Clear Handle
- LF Lead-Free in accordance with all State Regulations
- SS Stainless Steel contains No Lead

Shipping Locations





King Bros. Industries The Choice of Professionals 29101 The Old Road Valencia, CA 91355 Tel: 1-800-325-9468 1-661-257-3262

Fax: 1-661-257-4320

