# SEVA<sup>™</sup> SINGLE CONTROL LAVATORY FAUCET

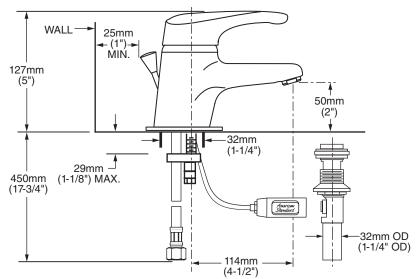


1480.101 Shown

## **MODEL NUMBER:**

- ☐ 1480.101 Seva Single Control Centerset

  Metal Speed Connect® Pop-up drain. Escutcheon plate.
- ☐ 1480.100 Seva Single Control Centerset
  Less pop-up drain. Less pop-up hole. Escutcheon plate.



### **GENERAL DESCRIPTION:**

Cast brass body and brass escutcheon with all metal handle. Washerless 47mm ceramic disc valve cartridge with integral hot limit safety stop. Braided flexible supply hoses with 3/8" compression connectors. 20 inch (500mm) long flexible stainless steel drain cable is pre-assembled to faucet body. Metal Speed Connect® drain body with 1-1/4 inch (32mm) tail piece. 1.5 gpm/5.7L/min. maximum flow rate.

## **PRODUCT FEATURES:**

**Brass Construction:** Durable. Easy to clean. Ideal for prolonged contact with water.

**Ceramic Disc Valve Cartridge:** Assures a lifetime of drip-free performance.

Adjustable Hot Limit Safety Stop: Limits the amount of hot water allowed to mix with cold. Reduces the risk of accidental scalding.

**Lead Free:** Faucet contains  $\leq$  0.25% total lead content by weighted average.

#### **Exclusive Speed Connect® Metal Drain:**

- Fewer parts. Installs in less time.
- No adjustments required seals the first time, every time.
- Flexible stainless steel cable installs effortlessly in tight spaces.

**Choice of Finishes:** Choice of Polished Chrome or Satin Nickel (PVD).

### SUGGESTED SPECIFICATION:

Single control lavatory fitting shall feature a cast brass body and escutcheon with all metal handle. Shall also feature washerless ceramic disc valve cartridge with integral hot limit safety stop. Shall also feature a metal drain body with stainless steel cable actuation. Fitting shall be American Standard Model # 1480.\_\_\_\_.\_\_.

© 2013 AS America, Inc. Revised 6/13

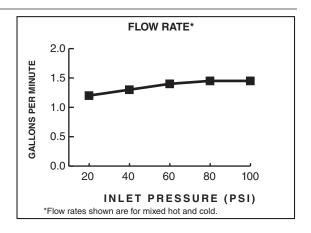


# SEVA<sup>™</sup> SINGLE CONTROL LAVATORY FAUCET

# **CODES AND STANDARDS**

These products meet or exceed the following codes and standards:

ANSI A117.1 ASME A112.18.1 NSF 61/Section 9 and Annex G

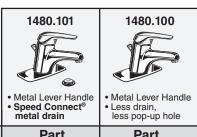


	Description	Finish Options	
Product		Polished Chrome	PVD Satin Nickel
Number		002	295
1480.101	Seva Single Control Centerset. Metal Speed Connect® Pop-up drain.		
1480.100	Seva Single Control Centerset. Less pop-up drain. Less pop-up hole.		N/A

## N/A = NOT AVAILABLE



Meets the American Disabilities Act Guidelines and **ANSI A117.1** Requirements for the physically challenged.



	Available Modifications***	Part Suffix**	Part Suffix**	
Flow Control Options	Vandal-Resistant 1.5gpm/5.7L/min. PCA* Aerator	V15	V15	
	Vandal-Resistant 1.0gpm/3.8L/min. PCA* Aerator	V10	V10	
	1.0gpm/3.8L/min. PCA* Aerator	F10	F10	
	Non-Aerated Vandal-Resistant 0.5gpm/1.9L/min. Spray	V05	See 1480.150	
	0.5gpm/1.9L/min PCA Spray	F05	F05	

<sup>\*</sup>PCA — Pressure Compensating

© 2013 AS America, Inc.

Revised 6/13

<sup>\*\*</sup>To modify a product, add suffix after the 4th digit (ex. 4480<u>V10</u>101.002)

<sup>\*\*\*</sup>Modified product models are **NOT** WaterSense certified.