C O M P A N Y Brecksville, Ohio 44141

Phone: (216) 883-0220 Fax: (440) 526-5745

www.CentralBrass.com

Model Nos.

0997 80997

TWO-VALVE

BATH/SHOWER FITTING

8" Centers, I.P. Unions, Compression Stems, Replaceable Seats

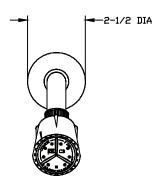
0997 Series Bath & Shower Valve with Shower Head, Arm & Flange

8" Centers, Direct Sweat, Ceramic Stem Assemblies

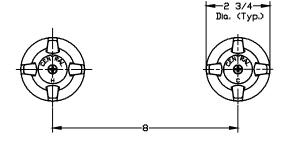
80897 Series Bath & Shower Valve with 1/2 IPS Spout, Shower Head, Arm & Flange

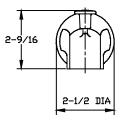


ASME A112.18.1M Shower Flow Rate 2.5 gpm @ 80 psi



The two-valve bath and shower fitting is made with a cast brass body with replaceable seats (for compression stems only) designed for I.P. union connections. The stem units are all brass, with a reinforced rubber packing and rubber seat washer (for compression stems) or ceramic sealing discs (for ceramic units). The stem units can be easily replaced from the front of the fitting without removing the valve body. The fitting is supplied with an internal transfer valve that prevents shower flow when the spout is open for tub flow. The handles, 1/2-inch IPS spout and escutcheons are zinc die cast with a chrome plated finish. The shower arm is brass with a chrome plated finish, the escutcheon is stainless steel and the shower head is chrome plated plastic.





Direct sweat union sleeves (C suffix)

C O M P A N Y Brecksville, Ohio 44141

Phone: (216) 883-0220 Fax: (440) 526-5745

www.CentralBrass.com

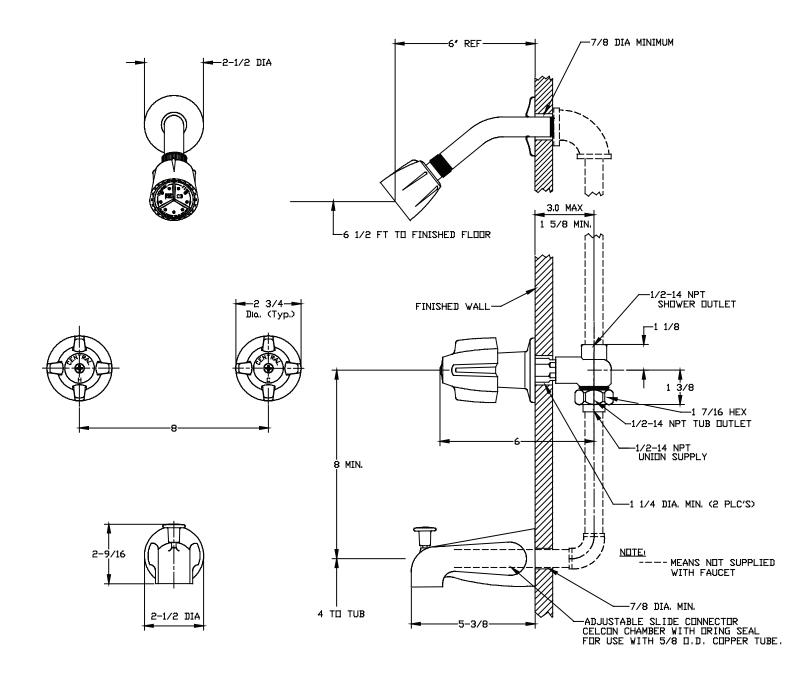
Model Nos.

0997 80997

TWO-VALVE

BATH/SHOWER FITTING

Installation Drawing



 $\mathsf{C} \ \mathsf{O} \ \mathsf{M} \ \mathsf{P} \ \mathsf{A} \ \mathsf{N} \ \mathsf{Y}$

Brecksville, Ohio 44141 Phone: (216) 883-0220 Fax: (440) 526-5745

www.CentralBrass.com

Model Nos.

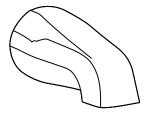
0997 80997

TWO-VALVE

BATH/SHOWER FITTING

Spout variations available

Z - Suffix Zamak Spout



3154-Z

Accessories available

Brass Stem Extension



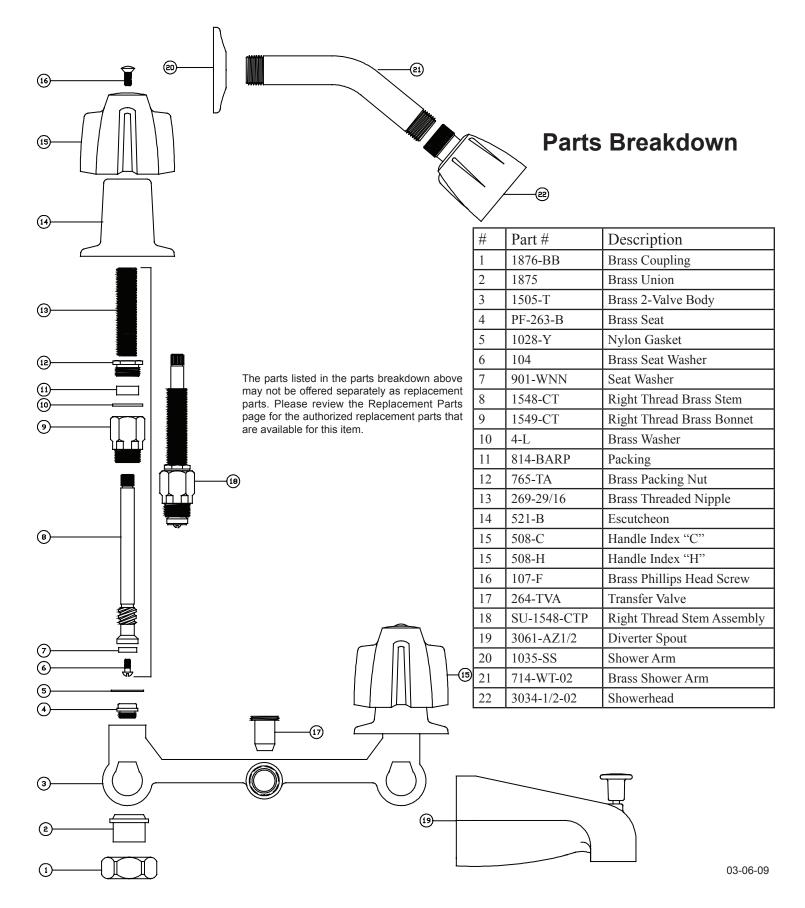
G-1548-ET (Available Separately) Used for thicker wall dimensions

COMPANY

Brecksville, Ohio 44141 Phone: (216) 883-0220 Fax: (440) 526-5745

www.CentralBrass.com

Model Nos. 0997 80997 TWO-VALVE BATH/SHOWER FITTING



 $\mathsf{C} \ \mathsf{O} \ \mathsf{M} \ \mathsf{P} \ \mathsf{A} \ \mathsf{N} \ \mathsf{Y}$

Brecksville, Ohio 44141 Phone: (216) 883-0220 Fax: (440) 526-5745

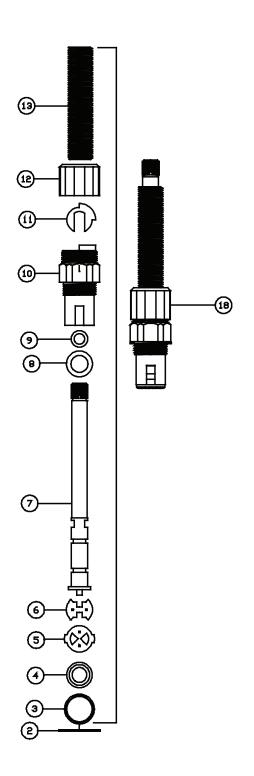
www.CentralBrass.com

Model Nos.

0997 80997

TWO-VALVE

BATH/SHOWER FITTING



<u>80997</u>

Ceramic Stem Parts replaces compression stem SU-1548-CTP

Parts Breakdown

#	Part #	Description
2	1028-Y	Nylon Gasket
3	184-A	Celcon Retainer
4	183-A	Rubber Seal
5	182	Ceramic Disc - Lower
6	181	Ceramic Disc - Upper
7	351-S	Brass Stem
8	180	Celcon Washer
9	1038-E14	O-Ring
10	351-B	Brass Bonnet
11	351-W	Brass Stop Washer
12	351-C	Brass Cap
13	269-29/16	Brass Threaded Nipple
18	SU-351-L	Left Thread Ceramic Disc Cartridge

The parts listed in the parts breakdown above may not be offered separately as replacement parts. Please review the Replacement Parts page for the authorized replacement parts that are available for this item.