COMPANY

Brecksville, Ohio 44141
Phone: (216) 883-0220 Fax: (440) 526-5745
www.CentralBrass.com

0951 0961 0971 80971 THREE-VALVE BATH/SHOWER FITTING

11" Centers, I.P. Unions, Compression Stems, Replaceable Seats



0951 Series Bath Valve only

0961 Series Bath Valve with Spout

0971 Series Bath Valve with Spout & Shower

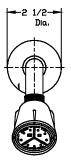
11" Centers, I.P. Unions, Ceramic Stems and Spout & Shower

80971 Series Bath Valve with Spout & Shower

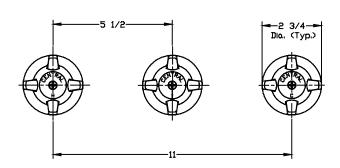


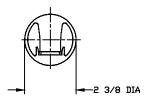
ASME A112.18.1M Shower Flow Rate 2.5 gpm @ 80 psi



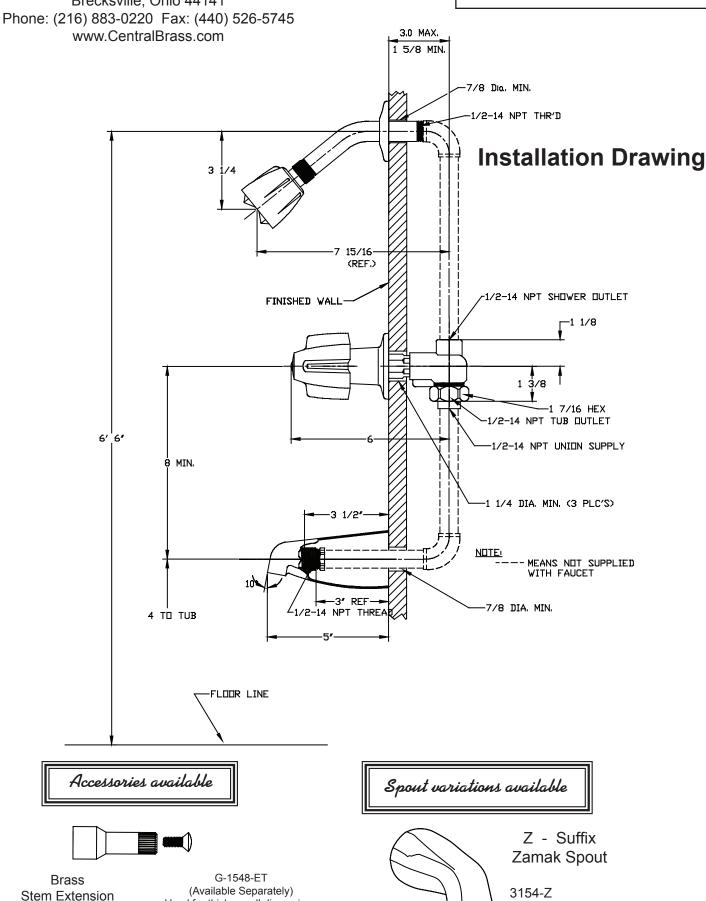


The three-valve bath and shower fitting is made with a cast brass body with replaceable seats (for compression stems only) designed for I.P. union connections. The stem units are all brass, with a reinforced rubber packing and rubber seat washer (for compression stems) or ceramic sealing discs (for ceramic units). The stem units can be easily replaced from the front of the fitting without removing the valve body. The handles and escutcheons are zinc die cast with a chrome plated finish. The shower arm is brass with a chrome plated finish, the escutcheon is stainless steel and the shower head is chrome plated plastic. The 1/2-inch spout is brass or Zamak (Z suffix) with a chrome plated finish. Direct sweat union sleeves (C suffix) are available.





<u>0951</u> <u>0961</u> <u>0971</u> <u>80971</u> **THREE-VALVE** COMPANY **BATH/SHOWER FITTING** Brecksville, Ohio 44141



Used for thicker wall dimensions

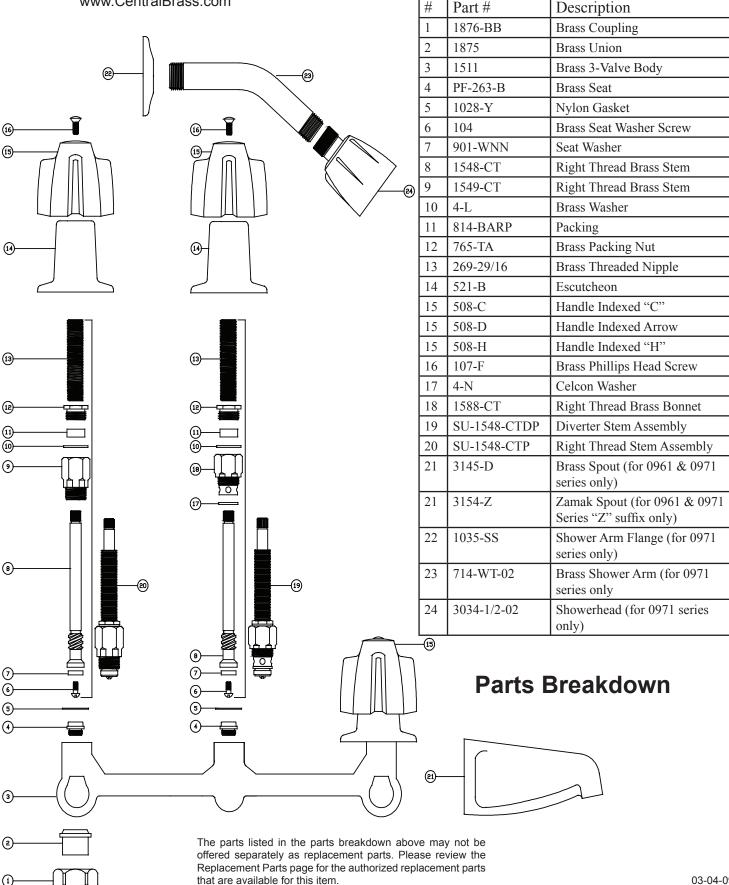
COMPANY

Brecksville, Ohio 44141

Phone: (216) 883-0220 Fax: (440) 526-5745

www.CentralBrass.com

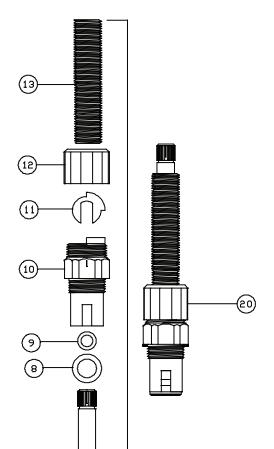
THREE-VALVE BATH/SHOWER FITTING



COMPANY

Brecksville, Ohio 44141
Phone: (216) 883-0220 Fax: (440) 526-5745
www.CentralBrass.com

0951 0961 0971 80971
THREE-VALVE
BATH/SHOWER FITTING



80971

Ceramic Stem Parts replaces compression stem SU-1548-CTP

Parts Breakdown

#	Part #	Description
2	1028-Y	Nylon Gasket
3	184-A	Celcon Retainer
4	183-A	Rubber Seal
5	182	Ceramic Disc - Lower
6	181	Ceramic Disc - Upper
7	351-S	Brass Stem
8	180	Celcon Washer
9	1038-E14	O-Ring
10	351-B	Brass Bonnet
11	351-W	Brass Stop Washer
12	351-C	Brass Cap
13	269-29/16	Brass Threaded Nipple
20	SU-351-L	Left Thread Ceramic Disc Cartridge

The parts listed in the parts breakdown above may not be offered separately as replacement parts. Please review the Replacement Parts page for the authorized replacement parts that are available for this item.