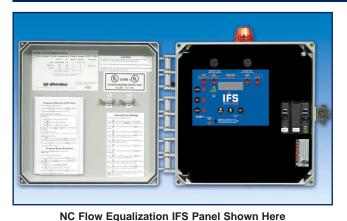
# Installer Friendly Series® - NC Flow Equalization Panel



IFS control panels features a **simple-to-use touch pad** on the inner door for programming and monitoring **pump and float operation**. <u>Can be easily converted in the field to timed dose models</u>. UL/cUL Listed.

Inner door/touch pad features: pump run indicator(s), float status indicators, separate control and alarm fuses, HOA switch(es) and optional TD: timer override & redundant off floats



- LED display window features: ETM(s) and CC(s), alarm counter, lead/lag selector toggles pump operations (duplex models), TD Mode: program pump ON/OFF times and timer override counter
- North Carolina State Approved Flow Equalization IFS model: also features NEMA 4X enclosure, test/normal/silence switch, 120 VAC control/alarm breaker, and locking latch.

| Part Number | Model Number              | Description  |
|-------------|---------------------------|--|
| N/A         | IFS11W114H8AC10E15A17J18A | North Carolina Flow Equalization IFS Simplex Control Panel   |
| N/A         | IFS31W114H8AC10E15A17J18A | North Carolina Flow Equalization IFS Duplex Control Panel    |
| 1022726     | IFS21W114H8AC17G          | IFS simplex demand with display board (demand or timed dose) |
| 1022727     | IFS41W114H8AC17G          | IFS duplex demand with display board (demand or timed dose)  |

## **Single Phase Simplex Panel - Float Switch Control**



This panel provides a reliable means of controlling one single phase pump in water and sewage installations. A pump switch turns the pump on and off. If an alarm condition occurs, an additional alarm switch activates the audio/visual alarm system. **Approved for Mecklenburg, Union, Person and Carterret\* counties.** 

#### **Features:**

NEMA 4X weatherproof enclosure

Multiple voltage (120/208/240V) pump circuit

Internal pump run light

HOA switch

Terminal block



| Part Number | Model Number | Description   |
|-------------|--------------|---|
| 1008875     | 1151W200H17A | Single Phase Simplex Control Panel                                  |
| *1002241    | 1151W300H17J | Single Phase Simplex Control Panel for Carterret County (120V pump) |

## Tank Alert® 4X Alarm



The Tank Alert® 4X indoor/outdoor alarm **visually and audibly** warns of threatening liquid level conditions. The alarm system (when installed on a separate circuit) operates even if pump circuit fails. **UL Listed.** 

- NEMA 4X rated enclosureAutomatic alarm reset
- Alarm/test/normal/silence switch
- Optional auxiliary alarm contacts for
- easy attachment of remote devices

| Part Number | Description                                      |  |
|-------------|--|--|
| 1008024     | 4X-01HSGM (120 VAC w/15' SJE SignalMaster® High) |  |

# Tank Alert® AB Alarm



The Tank Alert® AB indoor alarm visually and audibly warns of threatening liquid level conditions. The horn can be turned off, but the alarm light stays on until condition is cleared; then alarm automatically resets. UL Listed; CSA Certified.

- NEMA 1 enclosureAutomatic alarm reset
- Battery backup
- Low battery chirpHorn silence switch; alarm test switch
- Tioni silence switch, alami test switch

| Part Number | Description                                     |
|-------------|---|
| 1011421     | TAAB-01H (120 VAC w/15' SJE SignalMaster® High) |





# SJERROLLUS

22650 County Highway 6 PO Box 1708 Detroit Lakes, MN 56502 USA 1-888-DIAL-SJE (1-888-342-5753) Phone: 218-847-1317 Fax: 218-847-4617 www.sjerhombus.com

## **NEW!** EZ Series<sup>®</sup> Control Panels



EZ Series® control panels **combine circuit board technology and easy operation** for single phase **simplex**, **duplex and plugger** applications. Each panel features a NEMA 4X enclosure with lockable latch, red LED alarm beacon, audible alarm and more. An **optional mounting post** featuring a **removable access door** for easy wiring is available. For a complete list of models and options available, visit **www.sjerhombus.com**.

Simplex/Duplex Demand models feature a **DIGITAL DISPLAY** which includes: float status, elapsed time pump run, cycle counter, alarm counts, float error count, aux.alarm counter



| Part Number | Model Number                | Description  |
|-------------|-----------------------------|--|
| N/A         | EZS21W114H3A6A8AC10E15A17G  | EZ Series® Simplex control panel without mounting post |
| N/A         | EZS21W114H3A6A8AC10EP15A17G | EZ Series® Simplex control panel with mounting post    |
| N/A         | EZS41W114H3A6A8AC10E15A17G  | EZ Series® Duplex control panel without mounting post  |
| N/A         | EZS41W114H3A6A8AC10EP15A17G | EZ Series® Duplex control panel with mounting post     |
| 1022795     | EZP11W6C0H10E               | EZ Series® Plugger control panel without mounting post |
| 1022793     | EZP11W6C0H10EP              | EZ Series® Plugger control panel with mounting post    |

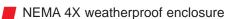
EZ Series® simplex panel with optional mounting post shown here

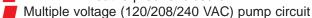
# **Wake County Standard Panel**



This single phase simplex control panel, designed for and accepted by the Wake County Regulators, provides an effective, reliable means of controlling one single phase pump in water and sewage installations. Also approved for Burke, New Hanover and Pender counties.

#### **Features:**





Pump disconnect/branch circuit protection breaker (7-15 amps)

120 VAC control/alarm breaker

Separate control and alarm fuses

HAND/OFF/AUTO pump control switch

Test/Normal/Silence switch

| Part Number | Model Number    | Description                        |
|-------------|-----------------|------------------------------------|
| 1011188     | 1121W114H15A17J | Wake County Standard Control Panel |

## **Wake/Orange County Panel**



This single phase simplex control panel, designed for and accepted by Wake and Orange County Regulators, provides an effective, reliable means of controlling one single phase pump in water and sewage installations. Also approved for Craven county.

#### **Features:**

NEMA 4X weatherproof enclosure

■ Multiple voltage (120/208/240 VAC) pump circuit

Pump disconnect/branch circuit protection breaker (7-15 amps)

■ 120 VAC control/alarm breaker

Separate control and alarm fuses

HAND/OFF/AUTO pump control switch

■ Test/Normal/Silence switch

Elapsed time meter, cycle counter, motor contactor & locking latch

| Part Number | Model Number          | Description                      |
|-------------|-----------------------|----------------------------------|
| 1017147     | 1121W114H8AC10E15A17J | Wake/Orange County Control Panel |

# **Pitt County Panel**



This single phase simplex control panel, designed for **Pitt County**, provides an effective, reliable means of controlling one single phase pump in water and sewage installations. It features a <u>clear inner door with circuit breaker lockout</u> for code compliance.

### **Features:**

NEMA 4X weatherproof enclosure

Multiple voltage (120/208/240 VAC) pump circuit

Internal pump run light

HOA switch

Terminal block

Elapsed time meter

Lockable latch



| Part Number | Model Number      | Description                       |
|-------------|-------------------|-----------------------------------|
| 1024581     | 1151W215H8A10E17A | Pitt County Simplex Control Panel |

# **Carolina Plugger Panel**



The Carolina Plugger Panel is a simplex "plugger style" control panel designed for most standard systems in the Carolina's to effectively control one single phase pump in water and sewage installations. It features a 120V receptacle for the pump plug or piggy-back pump switch.

#### **Features:**

■ NEMA 4X weatherproof enclosure

120V plug receptacle


External Test/Normal/Silence switch; automatic alarm reset

2" hub mounted on bottom of panel

Includes cord seal for pump switch and alarm cords

| Part Number | Model Number     | Description                              |
|-------------|------------------|--|
| 1012444     | RP11W210H17A22CD | Carolina Plugger Panel with cord seal    |
| 1012443     | RP11W210H17A22DE | Carolina Plugger Panel without cord seal |

## Single Phase Simplex Panel - Magnetic Motor Contractor Control



This panel provides a reliable means of controlling one single phase pump in water and sewage installations. Two control switches activate a magnetic motor contactor to turn the pump on and off. If an alarm condition occurs, an additional alarm switch activates the audio/visual alarm. Approved for Halifax, Edgecombe, Warren, Wilson, Cleveland and Brunswick\* counties.

#### **Features:**

■ NEMA 4X weatherproof enclosure

■ Multiple voltage (120/208/240V) pump circuit

Circuit board includes: internal pump run light, HOA switch control/alarm fuses and power on indicators

Magnetic motor contactor

| Part Number | Model Number         | Description   |
|-------------|----------------------|---|
| 1008885     | 1121W110H17J         | Single Phase Simplex Control Panel                      |
| *1012128    | 1121W114H3A10E15A17D | Single Phase Simplex Control Panel for Brunswick County |