
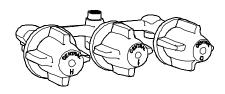
Central Brass_®

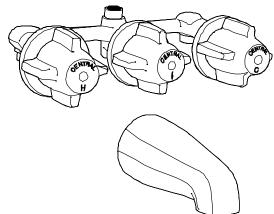
The Easy Choice

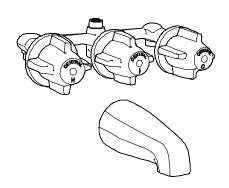
THREE-VALVE BATH & SHOWER

Cast Brass Body









8" Centers, Direct Sweat, Compression Stems, Replaceable Seats

0850 Series Bath Valve only

0858 Series Bath Valve with Spout

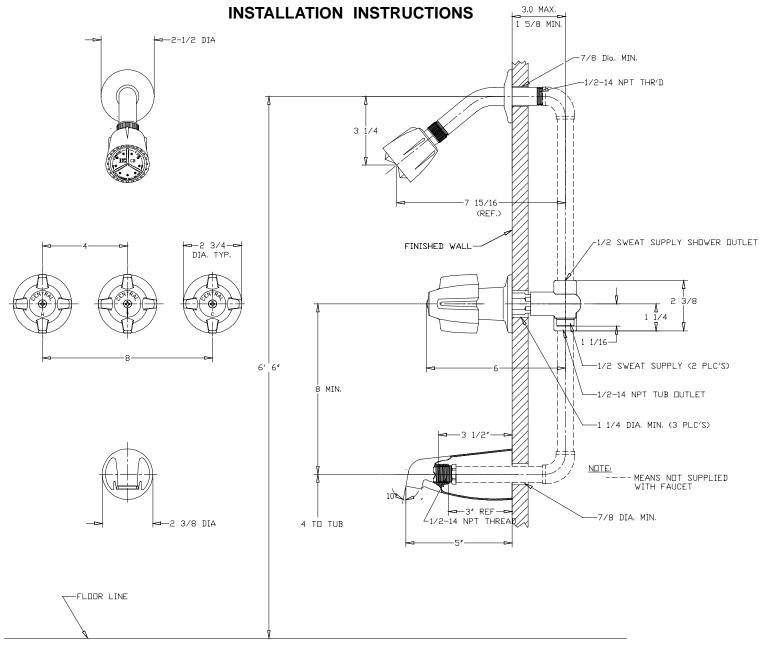
0868 Series Bath Valve with Spout & Shower

Bath Valve with Ceramic Stems and Spout & Shower

80868 Series 8-inch Centers, Direct Sweat

CENTRAL BRASS MFG CO

2950 East 55th Street, Cleveland, Ohio 44127



Roughing In Instructions

- 1. Locate and install valve assembly as shown.
- 2. Connect hot and cold supply lines.
- 3. Fabricate and install line for showerhead and spout.
- **4.** Anchor fittings to studs in proper location.
- 5. Test for operation and leakage before finishing wall.
- **6.** Install protectors on all exposed fittings.

Finishing Instructions

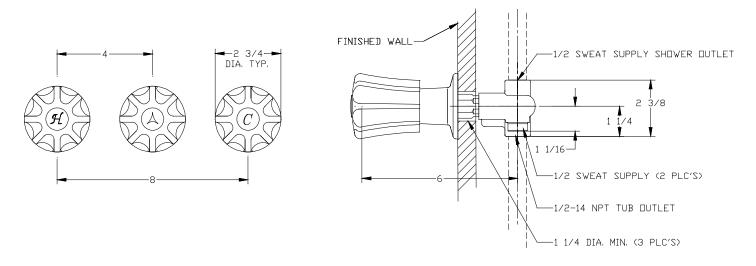
- **1.** Remove fitting protectors.
- 2. Apply putty as required to prevent water damage to wall.
- 3. Install finished trim.
- **4.** Test for operation and leakage.

NOTE: Flush waterlines to remove debris before installation.

CENTRAL BRASS MFG CO

2950 East 55th Street, Cleveland, Ohio 44127

80 - Silver Crown Handle Suffix



CAUTION for Compression Stem Assemblies

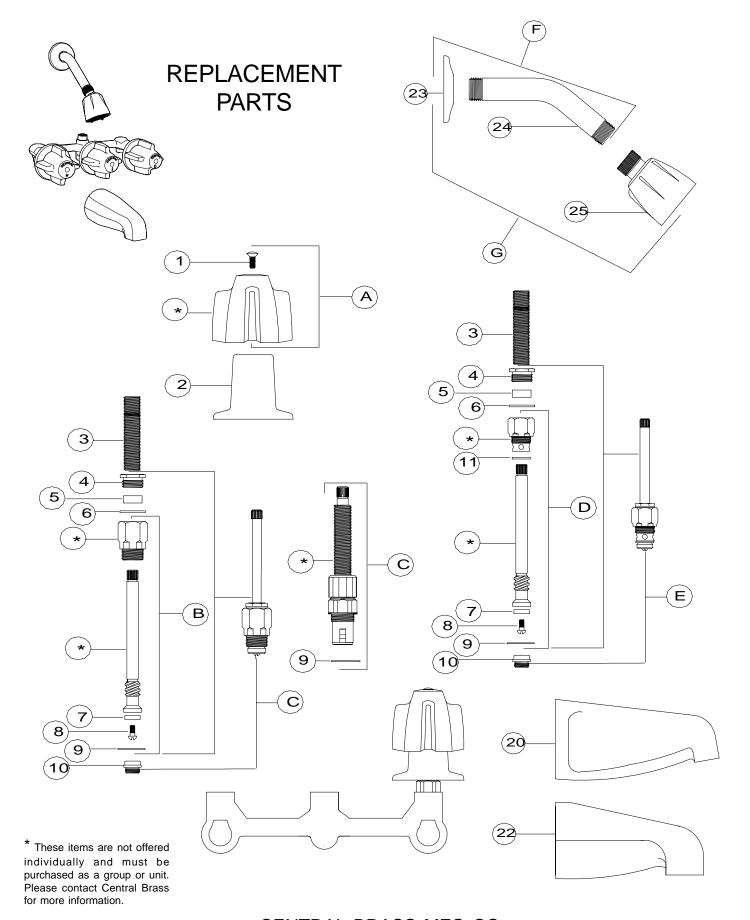
Soldered connections should be made with valve stems OPEN. DO NOT overheat. Let valve assembly cool after connection is made before closing valve stems

WARNING for Ceramic Stem Assemblies

Remove hot and cold stem units before soldering. Failure to do so will result in damage to ceramic stem units. Cool valve assembly after solder connections are completed before reinstalling ceramic stem assemblies.

CENTRAL BRASS MFG CO

2950 East 55th Street, Cleveland, Ohio 44127



CENTRAL BRASS MFG CO

2950 East 55th Street, Cleveland, Ohio 44127

REPLACEMENT PARTS

#	Part #	Description		
Α	G-508-C	Large Canopy Handle indexed C with Screw (X107-F)		
Α	G-508-H	Large Canopy Handle indexed H with Screw (X107-F)		
Α	G-508-D	Large Canopy Handle indexed with Arrow for Diverter with Screw (X107-F)		
В	G-1549-CT	Corner Stem & Bonnet Group with Seat Washer (X901-WN) & Screw (X104) for 0850,0858 & 0868 only		
С	K-3-CT	Complete Corner Stem Assembly with Gasket (X1028-Y) & Bronze Seat (X263-BC) for 0850,0858 & 0868 only		
С	K-351-C	Ceramic-disc Stem Cartridge Hot with Gasket (1028-Y) for item 80868 only		
D	G-1588-CT	Diverter Stem & Bonnet Group with Seat Washer (X901-WN) & Screw (X104)		
Е	K-3-DT	Complete Diverter Stem Assembly with Gasket (X1028-Y) & Bronze Seat (X263-BC)		
F	3007-6	6-inch Shower Arm (714-WT-02) & Flange (X1035-SS)		
G	G-3113-6	Shower Head (3034-1/2-02), 6-inch Shower Arm (714-WT-02) & Flange (X1035-SS)		
1	X107-F	Handle Screw (25 pcs per pack)		
2	521-B	Escutcheon		
3	X269-29/16	2 ⁹ / ₁₆ Long Nipple (10 pcs per pack)		
4	X765-TA	Packing Nut (6 pcs per pack)		
5	X814-BA	Packing (10 pcs per pack)		
6	X4-L	Packing Washer (6 pcs per pack)		
7	X901-WNN	Seat Washer (25 pcs per pack)		
8	X104	Seat Washer Screw (25 pcs per pack)		
9	X1028-Y	Gasket (25 pcs per pack)		
10	XPF-263-B	Replacement Seat (4 pcs per pack)		
11	X4-N	Celcon Washer for diverter stem (6 pcs per pack)		
20	3145-D	1/2 IPS Brass Spout for item 0908 only		
22	3154-Z	Zamak Spout for item 0908-Z only		
23	X1035-SS	Shower Arm Flange (10 pcs per pack)		
24	714-WT-02	6-inch Shower Arm		
25	3034-1/2-02	Shower Head 2.5 GPM		
	T-3	Handle Trim Set with C, H & Arrow indexed canopy handles with screws and three escutcheons packed in a box		

- If faucet has round handles (G-508) or (80 suffix), use two K-351-C Cold stem assemblies
- If faucet has lever handles, use one Hot and one Cold stem assemblies

CENTRAL BRASS MFG CO

2950 East 55th Street, Cleveland, Ohio 44127

OPTIONS & REPLACEMENT PARTS

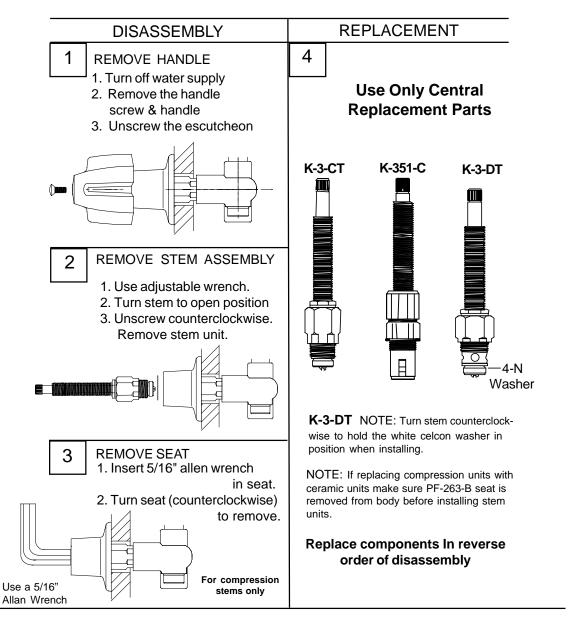
Suffix Number	Replaces Item #	Part Number	Description
80	Α	K-505-1C	Silver Crown Acrylic Handles with indexed C metal button (G-503-M-02)
		K-505-1H	Silver Crown Acrylic Handles with indexed H metal button (G-503-M-02)
		K-505-1D	Silver Crown Acrylic Handles with indexed Arrow metal button (503-MD) for diverter
		X126-625B	Handle Screw for Acrylic Handles suffix 80 (6 pcs per pack)
		G-503-M-02	Metal indexed buttons C & H for Acrylic Handles suffix 80 (one pair per pack)
		503-MD	Metal button indexed with an arrow for diverter handle (1 pc)
	10	X263-BC	Bronze Replacement Seat (10 pcs per pack) for 0850,0858 & 0868 only
	Н	3007-8	8-inch Shower Arm (714-WT-02) & Flange (X1035-SS)
	F	G-3113-8	8-inch Shower Arm (714-WT-02), Shower Head (3034-1/2-02) & Flange (X1035-SS)
		Accessories	
		G-1548-ET	Stem Extension with Screw (X105-F)
		X105-F	Screw for stem extension (4 pcs per pack)
Prefix Number	Replaces Item #	Part Number	Description
8	С	K-351-C	Ceramic-disc Stem Cartridge Cold with Gasket (X1028-Y)
8	С	K-351-H	Ceramic-disc Stem Cartridge Hot with Gasket (X1028-Y)
		Only for	80868

- If faucet has round handles (G-508) or (80 suffix) , use two K-351-C Cold stem assemblies
- If faucet has lever handles, use one Hot and one Cold stem assemblies

CENTRAL BRASS MFG CO

2950 East 55th Street, Cleveland, Ohio 44127

CENTRAL BRASS MAINTENANCE INSTRUCTIONS



- If faucet has round handles (G-508) or (80 suffix), use two K-351-C Cold stem assemblies
- If faucet has lever handles, use one Hot and one Cold stem assemblies

CENTRAL BRASS MFG CO

2950 East 55th Street, Cleveland, Ohio 44127