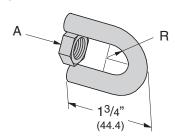
B446A SWIVEL HANGER (FEMALE ONLY)

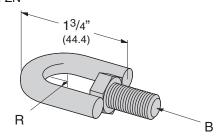
- Design Load: (3/8)-610 Lbs. (2.71 kN) (1/2)-1130 Lbs. (5.02 kN) (5/8)-1810 Lbs. (8.05 kN) (3/4)-2710 Lbs. (12.05 kN)
- Safety Factor of 3 Standard finish: ZN



				Wt./C	
Part No.	Α	R		Lbs.	kg
B446A- 3/8	³ /8"-16 HN	9/32"	(7.1)	13	(5.9)
B446A-1/2	¹ /2"-13 HN	3/8"	(9.5)	15	(6.8)
B446A- 5/8	⁵ /8"-11 HN	15/32"	(11.9)	34	(15.4)
B446A-3/4	³ /4"-10 HN	⁹ /16"	(14.3)	45	(20.4)

B446B SWIVEL HANGER (MALE ONLY)

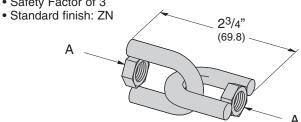
- Design Load: (3/8)-610 Lbs. (2.71 kN) (1/2)-1130 Lbs. (5.02 kN) (5/8)-1810 Lbs. (8.05 kN) (3/4)-2710 Lbs. (12.05 kN)
- Safety Factor of 3 • Standard finish: ZN



				Wt./C	
Part No.	В	R	ì	Lbs.	kg
B446B- ³ /8	³ /8"-16 HHCS	9/32"	(7.1)	16	(7.2)
B446B-1/2	¹ /2"-13 HHCS	3/8"	(9.5)	20	(9.1)
B446B-5/8	⁵ /8"-11 HHCS	15/32"	(11.9)	42	(19.0)
B446B- ³ /4	³ /4"-10 HHCS	⁹ /16"	(14.3)	60	(27.2)

B446C SWIVEL HANGER (FEMALE-FEMALE)

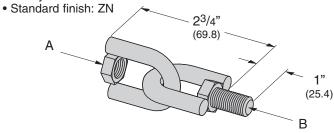
- Design Load: (3/8)-610 Lbs. (2.71 kN) (1/2)-1130 Lbs. (5.02 kN) (5/8)-1810 Lbs. (8.05 kN) (3/4)-2710 Lbs. (12.05 kN)
- Safety Factor of 3



		Wt./C		
Part No.	Α	Lbs.	kg	
B446C-3/8	³ /8"-16 HN	26	(11.8)	
B446C-1/2	¹ /2"-13 HN	31	(14.0)	
B446C-5/8	⁵ /8"-11 HN	68	(30.8)	
B446C-3/4	³ /4"-10 HN	90	(40.8)	

B446 SWIVEL HANGER (FEMALE-MALE)

- Design Load: (3/8)-610 Lbs. (2.71 kN) (1/2)-1130 Lbs. (5.02 kN) (5/8)-1810 Lbs. (8.05 kN) (3/4)-2710 Lbs. (12.05 kN)
- Safety Factor of 3



			Wt./C	
Part No.	Α	В	Lbs.	kg
B446- 3/8	³ /8"-16 HN	³ /8"-16 HHCS	28	(12.7)
B446-1/2	¹ /2"-13 HN	¹ /2"-13 HHCS	36	(16.3)
B446- 5/8	⁵ /8"-11 HN	⁵ /8"-11 HHCS	78	(35.4)
B446- ³ / ₄	³ /4"-10 HN	³ /4"-10 HHCS	112	(50.8)

B617 SHOULDER BOLT

- Standard finish: ZN
- Wt./C 6 Lbs. (2.7 kg)

3/8"-16 Thread Size

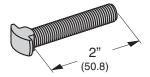
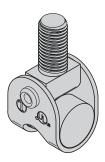


Fig. 75 SWIVEL ATTACHMENT

- Standard finish: ZN
- Sized for ³/8"-16 threaded rods
- UL Listed to support up to 4" Pipe per NFPA 13
- Wt./C 13 Lbs. (5.9 kg)



HN HEX NUTS

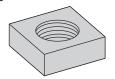
• Standard finish: Zinc-Plated, Stainless Steel



	Wt./C		
Part No.	Lbs.	kg	
¹ /4" HN	.7	(.32)	
⁵ /16" HN	1.0	(.45)	
³ /8" HN	1.5	(.68)	
1/2" HN	3.6	(1.63)	
5/8" HN	7.2	(3.26)	
³ /4" HN	11.1	(5.03)	
⁷ /8" HN	17.9	(8.12)	
1" HN	27.2	(12.34)	

MSQN MACHINE SQUARE NUT

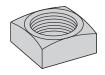
- For use with B755 Beam Clamp
- Standard finish: Zinc-Plated



	Wt./C		
Part No.	Lbs.	kg	
MSQN 1/4"	.6	(.27)	
MSQN ⁵ /16"	1.2	(.54)	
MSQN ³ /8"	1.8	(.81)	

SQN SQUARE NUTS

• Standard finish: Zinc-Plated



	Wt./C		
Part No.	Lbs.	kg	
1/2" SQN	5.7	(2.58)	
⁵ /8" SQN	10.1	(4.58)	

Reference page 44 for general fitting and standard finish specifications.

