SBW-3672 alcove tub shower

Model number:

141006

Dimensions: 72" x 36" x 77" **Installation:** Alcove **Material:** AcrylX™



Standard Features:

- One-piece tub shower with AcrylX [™] finish
- Built-in back wall shelves with integrated soap dish
- Right or left-hand drain
- Textured floor
- 17 1/4 inch deep sump
- Bottom bathing well: 47 inch L x 20 inch W

Product characteristics:

- One-Piece Unit
- Integrated Shelving
- Textured Floor

Systems:

8 Bodywrap

Warranty:

Lifetime limited

Stand			
Stand	lard.	\sim	Orci

Standard Colors.					
2 1					
	White (002)		Bone (004)		Biscuit (007)

Certifications

MAAX products adhere to one or more of the following certifications:



Recommended products (Visit our website for a complete list of our recommended doors)

Description	No
137500	Edge Tub Shield 30 x 55 ½ in. 6 mm
137501	Edge Square Tub Shield 34 x 58 in. 8 mm
137502	Edge Duo Tub Shield 42 x 58 in. 8 mm

Options (Visit our website for a complete list of our options)

No	Description	
☐ OPT 10172	In-line heater (factory-installed)	
☐ OPT 10174	Pump position opposite standard position	
☐ OPT 20209	Trim Kit for Bodywrap whirlpool system	

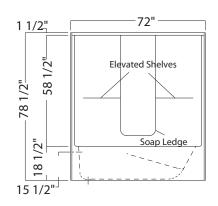


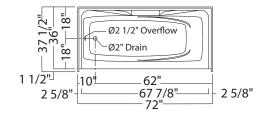
SBW-3672 alcove tub shower

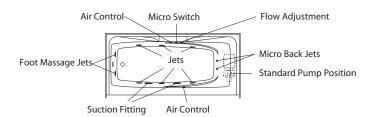
Model number:

141006

Dimensions: 72" x 36" x 77" **Installation:** Alcove **Material:** AcrylX™







Dimensions:

72 x 36 x 77 in.
(1829 x 914 x 1956 mm)

Water capacity:

57 gallons - 213 liters

Weight:

167 lbs - 75.74 kg

Bathing well:

47 X 20 in.
(1194 X 508 mm)

Deep sump height:

17 1/2 in. - 445 mm

Drain location:

Left

Right

All dimensions are approximate. Structure measurements must be verified against the unit to ensure proper fit.

Project:
Contractor:
Representative:
 Date:
Tel:
Notes:

