MASTER LOCK

Mast

ELECTRONIC DEADBOLT with LIGHT UP keypad

Meets ANSI grade performance standards.

Available with either Kwikset or Schlage keyways

Stock No.	Finish
KW1 Keyway DSKP0603PD	Polished Brass
DSKP0605D	Antique Brass
DSKP0612D	Aged Bronze
DSKP0615D	Satin Nickel
SC1 Keyway	
DSKP0603P	Polished Brass
DSKP0605	Antique Brass
DSKP0612	Aged Bronze
DSKP0615	Satin Nickel



FEATURES—

- Programmable keypad stores up to 20 unique 4 to 10 digit user codes.
- Easy programming add or delete user codes as needed.
- Admin code prevents unauthorized user code adds or changes. Only the person with the admin code can reprogram.
- Keypad illuminates for easy nighttime use.
- NightWatch[™] feature prevents an intruder from entering, even if they have a copy of the key.
- **BumpStop[™]** advanced cylinder technology resists bump attacks.
- Silvabond antimicrobial finish provides a permanent barrier to fight the spread of germs, mold and mildew by contact.
- Meets ANSI grade performance standards.
- Uses four AAA batteries included.
- Back up key may be used for keyed access.



NightWatch[™] locks out all keys, even copies of your key. Enjoy the peace of mind knowing that unaccounted keys are rendered harmless.



When the NightWatch feature is engaged, the lock cannot be opened from the outside, even with a duplicate key. Can only be engaged or disengaged from the inside of the home.

To use: lock the deadbolt. Press up on the safety button while pulling lever to engage NightWatch[®] lockout feature.



BumpStop[™] Advanced Cylinder Technology. Specially engineered to resist bump attacks, one of the fastest growing home security threats.

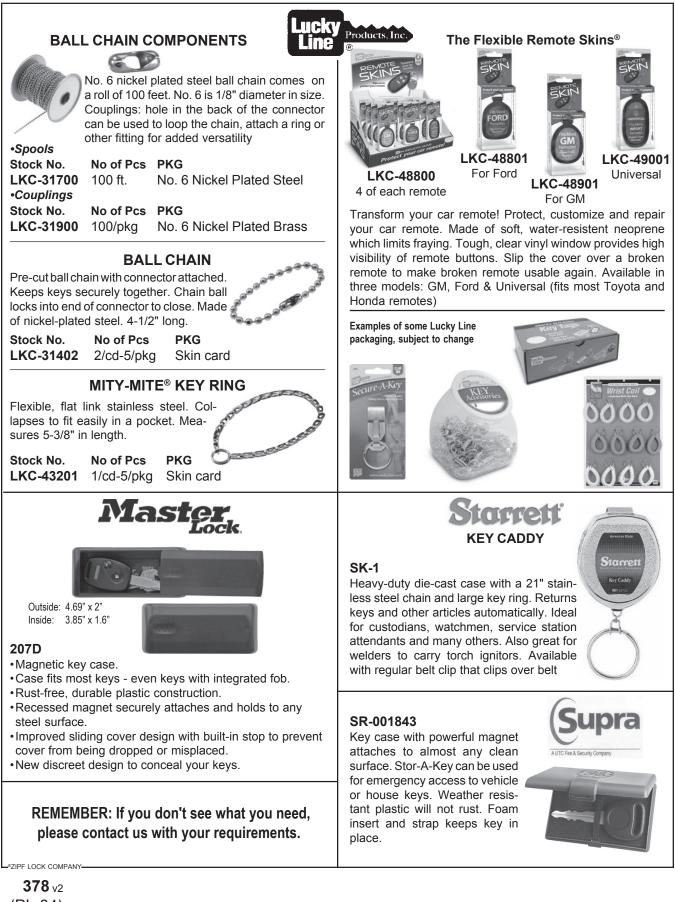
SPECIFICATIONS DOOR THICKNESS: 1-3/8" to 2" BACKSET: 2 round corner latches, one 2-3/8" and one 2-3/4". Use the one you need. STRIKE: 1-1/8" x 2-3/4" square corner BORE: 2-1/8" x 1" *KEYWAYS: KW1 Kwikset or SC1 Schlage 03P Polished Brass FINISHES: 05 Antique Brass **12** Aged Bronze 15 Satin Nickel *NOTE: Lock with the SC1 keyway uses IIco 15995 cylinder so many keyways are available by changing the cylinder.

*ZIPF LOCK COMPANY

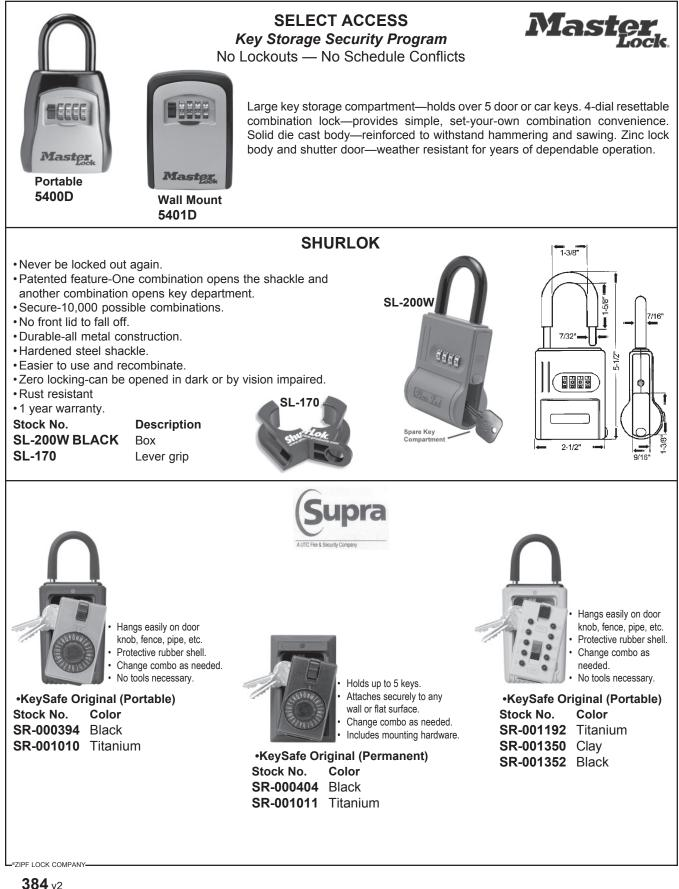
2 locks per case

KEY ACCESSORIES

(By manufacturer's name)




KEY CABINETS



KEYING KITS & KEYING ACCESSORIES





AJ-SK8

For servicing American rekeyable pin tumbler padlocks. **AJ-TCR-3**

For servicing American tubular cam locks and padlocks.

ORIGINAL KITS




AS-PK4 (Special Order) Pin kit No. 4 Mini Pin Kit for ASSA Twin & V-10.



KW-272 Pin Kit (not pictured)

For Professional keying of Kwikset residential locks. Kit has colored top, master & bottom pins(also anti-pick top pins), PK balls, tumbler springs, 5, 6 & low profile deadbolt pin spring covers, plug retainers, key gauge, plug follower, cylinder removal tool, knob control lug and special cylinder spring.

KW-236 Builder Pin Kit (small-not pictured)



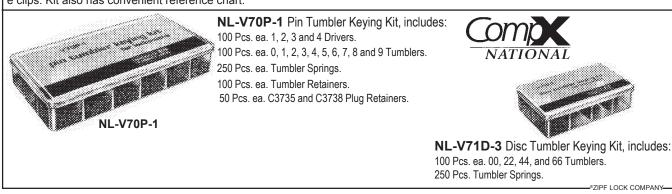
Stock No. Description

MA-291 For 21, 27 and Pro Series Rekeyable Padlocks REKEYING PARTS KIT includes:Spool pins, master pins, bottom pins, driver pins, key cut gauges, cylinder assembly tool, allen wrenches, retaining nuts, cylinder extentions, tumbler springs, trap doors, and for new style 6000/7000: driver pins, spool pins and e clips. Kit also has convenient reference chart.

 Market
 Market

Stock No.DescriptionMA-8491For Rekeying Python™ Locking Cable

REKEYING PARTS KIT includes: Disc tumblers 0 thru 6, cylinder retaining discs, plug assemblies, driver springs, service keys, key cut gauge, keying tool.



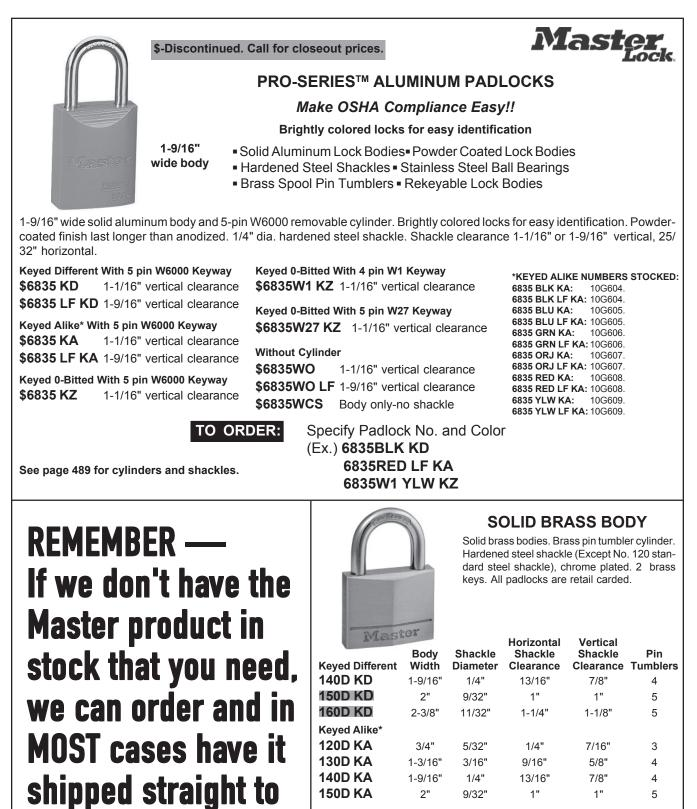
SUPER SPECIAL PRICING AVAILABLE ON ITEMS MARKED WITH - SUPPLIES LIMITED - PLEASE INQUIRE. For manufacturers not shown, see LAB kits on pages 388-391 **387** v2 (PL-36)

LOCKER LOCKS



412_{v2} (PL-39)

©ZIPE LOCK COMPANY



*KEYED ALIKE NUMBERS STOCKED:

120D KA: 1A31, 1A36, 1A38. 130D KA: 1B005, 1B008. 140D KA: 1G022, 1G032. 150D KA: 1K062, 1K069.

466_{V2} SUPER (PL-44)

PRINT OCK COMPANY

you...QUICKLY.

SUPER SPECIAL PRICING AVAILABLE ON ITEMS MARKED WITH 🔤 - SUPPLIES LIMITED - PLEASE INQUIRE.



Master

SOLID BRASS BODY

Case hardened shackle resists sawing and filing. Brass body and cylinder provide extra resistance to the elements. Pin tumbler cylinder provides greater pick resistance.

RETAIL CARDED SOLID BRASS BODY

Solid brass body is strong, durable and resists corrosion. Dual ball locking for added protection from prying and hammering. Hardened steel shackles for added protection from cutting and sawing. 5-pin cylinder for maximum pick resistance. 1-3/4" wide body, Shackle diameter: 5/16", Horizontal shackle clearance: 13/16".

			Horizontal	Vertical	
Keyed Different	Body Width	Shackle Diameter	Shackle Clearance	Shackle Clearance	Pin Tumblers
4130 KD	1-1/8"	3/16"	9/16"	9/16"	3
4140 KD	1-1/2"	1/4"	13/16"	13/16"	4
4150 KD	1-7/8"	9/32"	1"	15/16"	5
Keyed Alike*					
4130 KA	1-1/8"	3/16"	9/16"	9/16"	3
4140 KA	1-1/2"	1/4"	13/16"	13/16"	4
4150 KA	1-7/8"	9/32"	1"	15/16"	5

*KEYED ALIKE NUMBERS STOCKED: 4130 KA: 142, 314. 4140 KA: 2341, 3231. 4150 KA: 41242, 41332

RETAIL CARDED SOLID BRASS BODY REKEYABLE

1-3/4" solid brass body is strong, durable and resists corrosion. Dual ball locking for added protection from prying and hammering. Hardened boron alloy shackles for added protection from cutting and sawing. 5-pin cylinder for maximum pick resistance. 1-3/4" wide body, Shackle diameter: 5/16", Horizontal shackle clearance: 29/32". **Removable cylinder for replacing or repinning.**



Keyed Different with K81KR Keyway996DPF1-3/16" vertical clearance

Master

Keyed Different with K81KR Keyway576DPF1" vertical clearance576DLHPF2" vertical clearance

PRINT OCK COMPANY



We pride ourselves on our customer service. We urge you to test us today and <u>every</u> day!

SUPER SPECIAL PRICING AVAILABLE ON ITEMS MARKED WITH - SUPPLIES LIMITED - PLEASE INQUIRE. **467**_{V2} (PL-44)



Maste **PRO-SERIES[™] BRASS PADLOCKS**

Ideal When Corrosion is a Concern

- Solid Brass Lock Bodies Stainless Steel Ball Bearings
- Hardened Steel and Boron Alloy Shackles
- Brass Spool Pin Tumblers Rekeyable Lock Bodies

1-9/16" wide body

1-9/16" wide solid brass body and 5-pin W6000 removable cylinder. 1/4" dia. hardened steel shackle. Shackle clearance 1-1/ 16" or 1-9/16" vertical, 25/32" horizontal. Keyed Different With 5 pin W6000 Keyway

6830 KD 1-1/16" vertical clearance 6830 LF KD 1-9/16" vertical clearance

Keyed Alike* With 5 pin W6000 Keyway 6830 KA 1-1/16" vertical clearance 6830 LF KA 1-9/16" vertical clearance

Keyed 0-Bitted With 5 pin W6000 Keyway

6830 KZ 1-1/16" vertical clearance

Keved 0-Bitted With 4 pin W1 Keyway 6830W1 KZ 1-1/16" vertical clearance

Keyed 0-Bitted With 5 pin W27 Keyway 6830W27 KZ 1-1/16" vertical clearance

Without Cylinder

6830WO	1-1/16" vertical clearance
6830WO LF	1-9/16" vertical clearance
6830WCS	Body only-no shackle

*KEYED ALIKE NUMBERS STOCKED: 6830KA: 10G601

1-3/4" wide body

1-3/4" wide solid brass body and 5-pin W6000 removable cylinder. 5/16" dia. hardened boron alloy shackle. Shackle clearance 1-3/16" or 2-7/16" vertical, 29/32" horizontal. Kovod Diffe ont With 5 nin W6000 Kovway

Keyed Different V	Vith 5 pin W6000 Keyway
6840 KD	1-3/16" vertical clearance
6840 LJ KD	2-7/16" vertical clearance
Keyed Alike* Wi	th 5 pin W6000 Keyway
6840 KA	1-3/16" vertical clearance
6840 LJ KA	2-7/16" vertical clearance
Keyed 0-Bitted V	Vith 5 pin W6000 Keyway
6840 KZ	1-3/16" vertical clearance
Keyed 0-Bitted	With 4 pin W1 Keyway
6840W1 KZ	1-3/16" vertical clearance
Keyed 0-Bitted	With 5 pin W27 Keyway
6840W27 KZ	1-3/16" vertical clearance

Without Cylinder

6840WO	1-3/16" vertical clearance
6840WO LJ	2-7/16" vertical clearance
6840WCS	Body only-no shackle
	IMPERS STOCKED

KEYED ALIKE NUMBERS STOCKED: 6840KA: 10G602.

2" wide body			
2" wide solid brass body and 5-pin W6000 removable cylinder. 3/8" dia. hardened bo- ron alloy shackle. Shackle clearance 1-1/2" or 2-1/2" vertical, 29/32" horizontal. Keyed Different With 5 pin W6000 Keyway			
6850 KD	1-1/2" vertical clearance		
6850 LJ KD	2-1/2" vertical clearance		
Keyed Alike* W	ith 5 pin W6000 Keyway		
6850 KA	1-1/2" vertical clearance		
6850 LJ KA	2-1/2" vertical clearance		
Keyed 0-Bitted	Nith 5 pin W6000 Keyway		
6850 KZ	1-1/2" vertical clearance		
Keyed 0-Bitted	With 4 pin W1 Keyway		
6850W1 KZ	1-1/2" vertical clearance		
Keyed 0-Bitted	With 5 pin W27 Keyway		
6850W27 KZ	1-1/2" vertical clearance		
Without Cylinder			
6850WO	1-1/2" vertical clearance		
6850WO LJ	2-1/2" vertical clearance		

Body only-no shackle

PRO-SERIES™ BRASS PADLOCKS Interchangeable Core (Core not included)

Accepts Best[®], KSP[®], Kaba[®] and Lori[®] Cores.

1-9/16" wide solid brass body, 1/4" dia. hardened steel shackle. Shackle clearance 1-1/16" or 1-9/16" vertical. 25/32" horizontal.

Without Cylinder 6831WO 1-1/16" vertical clearance 6831WO LF 1-9/16" vertical clearance



1-3/4" wide solid brass body, 5/16" dia. hardened steel shackle. Shackle clearance 1-3/16" or 2-7/16" vertical. 25/32" horizontal.

Without Cylinder

6850WCS

6841WO

1-3/16" vertical clearance 6841WO LJ 2-7/16" vertical clearance

If you don't see it here please contact us today. We have quick access to every padlock Master makes. ZIPF LOCK COMPANY

468_{V1} SUPER SPECIAL PRICING AVAILABLE ON ITEMS MARKED WITH - SUPPLIES LIMITED - PLEASE INQUIRE.



©ZIPE LOCK COMPANY

PRO-SERIES[™] BRASS PADLOCKS With Door Key Compatible Cylinder

Use the same key that opens your security doors. (improve key control - security - convenience - safety. Already keyed to your specific requirements. A padlock for any application requirement. A perfect connection to your door security system, including Schlage[®], Kwikset[®], Weiser[®], Yale[®] and more.

6842 Series — 1-3/4" wide brass body, 1-3/16" vertical shackle clearance, 25/32" horizontal shackle clearance.

6852 Series — 2" wide brass body, 1-1/2" vertical shackle clearance, 29/32" horizontal shackle clearance.

1-3/4" wide	2" wide	
Stock No.	Stock No.	Keyway Description
	6852 D01	Corbin [®] 59A1-A2
	6852 D02	Sargent [®] S/U, Harloc SE-1 (composite). Lori L200
6842 D03	6852 D03	Yale® 8
6842 D04	6852 D04	Schlage [®] C
6842 D07	6852 D07	Corbin [®] /Russwin [®] L4
6842 D10	6852 D10	Arrow [®] K5, K6, L6A
6842 D11	6852 D11	Russwin [®] 981/852
6842 D12		Kwikset [®] (composite)
	6852 D13	Weiser® (composite)
6842 D15	6852 D15	Yale® GA
6842 D28	6852 D28	Schlage [®] P (accepts C-L)
6842 D29	6852 D29	Corbin [®] 60
6842 D30		Russwin [®] D1
6842 D34		Schlage [®] E
6842 D36	6852 D36	Sargent [®] LA-LC (composite)
6842 D70	6852 D70	Sargent [®] RA-RC (composite)

PRO-SERIES[™] BRASS PADLOCKS Without Cylinder

Accepts Schlage[®] (key-in-knob), Schlage[®] Primus, Assa[®], Lori[®] #1539, Medeco[®] # 20W200

2" wide solid brass body accepts Schlage[®] (key-in-knob), Schlage[®] Primus, Assa[®], Lori[®] #1539, Medeco[®] # 20W200 cylinders. 3/8" diameter hardened boron alloy shackle. Shackle clearance 1-1/2" or 2-1/2" vertical, 29/32" horizontal. **CYLINDER DRIVERS LISTED BELOW ARE REQUIRED.**

Without Cylinder

6852WO1-1/2" vertical clearance6852WO LJ2-1/2" vertical clearance

552WOLJ 2-1/2 Vertical clearance

CYLINDER DRIVERS (REQUIRED FOR 6852WO SERIES PADLOCKS) Stock# Description (poly bagged, 6 units per bag, SOLD BY THE BAG ONLY)

0298-0626 For Lori Cylinder #1539 6 pin cylinder for "A" series knob sets **0298-0628** For Schlage 6 pin cylinder for "A" series knob sets

Same as 6852's above but without cylinder.

Master





470 v1 SUPER SPECIAL PRICING AVAILABLE ON ITEMS MARKED WITH - SUPPLIES LIMITED - PLEASE INQUIRE.



	Stock No. 175	Shackle Diameter 5/16"	Horizontal Shackle Clearance 1"	Vertical Shackle Clearance 1"
K176CR Control key for 176 padlocks. (P812)	175 LH 176 LH 177 178BLK	5/16" 5/16" 5/16" 5/16"	1" 1" 1" 1"	2-1/4" 2-1/4" 1" 1"

SUPER SPECIAL PRICING AVAILABLE ON ITEMS MARKED WITH - SUPPLIES LIMITED - PLEASE INQUIRE.

SmoothSpin[™] combination Different, control key feature, standard 11/16" shackle clearance, 9/32" shackle diameter, black dial. See 1525 padlock

Description

Key-controlled Padlock

above for more information. Stock No. De

2076 V689

1525K V689 V689 Key

471_{v1} (PL-44)

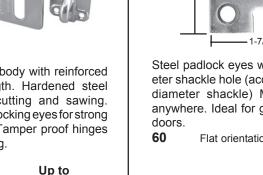
PRINT OCK COMPANY


HASPS Mast GENERAL USE HASPS **HEAVY-DUTY GENERAL HASP** 2-1/2" Hard wrought steel bodies for strength. Hardened steel staples re-Hardened steel body with reinforced sist cutting and sawing. Hardened plate for strength. Hardened steel steel locking eyes for strong cut restaples resist cutting and sawing. sistance. Tamper proof hinges help Hardened steel locking eyes for strong doors. cut resistance. Tamper proof hinges 60 help resist prying.

Shackle Dia.

9/16"

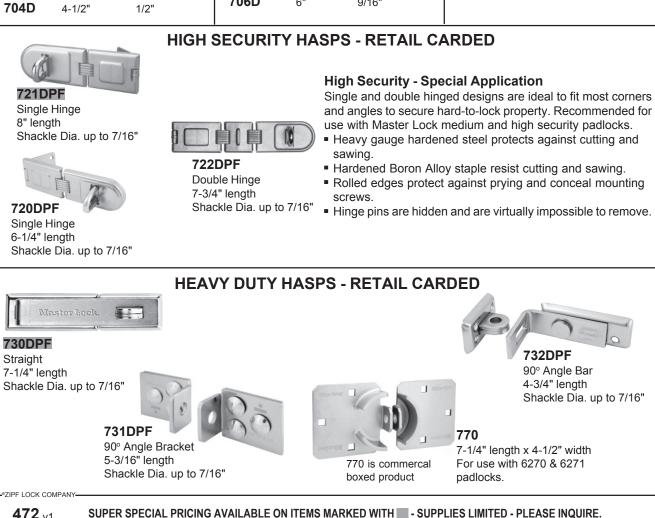
Shackle Dia. Hasp 9/32" No. Lenath 11/32" 706D 6" 1/2"





Steel padlock eyes with large diameter shackle hole (accepts up to 1/2" diameter shackle) Mount virtually anywhere. Ideal for gates and shed

Flat orientation Padlock eyes



472 v1 (PL-44)

resist prying.

No.

702D

703D

Hasp

Length

2-1/2"

3-1/2"

Up to

PRO SERIES

Master

WEATHER TOUGH™ REKEYABLE COMMERCIAL USE PADLOCKS

Pro Series Weather Tough[™] rekeyable padlocks from Master Lock not only stand up to severe abuse, they also stand up to severe weather. Designed especially for outdoor commercial use, these Pro Series locks feature tough hardened BORON alloy shackles to repel saws and bolt cutters. Dual locking shackles resist forcing or prying, and special pick resistant spool pins prevent unauthorized entry. But what makes these padlocks unique is their weather tough design. A durable thermal plastic cover protects the lock body and key cylinder from dirt, dust, and other contaminants. Special drain channels actually move water and other debris though the lock body and away from the lock mechanism for years of trouble free operation in the most severe conditions. Pro Series Weather Tough[™] locks are ideal for outdoor commercial applications where weather is a problem and security is a concern.



2-1/8" wide body

Master Pro Series Weather Tough[™] padlock with 2-1/8" wide steel case and 5-pin W6000 removable cylinder. Replaceable 5/ 16" dia. hardened BORON alloy shackle. Shackle clearance 1-1/8" or 2-3/8" vertical, 7/8" horizontal. Dual hardened steel balls lock each shackle leg independently. Weather resistant thermal plastic lock cover and cylinder dust cover.

Keyed Different	With 5 pin W6000 Keyway
6121 KD	1-1/8" vertical clearance
6121LJ KD	2-3/8" vertical clearance
Keyed Alike* W	ith 5 pin W6000 Keyway
6121 KA	1-1/8" vertical clearance
6121LJ KA	2-3/8" vertical clearance
Keyed 0-Bitted V	Nith 5 pin W6000 Keyway
6121 KZ	1-1/8" vertical clearance
Keyed 0-Bitted	With 4 pin W1 Keyway
6121W1 KZ	1-1/8" vertical clearance
Keyed 0-Bitted	With 5 pin W27 Keyway
6121W27 KZ	1-1/8" vertical clearance
Without Cylinde	r
	1-1/8" vertical clearance
	2-3/8" vertical clearance
*KEYED ALIKE NU	JMBERS STOCKED:
6121 KA: 10G015, 10G016, 10G450. 6121LJ KA:	10G030, 10G214, 10G221,

10G010, 10G056, 10G214, 10G393, 10G450.



2-3/8" wide body

Master Pro Series Weather Tough™ padlock with 2-3/8" wide steel case and 5-pin W6000 removable cylinder. Replaceable 3/ 8" dia. hardened BORON alloy shackle. Shackle clearance 1-3/8" or 2-3/8" vertical, 7/8" horizontal. Dual hardened steel balls lock each shackle leg independently. Weather resistant thermal plastic lock cover and cylinder dust cover.

Keyed Different V	Nith 5 pin W6000 Keyway	
6125 KD	1-3/8" vertical clearance	
6125LJ KD	2-3/8" vertical clearance	
Keyed Alike* Wi	th 5 pin W6000 Keyway	
6125 KA	1-3/8" vertical clearance	
6125LJ KA	2-3/8" vertical clearance	
Keyed 0-Bitted V	Vith 5 pin W6000 Keyway	
6125 KZ	1-3/8" vertical clearance	
Keyed 0-Bitted \	Nith 4 pin W1 Keyway	
6125W1 KZ	1-3/8" vertical clearance	
Keyed 0-Bitted V	Nith 5 pin W27 Keyway	
6125W27 KZ	1-3/8" vertical clearance	
Without Cylinder		
6125WO	1-3/8" vertical clearance	
6125WOLL	2.2/9" vortical clearance	



6125 KA: 10G330, 10G376. 6125LJ KA: 10G300, 11G019



2-5/8" wide body

Master Pro Series Weather Tough[™] padlock with 2-5/8" wide steel case and 5-pin W6000 removable cylinder. Replaceable 7/ 16" dia. hardened BORON alloy shackle. Shackle clearance 1-3/8" or 1-7/8" vertical, 7/8" horizontal. Dual hardened steel balls lock each shackle leg independently. Weather resistant thermal plastic lock cover and cylinder dust cover.

Keyed Different	With 5 pin W6000 Keyway
6127 KD	1-3/8" vertical clearance
6127LH KD	1-7/8" vertical clearance
Keyed Alike* W	ith 5 pin W6000 Keyway
6127 KA	1-3/8" vertical clearance
6127LH KA	1-7/8" vertical clearance
Keyed 0-Bitted \	Nith 5 pin W6000 Keyway
6127 KZ	1-3/8" vertical clearance
Keyed 0-Bitted	With 4 pin W1 Keyway
6127W1 KZ	1-3/8" vertical clearance
Keyed 0-Bitted	With 5 pin W27 Keyway
•	With 5 pin W27 Keyway 1-3/8" vertical clearance
•	1-3/8" vertical clearance
6127W27 KZ	1-3/8" vertical clearance
6127W27 KZ Without Cylinde 6127WO	1-3/8" vertical clearance
6127W27 KZ Without Cylinde 6127WO 6127WO LH *KEYED ALIKE NU	1-3/8" vertical clearance or 1-3/8" vertical clearance
6127W27 KZ Without Cylinde 6127WO 6127WO LH *KEYED ALIKE NU 6127 KA:	1-3/8" vertical clearance 1-3/8" vertical clearance 1-7/8" vertical clearance JMBERS STOCKED:
6127W27 KZ Without Cylinde 6127WO 6127WO LH *KEYED ALIKE NU 6127 KA:	1-3/8" vertical clearance ar 1-3/8" vertical clearance 1-7/8" vertical clearance

See page 489 for cylinders and shackles for 6121, 6125, 6127 Series padlocks

If you don't see it here please contact us today. We have quick access to every padlock Master makes.

SUPER SPECIAL PRICING AVAILABLE ON ITEMS MARKED WITH - SUPPLIES LIMITED - PLEASE INQUIRE.

473_{v1} (PL-44)

-®ZIPF LOCK COMPANY-

See page 489 for cylinders and shackles

PRO SERIES



HIGH SECURITY REKEYABLE COMMERCIAL USE PADLOCKS

Pro Series High Security rekeyable padlocks from Master Lock match your toughest security threats. Designed especially for high security commercial use, these Padlocks feature hardened BORON alloy shackles which provide up to 16,000 pounds of shackle pull strength and include dual deadbolt locking for extreme resistance to prying. Massive steel shackle guard repels saw and bolt cutter attacks. Five pin cylinders with special pick resistant spool pins make the locks virtually impossible to pick. These features combine to make Pro Series High Security locks stand up to an incredible attack. All locks have precision, removable cylinders and replaceable shackles.







Master Pro Series High Security padlock with 2-1/8" wide steel case and 5-pin W6000 removable cylinder. Massive steel shackle guard protects shackle from saws, bolt cutters, and shackle prying. Replaceable 5/16" dia. hardened BORON alloy shackle. Shackle clearance 3/4" vertical, 7/8" horizontal. Dual hardened steel balls lock each shackle leg independently. Weather resistant thermal plastic lock cover.

Keyed Different With 5 pin W6000 Keyway6321 KD3/4" vertical clearance

Keyed Alike* With 5 pin W6000 Keyway 6321 KA 3/4" vertical clearance

Keyed 0-Bitted With 5 pin W6000 Keyway 6321 KZ 3/4" vertical clearance

Keyed 0-Bitted With 4 pin W1 Keyway 6321W1 KZ 3/4" vertical clearance

Without Cylinder

6321WO 3/4" vertical clearance

*KEYED ALIKE NUMBERS STOCKED: 6321 KA: 10G158, 10G563 Master Pro Series High Security padlock with 2-3/8" wide steel case and 5-pin W6000 removable cylinder. Massive steel shackle guard protects shackle from saws, bolt cutters, and shackle prying. Replaceable 3/8" dia. hardened BORON alloy shackle. Shackle clearance 3/4" vertical, 7/8" horizontal. Dual hardened steel balls lock each shackle leg independently. Weather resistant thermal plastic lock cover.

Keyed Different With 5 pin W6000 Keyway 6325 KD 3/4" vertical clearance

Keyed Alike* With 5 pin W6000 Keyway 6325 KA 3/4" vertical clearance

Keyed 0-Bitted With 5 pin W6000 Keyway 6325 KZ 3/4" vertical clearance

Keyed 0-Bitted With 4 pin W1 Keyway 6325W1 KZ 3/4" vertical clearance

Without Cylinder

6230 KD

6230 KA

6230 KZ

6230LH KA

6325WO 3/4" vertical clearance

*KEYED ALIKE NUMBERS STOCKED: 6325 KA: 10G016, 10G158, 10G377, 10G388, 10G468



2-5/8" wide body

Master Pro Series High Security padlock with 2-5/8" wide steel case and 5-pin W6000 removable cylinder. Massive steel shackle guard protects shackle from saws, bolt cutters, and shackle prying. Replaceable 7/16" dia. hardened BORON alloy shackle. Shackle clearance 3/4" vertical, 7/8" horizontal. Dual hardened steel balls lock each shackle leg independently. Weather resistant thermal plastic lock cover. **Keyed Different With 5 pin W6000 Keyway**

6327 KD 3/4" vertical clearance

Keyed Alike* With 5 pin W6000 Keyway6327 KA3/4" vertical clearance

Keyed 0-Bitted With 5 pin W6000 Keyway 6327 KZ 3/4" vertical clearance

Keyed 0-Bitted With 4 pin W1 Keyway 6327W1 KZ 3/4" vertical clearance

Without Cylinder

Without Cylinder

6230WO

6230 KA:

6327WO 3/4" vertical clearance

6230W1 KZ 1-1/8" vertical clearance

Keyed 0-Bitted With 5 pin W27 Keyway

6230W27 KZ 1-1/8" vertical clearance

6230WO LH 2" vertical clearance

*KEYED ALIKE NUMBERS STOCKED:

10G127.

1-1/8" vertical clearance

*KEYED ALIKE NUMBERS STOCKED: 6327 KA: 10G158, 10G306

Master Pro Series High Security padlock with 2-1/2" wide steel case and 5-pin W6000 removable cylinder. Massive solid steel lock body is hardened for saw and hammer resistance. Replaceable 7/16" dia. hardened BORON alloy shackle. Shackle clearance 1-1/8" or 2" vertical, 7/8" horizontal. Dual hardened steel balls lock each shackle leg independently. **Keyed 0-Bitted With 4 pin W1 Keyway**

1-1/8" vertical clearance

1-1/8" vertical clearance

1-1/8" vertical clearance

2" vertical clearance

Keyed Different With 5 pin W6000 Keyway

Keyed 0-Bitted With 5 pin W6000 Keyway

6230LH KD 2" vertical clearance Keyed Alike* With 5 pin W6000 Keyway



2-1/2" wide body

474 v1 SUPER SPECIAL PRICING AVAILABLE ON ITEMS MARKED WITH - SUPPLIES LIMITED - PLEASE INQUIRE.

PRO-SERIES



SERIES 6400 & 6500 INTERCHANGEABLE CORE PADLOCKS

For Added Convenience And Key Control

- Accepts Best[®], KSP[®], Kaba[®], and Lori[®] Cylinders
- Laminated Steel Padlocks
- Boron Alloy Shackles
- Dual Ball Bearing Shackle Locking

= 2-1/8" wide lock body, thermoplastic lock body cover, without cylinder

-	Vertical	Horizontal	Shackle
Stock No.	Clear.	Clear.	Dia.
6421WO	1-1/8"	7/8"	5/16"
6421WO LJ	2-3/8"	7/8"	5/16"

= 2-5/8" wide lock body, thermoplastic lock body cover, without cylinder

	Vertical	Horizontal	Shackle
Stock No.	Clear.	Clear.	Dia.
6427WO	1-3/8"	7/8"	7/16"
6427WO LH	1-7/8"	7/8"	7/16"

2-1/8" wide lock body, shrouded shackle, without cvlinder

-	Vertical	Horizontal	Shackle
Stock No.	Clear.	Clear.	Dia.
6521WO	3/4"	7/8"	5/16"

2-5/8" wide lock body, shrouded shackle, without cylinder

-	Vertical	Horizontal	Shackle
Stock No.	Clear.	Clear.	Dia.
6527WO	3/4"	7/8"	7/16"



SERIES 6600 & 6700 DOOR HARDWARE CYLINDER PADLOCKS

For Added Convenience And Key Control

- Accepts Standard Door Hardware Cylinders including Schlage[®], Medeco[®], and Lori[®] 1539 Series
- Lock bodies come complete with cylinder retainer plugs
- Lock bodies require cylinder drivers order separately
- Rekeyable, only an allen wrench is needed to complete
- cylinder replacement
 - Laminated Steel Padlocks
 - Boron Alloy Shackles

2-1/8" wide lock body, thermoplastic lock body cover, without cylinder

	Vertical	Horizontal	Shackle
Stock No.	Clear.	Clear.	Dia.
6621WO	1-1/8"	7/8"	5/16"
6621WO LJ	2-3/8"	7/8"	5/16"

= 2-5/8" wide lock body, thermoplastic lock body cover, without cylinder

,	Vertical	Horizontal	Shackle
Stock No.	Clear.	Clear.	Dia.
6627WO	1-3/8"	7/8"	7/16"
6627WO LH	1-7/8"	7/8"	7/16"

2-1/8" wide lock body, shrouded shackle, without cylinder

2	Vertical	Horizontal	Shackle
Stock No.	Clear.	Clear.	Dia.
6721WO	3/4"	7/8"	5/16"

2-5/8" wide lock body, shrouded shackle, without cylinder

	Vertical	Horizontal	Shackle
Stock No.	Clear.	Clear.	Dia.
6727WO	3/4"	7/8"	7/16"

CYLINDER DRIVERS (REQUIRED FOR 6600 & 6700 SERIES PADLOCKS)

Description (poly bagged, 6 units per bag, **SOLD BY THE BAG ONLY**) Stock# 0298-0626 For Lori Cylinder #1539 6 pin cylinder for "A" series knob sets 0298-0628 For Schlage 6 pin cylinder for "A" series knob sets



Master

(PL-44)

®7IPE LOCK COMPANY

STO

LAMINATED PIN TUMBLER PADLOCKS RCIAL



1-3/4" wide laminated steel body. Brass cylinder, 4 pin tumbler security. Nickelplated locking lever. Hardened steel shackle, diameter 5/16". Clearances: vertical 15/16", 1-1/2", 2-1/2", 5-3/4" horizontal 3/4". 2 brass keys, thousands of changes.

1-3/4" wide body

aster

Keyed Different

1 KD	15/16" vertical clearance.	
1LF KD	1-1/2" vertical clearance.	
1LJ KD	2-1/2" vertical clearance.	
1LN KD	5-3/4" vertical clearance.	
Keyed Alike	9*	
1 KA	15/16" vertical clearance	
1LF KA	1-1/2" vertical clearance.	
1LJ KA	2-1/2" vertical clearance.	
1LN KA	5-3/4" vertical clearance.	
Master Key	ed	
1 MK	15/16" vertical clearance.	
*KEYED ALIKE NUMBERS STOCKED: 1 KA 2001, 2002, 2004, 2006, 2007, 2008, 2012, 2016, 2093, 2094, 2120, 2126, 2174, 2179, 2246, 2314, 2334, 2342, 2359, 2387, 2396, 2402, 2428, 2506, 2692,2769. 1LF KA 2001, 2002, 2402, 2490. 1LJ KA 2002, 2126, 2204, 2359, 2387, 2402, 2506, X2094. 1LN KA 2001, 2530, 2558, X2282. 1 MK (Also stock cut master keys for below) SM19, SM202.		
When you buy from ZIPF LOCK you have access to <u>EVERY</u> MASTER PADLOCK. <u>IF</u> we don't have it in stock we can order it for you and in most		
order it for you and in most		

cases have it shipped direct

to you...QUICKLY !

1-1/2" wide body 1-1/2" wide laminated steel body. Brass cylinder, 4 pin tumbler security. Nickelplated locking lever. Hardened steel shackle, diameter 9/32". Clearances: vertical 3/4", 1-1/2", 2", horizontal 5/8". 2 brass keys, thousands of changes. **Keyed Different** 3 KD 3/4" vertical clearance. **3LF KD** 1-1/2" vertical clearance. 3LH KD 2" vertical clearance. **Keyed Alike*** 3 KA 3/4" vertical clearance 3LF KA 1-1/2" vertical clearance. 3LH KA 2" vertical clearance. Master Keyed 3 MK 3/4" vertical clearance. *KEYED ALIKE NUMBERS STOCKED: 3 KA 0302, 0356, 0405, 0464, 0533, 0536, 0707, 3202, 3210, 3212, 3213, 3217, 3220, 3221, 3232, 3237, 3248, 3252, 3303, 3354, 3369, 3484, 3753, 3779, 3918, A389. 3LF KA 0464, 0536, 3252, 3303, 3369, 3753. **3LH KA** 0851, 0889, 3210, 3752, 3753, 3867. 1-1/2" wide body KEY RETAINING(Same as No. 3 at above) Ensures padlock is not left unlocked

Keved Different **11 KD** 3/4" vertical clearance. 11LF KD 1-1/2" vertical clearance. 11LH KD 2" vertical clearance.



Master's #3 padlock with a hi-tech blue plastic cover!

Quick snap cap minimizes key cylinder jams caused by dust, dirt, and freezing. Hitech thermoplastic cover withstands temperature extremes and sunlight without becoming brittle or cracked. Hardened steel shackle with molded cover.

Stock No.DescriptionBoxed Product—312Keyed Different312 KAKeyed Alike (3409 or 3410)
COMMERCIAL Master
1-3/4" Wide Body 1N KD Keyed Different 1N KA Keyed Alike
1-1/2" Wide Body 3N KD Keyed Different 3N KA Keyed Alike
2" Wide Body 5N KD Keyed Different 5N KA Keyed Alike
Lock bumping — an easy and undetect- able lock picking technique, uses a specially–crafted bump key to open a pin tumbler lock.
BumpStop [®] employs an innovative, patent pending design which prevents the transfer of force from the bump key to the pins — so the lock stays locked.


476 v2 SUPER SPECIAL PRICING AVAILABLE ON ITEMS MARKED WITH - SUPPLIES LIMITED - PLEASE INQUIRE.

(PL-44)

ZIPF LOCK COMPANY

LAMINATED PIN TUMBLER PADLOCKS





2" wide laminated steel body. Brass cylinder, 4 pin tumbler security. Nickel-plated locking lever. Hardened boron alloy shackle, diameter 3/8". Clearances: vertical 1", 1-1/2", 2-1/2", horizontal 15/16". 2 brass keys, thousands of changes.

brass keys, thousands of changes. Keyed Different 5 KD 1" vertical clearance. 5LF KD 1-1/2" vertical clearance. 5LJ KD 2-1/2" vertical clearance. Keyed Alike* **5 KA** 1" vertical clearance 5LF KA 1-1/2" vertical clearance. 5LJ KA 2-1/2" vertical clearance. Master Keyed **5 MK** 1" vertical clearance. *KEYED ALIKE NUMBERS STOCKED: 5 KA A112, A118, A163, A272, A383, A389, A473, A614, A690, A1010. 5I F KA A272, A473, A627, A844. **5LJ KA** A272, A383, A389. 5 MK (Also stock cut master keys for below) SM897



ONE KEY SYSTEM[™] - (UP)

Customers want their padlocks to work with their existing keys. Until now, their options have been limited. They could search for a retailer that stocked their number, factory order the padlocks and wait weeks, or buy padlocks that don't match their keys and add more keys, and confusion, to their key ring.

The **Master Lock One Key System**[™] solves the problem. Now every No. 1, No. 3 or No. 5 padlock your customer buys can be keyed to their existing key (1K keyway), on the spot.

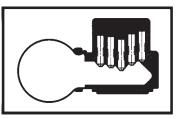
It's easy and convenient. If the customer's key is a Master 1K keyway, in-store customer keying of a Master No. 1, No. 3 or No. 5 padlock can be performed in minutes.

MA-376

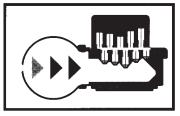
Punch tool to set up the cylinder of an uncoded "UP" padlock with the tap of a hammer.



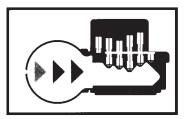
1-1/2" wide body3UP3/4" vertical clearance3UP LF1-1/2" vertical clearance



Insert key into padlock cylinder.



Using the fixture, push the plug into the cylinder to shear the pins.

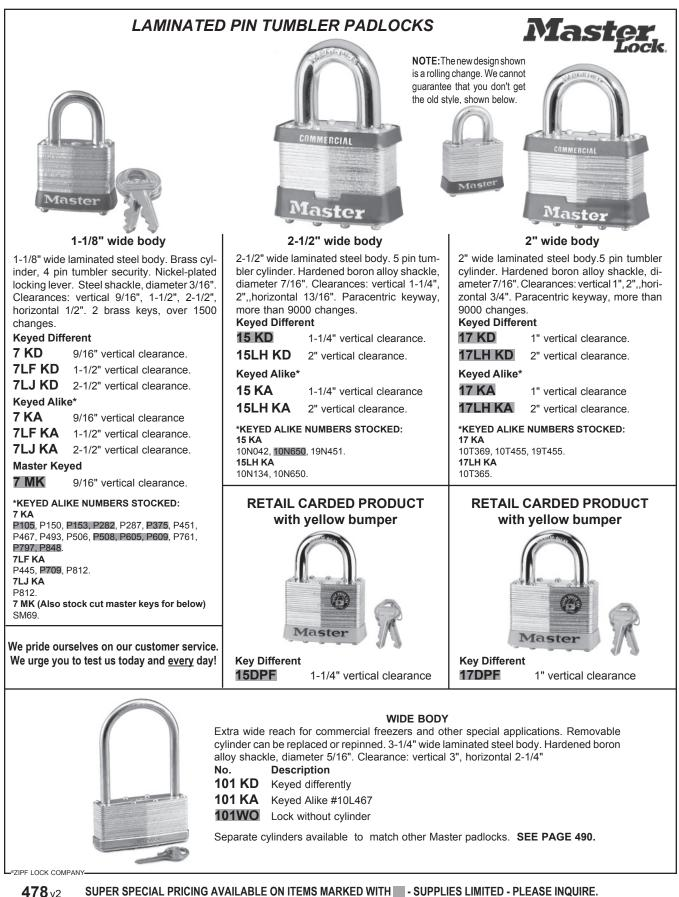


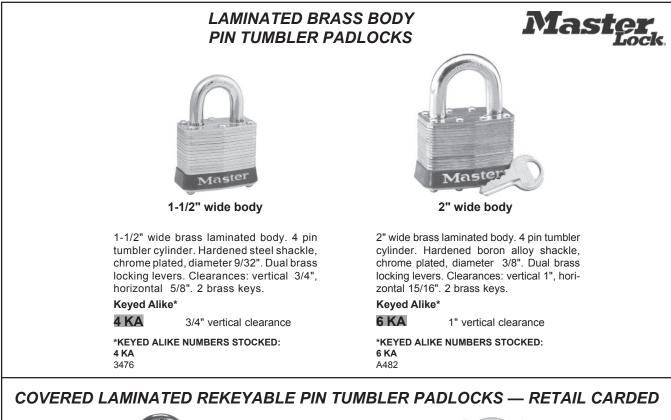
Continue pushing the plug into lock body. Padlock is now custom keyed.

*(Patent Pending)



PRICE LOCK COMPANY







911DPF KD 1-1/8" vertical clearance

Keyed Different

Designed to meet the needs of contractors and small businesses. 2-1/8" wide reinforced laminated steel body. Hardened boron alloy shackle, 5/16" diameter, for maximum cut resistance. Horizontal shackle clearance is 7/8". 5-pin cylinder helps prevent picking. Removable cylinder can be replaced or repinned. Dual ball bearing locking for maximum pry resistance. "FlexFit" keyway cover minimizes jamming. Ideal for outdoor applications. Master 931

Keyed Different 931DPF KD 3/4" vertical clearance

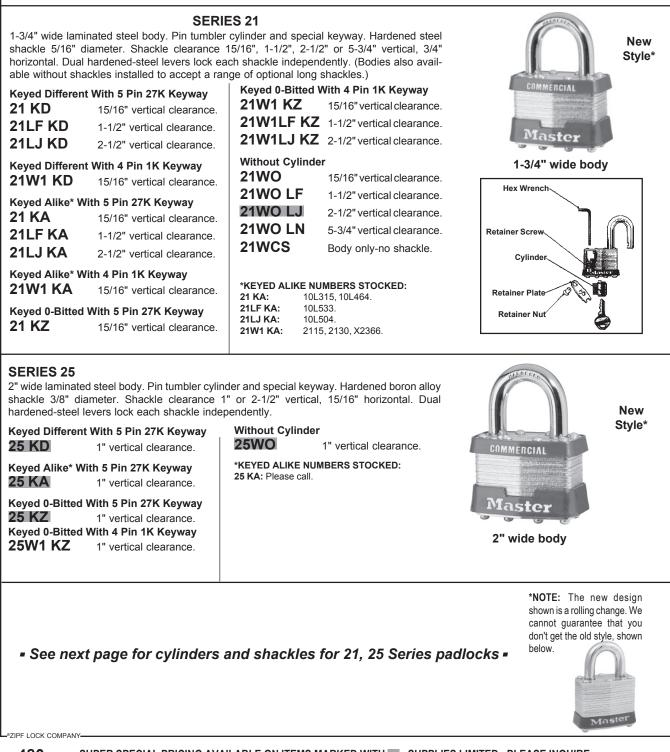
Designed to meet the needs of contractors and small businesses. 2-1/8" wide reinforced laminated steel body for superior strength and weatherability. Solid metal shroud for maximum pry and cut resistance. Hardened boron alloy shackle, 5/16" diameter, for maximum cut resistance. Horizontal shackle clearance is 7/8". 5-pin cylinder helps prevent picking. Removable cylinder can be replaced or repinned. Dual ball bearing locking for maximum pry resistance.



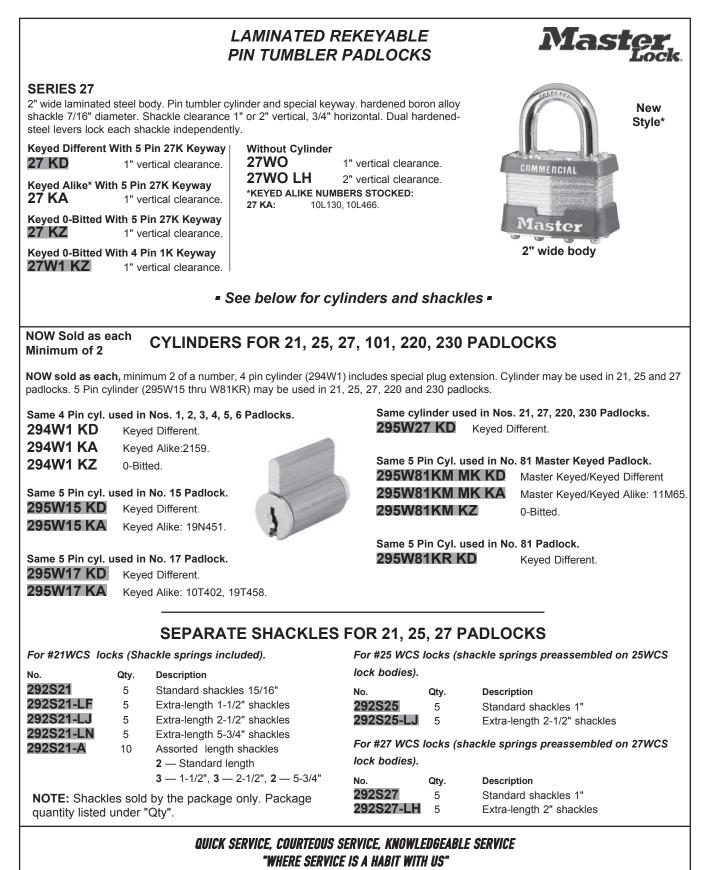
LAMINATED REKEYABLE PIN TUMBLER PADLOCKS



High-security padlocks from Master, offering special removable-cylinder provision. Easy for authorized person to quickly match-up to existing keyed-alike or master-keyed systems, or to change lock cylinder whenever the security of an existing key becomes doubtful due to loss of key, turnover in personnel, etc. Nos. 21, 25 and 27 are also available with separate shackles allowing users to install a variety of shackle lengths in lock bodies on-the-spot, eliminating the need to stock extensive inventories (lock bodies come with shackle retainer plate unclenched; simply add desired shackle and clench the plate to permanently anchor the shackle in the body).

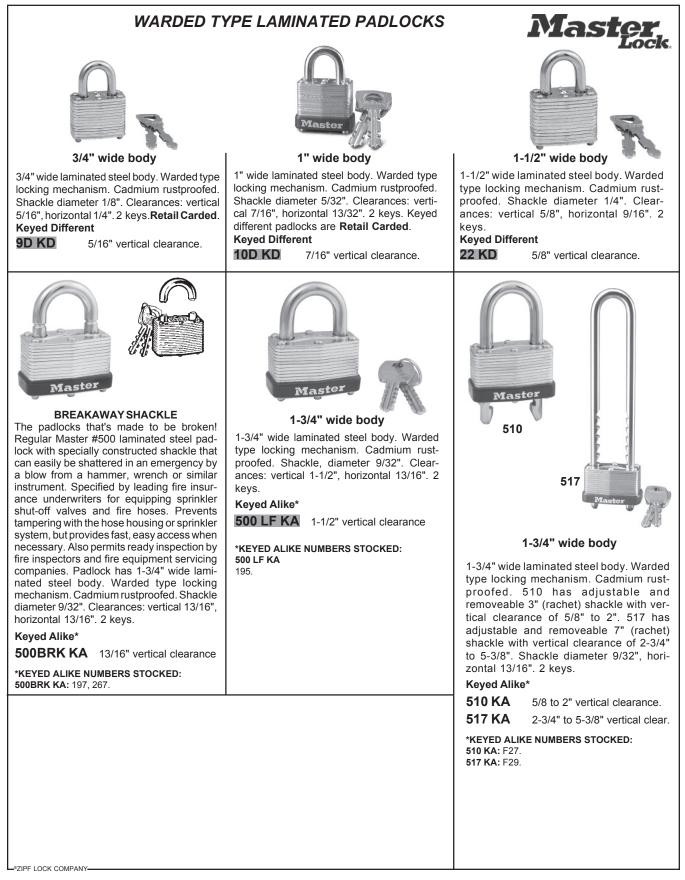


480_{V2} SUPER SPECIAL PRICING AVAILABLE ON ITEMS MARKED WITH - SUPPLIES LIMITED - PLEASE INQUIRE. (PL-44)



(PL-44)

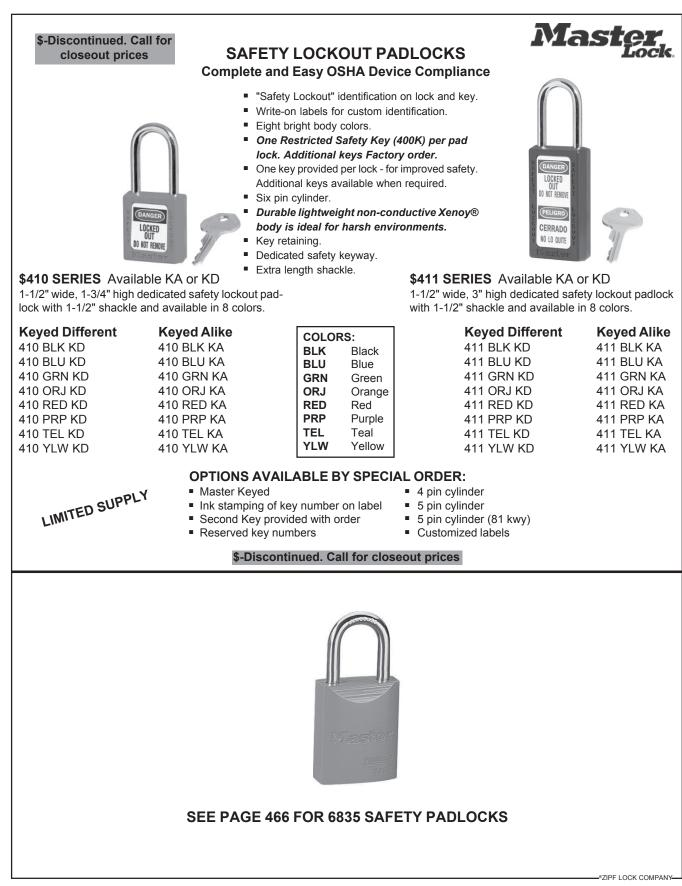
©ZIPE LOCK COMPANY



SUPER SPECIAL PRICING AVAILABLE ON ITEMS MARKED WITH - SUPPLIES LIMITED - PLEASE INQUIRE.

(PL-44)

482 v1



REKEYABLE SOLID STEEL PADLOCKS



PRO SERIES



Excellent security against physical attacks. Heavy case hardened steel body. Hardened steel (7030) and boron alloy (7040-7050) shackles for superior cut resistance. 5-pin tumbler Pro Series provides tens of thousands of key changes. Has W600A cylinder (American Lock keyway)

	Body	Shackle	Horizontal Shackle	Vertical Shackle
Keyed Different	Width	Diameter	Clearance	Clearance
7030 W600KD	1-9/16"	1/4"	25/32"	1-1/16"
7040 W600KD	1-3/4"	5/16"	29/32"	1-3/16"
7050 W600KD	2"	3/8"	29/32"	1-1/2"
Keyed Alike*				
7030 W600KA	1-9/16"	1/4"	25/32"	1-1/16"
7040 W600KA	1-3/4"	5/16"	29/32"	1-3/16"
7050 W600KA	2"	3/8"	29/32"	1-1/2"
*KEYED ALIKE NUMBERS STOCKED: 7030 KA: 44725 7040 KA: 22487				

7030 KA: 44725. **7040 KA:** 22487. **7050 KA:** 22634.

REKEYABLE SOLID STEEL PRO SERIES PADLOCK

Master Pro Series High Security padlock with 2-1/2" wide steel case and 5-pin W6000 removable cylinder. Massive solid steel lock body is hardened for saw and hammer resistance. Replaceable 7/16" dia. hardened BORON alloy shackle. Shackle clearance 1-1/8" or 2" vertical, 7/8" horizontal. Dual hardened steel balls lock each shackle leg independently.



Keyed Different With 5 pin W6000 Keyway6230 KD1-1/8" vertical clearance6230 LH KD2" vertical clearanceKeyed Alike* With 5 pin W6000 Keyway6230 KA1-1/8" vertical clearance6230 LH KA2" vertical clearance6230 LH KA2" vertical clearance6230 LH KA1-1/8" vertical clearance6230 LH KA1-1/8" vertical clearance6230 KZ1-1/8" vertical clearance

Keyed 0-Bitted With 4 pin W1 Keyway 6230W1 KZ 1-1/8" vertical clearance

Keyed 0-Bitted With 5 pin W27 Keyway 6230W27 KZ 1-1/8" vertical clearance

Without Cylinder

6230WO1-1/8" vertical clearance6230WOLH2" vertical clearance

*KEYED ALIKE NUMBERS STOCKED: 6230 KA: 10G127.

2-1/2" wide body

REKEYABLE SOLID STEEL PRO SERIES PADLOCK





Hidden shackle lock and guarded hasp is ideal for vans, trucks, gates and vending. Defeats attempts to pry and cut. Hardened solid steel lock body withstands forcible attacks. Complete with high security 6-pin Pro Series cylinder.

Stock No.	Description
6270 KD	Keyed Different
6270 KA	Keyed Alike (10G377 or 408K377)
770	Hasp for 6270 Series Padlock 7-1/4" x 4-1/2"

REKEYABLE SOLID STEEL PRO SERIES PADLOCK — RETAIL CARDED



High security padlock resist tough abuse. 2-1/2" wide hardened solid steel body. Hardened boron alloy shackle for superior cut resistance. 5-pin tumbler cylinder for added security. Removable cylinder can be replaced or repinned. Industrial grade materials to withstand attacks. Shackle diameter: 7/16". Horizontal shackle clearance: 7/8".

Keyed Different 930DLHPF KD 2" vertical clearance

Lezipf Lock Company

484_{v2} SUPER SPECIAL PRICING AVAILABLE ON ITEMS MARKED WITH - SUPPLIES LIMITED - PLEASE INQUIRE.

SOLID STEEL PRO SERIES PADLOCK — RETAIL CARDED

Chrome plated solid steel body is strong, durable and resists rust and corrosion. Dual ball locking for added protection from prying and hammering. Hardened steel shackle for added protection from cutting and sawing. 5-pin cylinder for maximum pick resistance. **530**: shackle dia.: 9/32", Horizontal shackle clearance: 3/4". **532**: shackle dia.: 3/8", Horizontal shackle clearance: 1"

1-1/2" wide body 530DPF KD

2" wide body 532DPF KD 532DLHPF KD



15/16" vertical clearance 1-1/4" vertical clearance

2" vertical clearance

REKEYABLE SOLID STEEL PRO SERIES PADLOCK — RETAIL CARDED



1-3/4" wide body 991DPF KD

1-3/16" vertical clearance

shackle clearance: 29/32".

Maste

Solid steel body is strong, du-

rable and resists rust and corro-

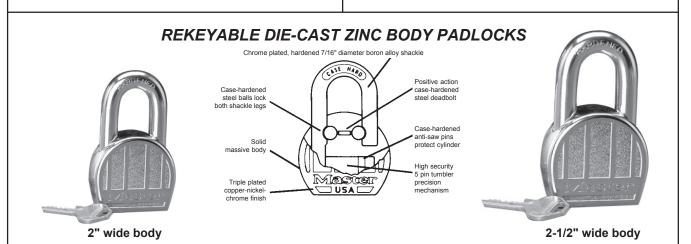
sion. Dual ball locking for added

protection from prying and hammering. Hardened boron alloy

shackle for added protection from

cutting and sawing. 5-pin cylinder for maximum pick resistance.

Shackle dia .: 5/16", Horizontal



Rekeyable round padlock with 2" wide solid body. 5 pin tumbler W27 cylinder. Hardened boron alloy shackle 7/16" diameter. Shackle clearance 1" or 2" vertical, 3/4" horizontal. Dual hardened-steel balls lock each shackle leg independently. Rust resistant. Triple-plated copper-nickel-chrome finish.

Keyed Different

220 KD	1" vertical clearance.	
220LH KD	2" vertical clearance.	
Keyed Alike*		
220 KA	1" vertical clearance.	
Without Cylinder		
220WO	1" vertical clearance.	
*KEYED ALIKE NUMBERS STOCKED: 220 KA: 10L036, 10L566.		

RETAINER SCREW CYLINDER CYLINDER RETAINER

Rekeyable round padlock with 2-1/2" wide solid body. 5 pin tumbler W27 cylinder. Hardened boron alloy shackle 7/16" diameter. Shackle clearance 1" or 2" vertical, 15/16" horizontal. Dual hardened-steel balls lock each shackle leg independently. Rust resistant. Triple-plated copper-nickel-chrome finish.

.

	Keyed Different	
	230 KD	1" vertical clearance.
	230LH KD	2" vertical clearance.
	Keyed Alike*	
	230 KA	1" vertical clearance.
	Without Cylinder	
	230WO	1" vertical clearance.
	*KEYED ALIKE NUMBERS STOCKED: 230 KA: 10L033, 10L134.	
_		

®7IPE LOCK COMPANY

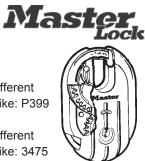
See page 490 for cylinders

TITANIUM SERIES™ SHROUDED PADLOCKS

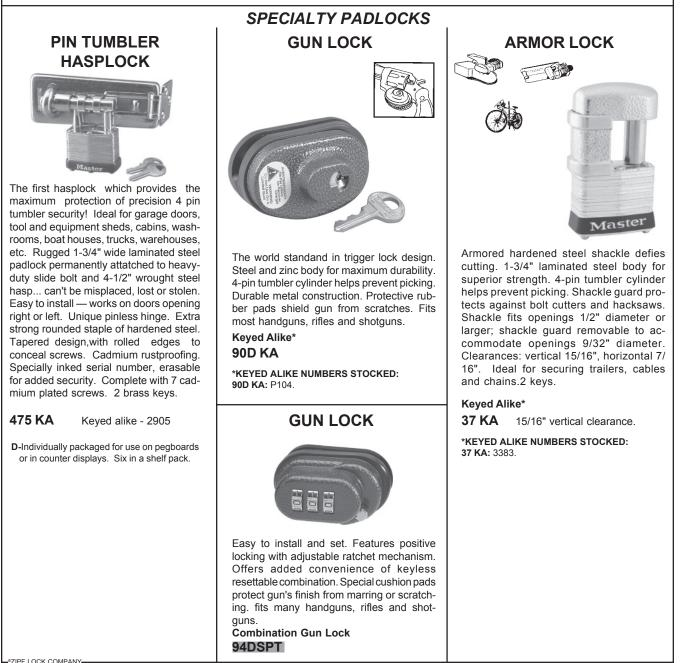
Titanium Series[™] reinforced for High-Tech strength. No rust lifetime guarantee. "Bolt cutter tough" and "crowbar resistant" hardened steel shrouded shackle offers extreme cut and pry resistance. Weather tough[™] patented sliding keyway cover keeps dirt and grime from jamming the locking mechanism. Scratch proof and durable ABS plastic bumper. Key retaining feature ensures padlock is not left unlocked.**185**: Shackle



1-15/16" wide body185DKeyed Different185D KAKeyed Alike: P3992-5/16" wide body187DKeyed Different187D KAKeyed Alike: 3475



diameter: 9/32", Horizontal shackle clearance: 5/8", Vertical shackle clearance: 5/8". **187**: Shackle diameter: 5/16", Horizontal shackle clearance: 3/4", Vertical shackle clearance: 15-16".



486 v1 SUPER SPECIAL PRICING AVAILABLE ON ITEMS MARKED WITH - SUPPLIES LIMITED - PLEASE INQUIRE.

SPECIALTY PADLOCKS





MAXIMUM SECURITY

Fully shielded design minimizes shackle exposure. Key retaining feature ensures padlock is not left unlocked. 2-3/4" wide stainless steel body. Hardened steel shackle, diameter 3/8". Clearances: vertical 3/4", horizontal 3/4". 4-pin cylinder. Double deadbolt locking to guard against pulling. Lifetime guarantee.

Keyed Different

Keyed Alike*

40D KA

*KEYED ALIKE NUMBERS STOCKED: 40DKA: 0313, 0340, 0370, 0452, 0476.



WIDE BODY

Extra wide reach for commercial freezers and other special applications. Removable cylinder can be replaced or repinned. 3-1/4" wide laminated steel body. Hardened boron alloy shackle, diameter 5/16". Clearance: vertical 3", horizontal 2-1/4"

No. Description

- 101 KD Keyed differently
- 101 KA Keyed Alike #10L467

101WO Lock without cylinder

Separate cylinders available to match other Master padlocks. **SEE PAGE 489.**

SOLID RECTANGULAR BRASS TRAILER COUPLER LOCK



605DAT

2-1/4" solid brass coupler lock with anti-sawing pin for maximum protection. Case-hardened steel shackle resists cutting and sawing. Solid brass case resists corrosion. Precision pin tumbler mechanism for superior pick resistance.

UNIVERSAL TRAILER COUPLER LOCK



377DAT

Universal coupler lock fits 1-7/8" and 2" ball diameters of the following coupler brands: Reese®, Fulton, Valley, Attwood®, Putnam, Marvel, Ideal, Acme, Dutton-Lainson and UFP. Easy to install and remove. Resists rust and corrosion. Guards against trailer towaway theft.

CLASS III/IV RECEIVER HITCH LOCK 5/8" PIN & SNAP-ON RECEIVER LOCK



375DAT

5/8" pin fits standard 2" receiver tube. Nickel-plated, hardened steel pin resists corrosion and provides strong cut and shear resistances. The lock body snaps (and locks) onto the receiver pin for fast and trouble-free application. The pin tumbler mechanism offers maximum pick resistance while the solid brass keyway and vinyl cover allows for extended weather protection.

SPARE TIRE LOCKS

262DAT

Spare tire lock, lug not style. Ideal for locking spare tires on RV's, truck, etc.



VZIPF LOCK COMPANY

Sold by the bag (12 per bag)

MISCELLANEOUS



CHAINS

71CS

9" long lightweight zinc plated steel chain with chain holder attached; fits all Master shackle collars which must be ordered separately.

71CH

9" long heavy-duty zinc plated steel chain with chain holder attached. Fits all Master shackle collars EXCEPT 71SC7. Order shackle collars separately.

COLLARS

71SC7

Fits 7/32" diameter shackles and smaller. For Nos. 7, 7LF, 7LJ, 8, 8LF, 105, 105LF.

COLLARS(Con't)

71SC9

Fits 9/32" diameter shackles and smaller. For Nos. 3, 3LF, 3LH, 4, 4LF, 4LH, 11, 500, 500LF, 1500 series, 1525.

71SC10

Fits 5/16" diameter shackles and smaller. For Nos. 1, 1LF, 1LJ, 1LN, 2, 2LF, 2LJ, 21, 21LF, 21LJ, 21LN, 81, 81LF, 81LJ, 81LN, 82, 82LF, 82LJ, 101, 175, 175LH, 2001.

71SC12

Fits 3/8" diameter shackles and smaller. For Nos. 5, 5LF, 5LJ, 6, 6LF, 6LJ, 25, 25LF, 25LJ, 25WO.

COLLARS(Con't)

71SC14

Fits 7/16" diameter shackles and smaller. For Nos. 15, 17, 220, 220LH, 230, 230LH, 27, 27LH.

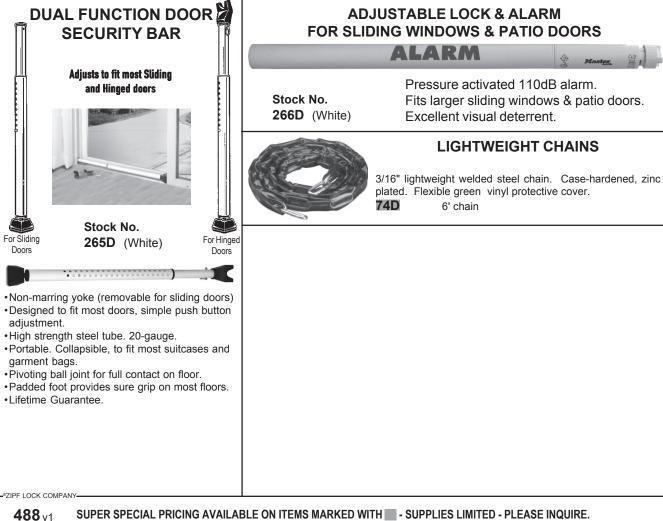
Mast

71TAG

1/2" x 1-3/4" brass tag with ring for attaching to shackle collars listed.



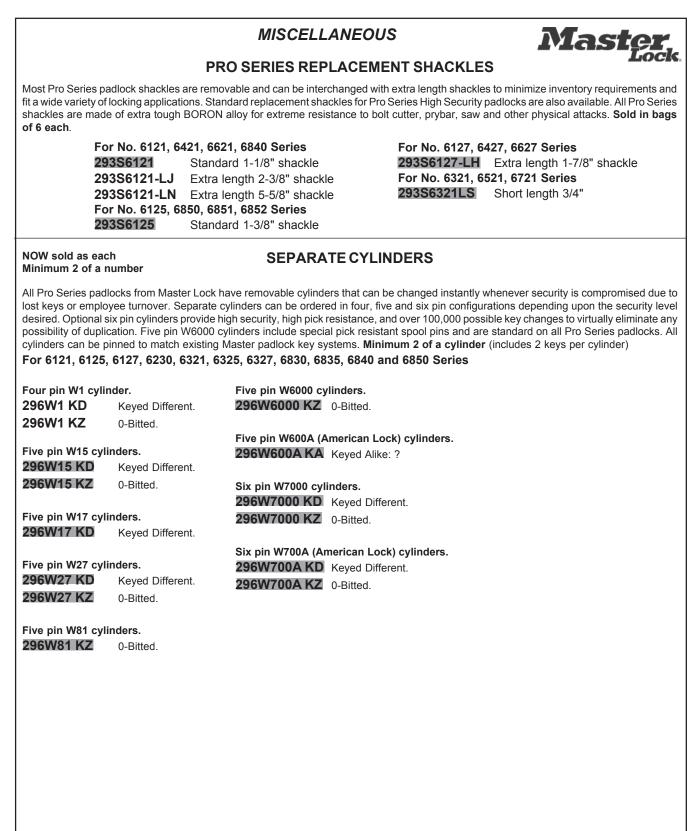
Collars furnished complete with rivets for attaching to shackle.



488 v1 (PL-44)

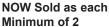
For Slidina

Doors



PRINCE LOCK COMPANY

MISCELLANEOUS



CYLINDERS FOR 21, 25, 27, 101, 220, 230 PADLOCKS

NOW sold as each, minimum 2 of a number, 4 pin cylinder (294W1) includes special plug extension. Cylinder may be used in 21, 25 and 27 padlocks. 5 Pin cylinder (295W15 thru W81KR) may be used in 21, 25, 27, 220 and 230 padlocks.

Same 4 Pin cyl. used in Nos. 1, 2, 3, 4, 5, 6 Padlocks. 294W1 KD Keyed Different.

294W1 KA 294W1 KZ Keyed Alike:2159. 0-Bitted.

Same 5 Pin cyl. used in No. 15 Padlock. 295W15 KD Keyed Different. 295W15 KA Keyed Alike: 19N451.

Same 5 Pin cyl. used in No. 17 Padlock. 295W17 KD Keyed Different. 295W17 KA Keyed Alike: 10T402, 19T458.

Same cylinder used in Nos. 21, 27, 220, 230 Padlocks. 295W27 KD Keyed Different.

Same 5 Pin Cyl. used in No. 81 Master Keyed Padlock. 295W81KM MK KD 295W81KM MK KA 295W81KM KZ 0-Bitted

Master Keyed/Keyed Different Master Keyed/Keyed Alike: 11M65.

Same 5 Pin Cyl. used in No. 81 Padlock. 295W81KR KD Keyed Different.

SEPARATE SHACKLES FOR 21, 25, 27 PADLOCKS

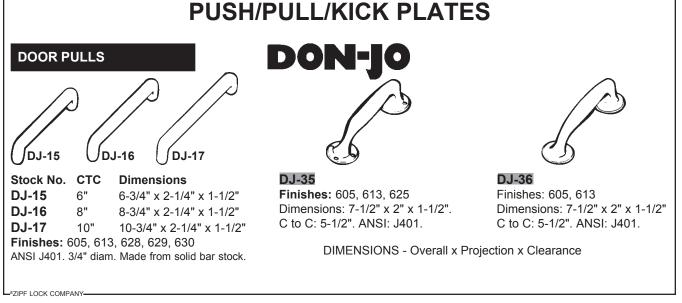
For #21WCS locks (Shackle springs included). Description Qty. No. 292S21 Standard shackles 15/16" 5 292S21-LF Extra-length 1-1/2" shackles 5 292S21-LJ Extra-length 2-1/2" shackles 5 292S21-LN 5 Extra-length 5-3/4" shackles 292S21-A 10 Assorted length shackles 2 — Standard length **3** — 1-1/2", **3** — 2-1/2", **2** — 5-3/4"

For #25 WCS locks (shackle springs preassembled on 25WCS lock bodies).

No. Qty. 292S25 5 292S25-LJ 5

Description Standard shackles 1" Extra-length 2-1/2" shackles

NOTE: Shackles sold by the package only. Package quantity listed under "Qty".



490_{v2} SUPER SPECIAL PRICING AVAILABLE ON ITEMS MARKED WITH - SUPPLIES LIMITED - PLEASE INQUIRE. (PL-44)

