# Central Brass COMPANY

Brecskville, Ohio 44141 Phone: (216) 883-0220 Fax: (440) 526-5745 www.CentralBrass.com

The two-valve shower fitting is made with a cast brass body with replaceable seats (for compression stems only) designed for I.P. union connections. The stem units are all brass with a reinforced rubber packing and rubber seat washer (for compression stems) or ceramic sealing discs (for ceramic units). The stem units can be easily replaced from the front of the fitting without removing the valve body. The handles and escutcheons are zinc die cast with a chrome plated finish. The shower arm is brass with a chrome plated finish, the escutcheon is stainless steel and the shower head is chrome plated plastic. The spout is brass or Zamak (Z suffix) with a chrome plated finish. Direct sweat union sleeves (C suffix).

ASME A112.18.1M Shower Flow Rate 2.5 gpm @ 80 psi

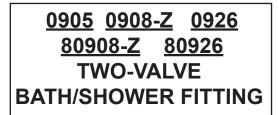
> MODEL NOS. 0905 0908-Z 0926 80908-Z 80926 **TWO-VALVE BATH/SHOWER FITTING**

## <u>8" Centers, Direct Sweat, Compression Stems, Replaceable Seats</u>

- 0905 Series Bath Valve only
- 0908 Series Bath Filler Valve with 1/2- inch IPS Spout
- 0926 Series Shower Valve with Shower Head, Arm & Flange

#### 8" Centers, Direct Sweat, Ceramic Stem Assemblies

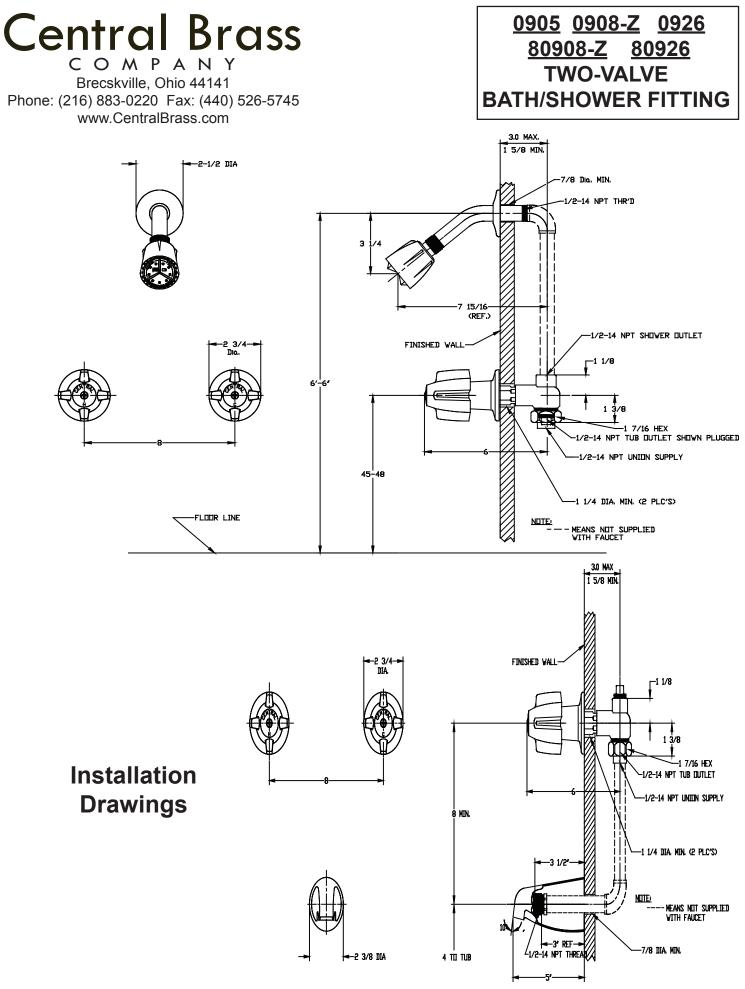
- 80908 Series Bath Valve with 1/2 IPS Spout
- 80926 Series Shower Valve with Shower Head, Arm & Flange









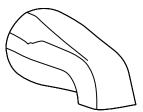




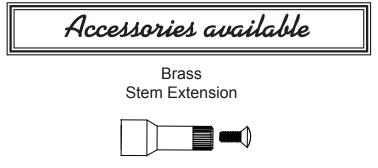
0905 0908-Z 0926 80908-Z 80926 TWO-VALVE BATH/SHOWER FITTING



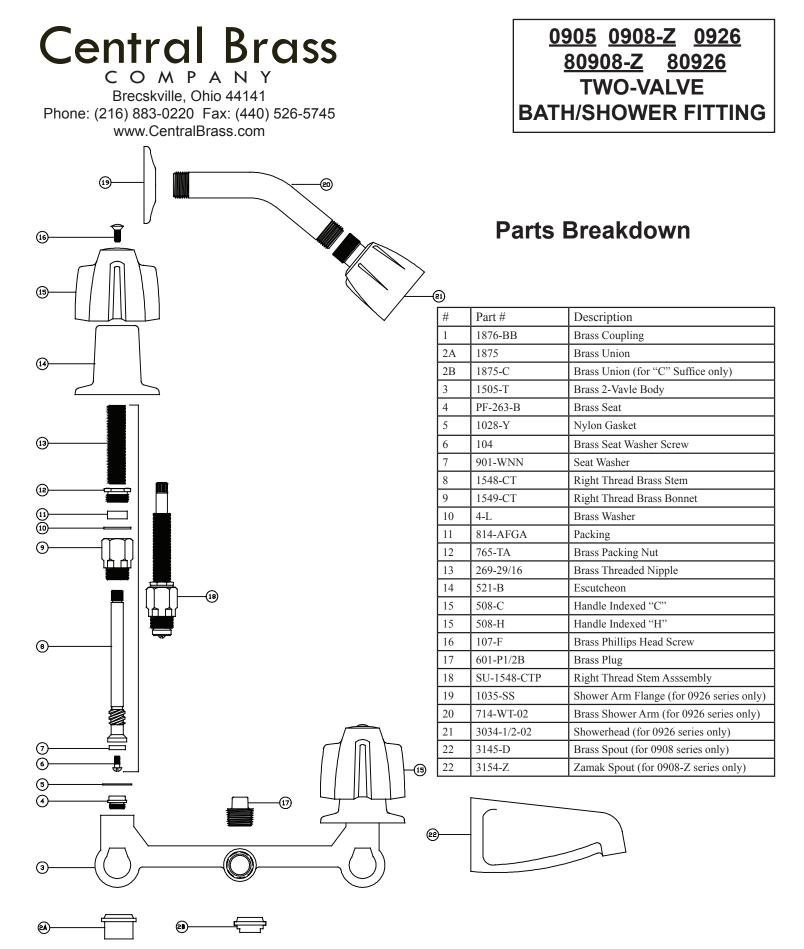
Z - Suffix Zamak Spout



3154-Z



G-1548-ET (Available Separately) Used for thicker wall dimensions



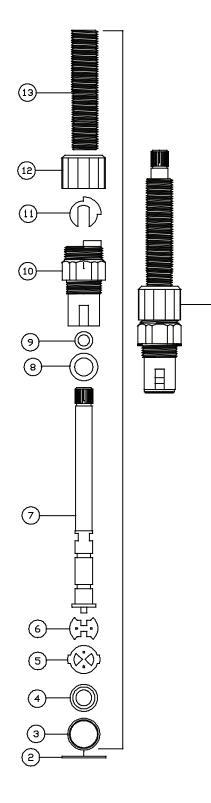
 $(\mathbf{T})$ 

The parts listed in the parts breakdown above may not be offered separately as replacement parts. Please review the Replacement Parts page for the authorized replacement parts that are available for this item.

# Central Brass

Brecskville, Ohio 44141 Phone: (216) 883-0220 Fax: (440) 526-5745 www.CentralBrass.com





(18)

## 80908-Z 80926

### Ceramic Stem Parts replaces compression stem SU-1548-CTP

### Parts Breakdown

#	Part #	Description
2	1028-Y	Nylon Gasket
3	184-A	Celcon Retianer
4	183-A	Rubber Seal
5	182	Ceramic Disc - Lower
6	181	Ceramic Disc - Upper
7	351-S	Brass Stem
8	180	Celcon Washer
9	1038-E14	O-Ring
10	0351-В	Brass Bonnet
11	351-W	Brass Stop Washer
12	351-C	Brass Cap
13	269-29/16	Brass Threaded Nipple
18	SU-351-L	Left Thread Ceramic Disc Cartridge

The parts listed in the parts breakdown above may not be offered separately as replacement parts. Please review the Replacement Parts page for the authorized replacement parts that are available for this item.