

McGuire Manufacturing Co., Inc.

60 Grandview Court Cheshire, Connecticut 06410 (203) 699-1801 Fax (203) 699-1813

customerservice@mcguiremfg.com mcguiremfg.com

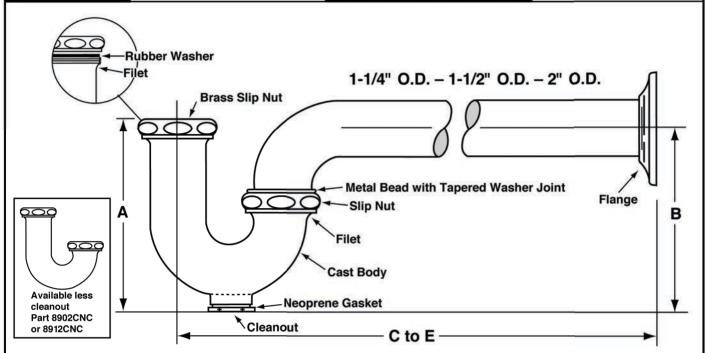
PRODUCT SPECIFICATION

Part No.

8872C, 8902C, 8902CNC, 8912C, 8912CNC, 8903C, 8904C

Cast Body P-Trap
With or Without Cleanout

Job Name: Submittal Number:



PROFESSIONAL LINE

ROUGHING MEASUREMENTS					
NO.	TRAP DIMENSIONS				0
	INLET	OUTLET	Α	В	C to E
8872C	1-1/4"	1-1/4"	4-1/2"	4-1/4"	11-1/2"
8902C	1-1/4"	1-1/2"	5"	5-1/2"	11-1/2"
8902CNC	1-1/4"	1-1/2"	4-5/8"	4-3/4"	11-1/2"
8912C	1-1/2"	1-1/2"	5"	5-1/2"	11-1/2"
8912CNC	1-1/2"	1-1/2"	4-5/8"	4-1/8"	11-1/2"
8903C	1-1/2"	2"	5"	6''	13-3/4"
8904C	2"	2"	5"	6"	13-3/4"

FED SPEC W.W.P. 541
CAST BRASS P TRAP
MINIMUM SEAL 2"



See options and accessories section for details on product variations.

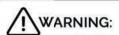
ASME A112.18.2/CSA B125-2

Specifications:

P-Trap shall be chrome plated cast brass body (with, without) cleanout, with 17 gauge seamless tubular wall bend, cast brass slip nuts. Reducing washers shall be used with reducing cast brass nut. With (shallow, deep, bell) (steel, brass) or (forged brass with set screw) flange.

P-Trap shall be McGuire "Classic" Professional Line

Trap shall be certified by CSA or other recognized testing authority. Trap shall bear manufacturer and testing marks.



This product can expose you to chemicals including lead, which is known to the State of California to cause cancer, and birth defects or other reproductive harm. For more information go to www.P65Warnings.ca.gov.



McGuire Manufacturing Co., Inc. 60 Grandview Court

60 Grandview Court Cheshire, Connecticut 06410 (203) 699-1801 Fax (203) 699-1813

customerservice@mcguiremfg.com mcguiremfg.com

PRODUCT SPECIFICATION

Options for P-Traps

Part No.

Job Name:

Submittal Number:

CAST BODY P-TRAP OPTIONS

WALL BEND OPTIONS – Add suffix to part number.

15 - 15" C to E (1-1/4" and 1-1/2" only)

18 - 18" C to E (1-1/4" and 1-1/2" only)

GJ - Ground joint wallbend Custom sizes available.

FLANGE OPTIONS-

Add suffix to part number.

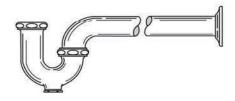
F - Forged Brass, set screw, chrome plated

DF - Deep Flange, (bell type) chrome plated brass

SDF - Deep Flange, (bell type) chrome plated steel

B – Box Flange, chrome plated wrought steel

BF - Box Flange, chrome plated brass



STANDARD FINISH OPTIONS-Add suffix to part number.

C - Polished Chrome

S - Satin Chrome
 Custom finishes available.

Options available for McGuire "Classic" Professional Line only.