

VALVES

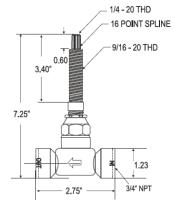
3/4 Inch Shut off Valve 0W29H

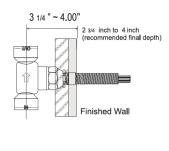


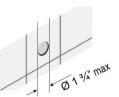


Codes and Standards

- ASME A112.18.1/CSA B125. 1-11
- IAPMO US AND CANADA







ALTMANS RESERVES THE RIGHT TO MODIFY AND CHANGE SPECIFICATIONS AT ANY TIME. PLEASE VERIFY DIMEN-SIONS PRIOR TO INSTALLATION

Features and Benefits

- Brass Construction
- 10-11.5 GPM@45-60 PSI