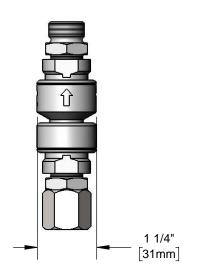
# TAG:

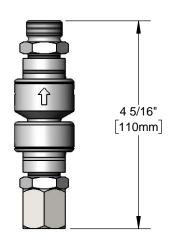
# Atmospheric Backflow Preventer

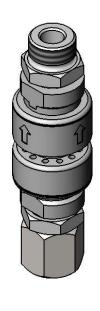
### **Architect/Engineering Specifications:**

In-line continuous pressure dual check vacuum breaker with polished chrome plated brass body, coupling nut with 3/4-14 UN female inlet and adapter with 3/4-14 UN male outlet. Certified to ASME A112.18.1/CSA B125.1, NSF 61-Section 9, NSF 372 and CSA B64.8.

Job Name	
Model Specified	Quantity
Variations Specified	
Date	







#### Features & Benefits:

- In-line 3/8" continuous pressure vacuum breaker w/ polished chrome plated brass body
- Coupling nut w/ 3/4-14 UN female inlet
- Adapter with 3/4-14 UN male outlet
- Design prevents back siphonage and back-flow
- Material: Polished chrome plated brass body and chrome plated fittings

## **Product Compliance:**

- ASME A112.18.1 / CSA B125.1
- NSF 61 Section 9
- NSF 372 (Low Lead Content)
- CSA B64.8 (VB)

Warranty: One Year (Limited)

#### **Performance Data:**

Pressure: 20 - 125 psi
Temperature: 40 °F - 140 °F
Flow Rate: 7.27 GPM @ 60 psi











