

UFT32 Series

Sealed Stainless Steel Float & Thermostatic Steam Trap

(for use with Universal Connectors)

Model	UFT32-4.5, UFT32-10, UFT32-14, UFT32-21, UFT32-32		
Trap	Stainless Steel		
Construction	Stainless Steel		
Connector	1/2". 34". 1"		
Sizes	72 , 74 , 1		
Connector	NPT. SW		
Connections	NP1, 5VV		
Connector	Straight or strainer type (left or right hand)		
Construction	Stainless steel or cast steel		
Connector	SW connections to ANSI B16.11		
Options	Carbon steel		
-	USTSII trap station		

Description

The UFT Series of Traps is an austenitic stainless steel maintenance free sealed ball float steam trap with an integral automatic air venting capability. The UFT is designed for differential steam pressures up to 465 psig. When installed with a suitable pipeline connector the UFT can easily and simply be removed without breaking into the pipeline, thus speeding up trap replacement with minimal system downtime. Pipeline connectors are available with screwed, socket weld and flanged end connections.

The body to cover welded joint complies with ASME Section IX and BS/EN 288

This product fully complies with the requirements of the Escape Pressure Equipment Directive 97/23/EC.

Certification

The product is available with material certification to EN 10204 3.1.B as standard and must be specified at the time of order placement.

Sizes and pipe connections

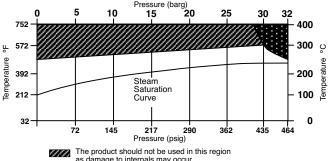
The UFT can be fitted to a variety of different pipeline connectors including: Universal straight connector 1/2", 3/4", 1"

Strainer connector 1/2", 3/4", 1" Standard or Left Hand with Blowdown Valve

Limiting conditions (ISO6552)

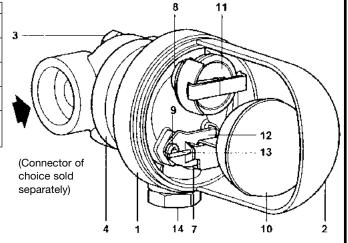
Maximum body design conditions	ANSI/	ASME 300
PMA - Maximum allowable pressure	725 psig	50 barg
TMA - Maximum allowable temperature	752°F	400°C
Designed for a maximum cold	040	C4 5 have
hydraulic test pressure of	948 psig	64.5 barg

Operating range



as damage to internals may occur.

The product must not be used in this region.



Materials

No.	Part	Material	
1	Body	Austenitic stainless	EN 10213-4 1.4308;
		steel 304	ASTM A351 CF8
2	Cover	Austenitic stainless	EN 10213-4 1.4308;
		steel 304	ASTM A351 CF8
3	Connector screws	Steel	ASTM A193 B7
4	Flange	Alloy steel	A322 Gr.4130
5	Inner gasket	Stainless steel/	Spirally wound
		graphite filler	AISI 304 strip
6	Outer gasket	Stainless steel/	Spirally wound
		graphite filler	AISI 304 strip
7	Main valve seat	Stainless steel	BS 970 431 S29
8	Main valve/air vent	Stainless steel	BS 1449 304 S11
	seat gasket		
9	Main valve	Stainless steel	BS 6105 CI A2-70
	assembly screws		
10	Ball float and lever	Stainless steel	BS 1449 304 S16
11	Air vent assembly	Stainless steel	
12	Pivot frame	Stainless steel	BS 1449 304 S16
13	Pivot pin	Stainless steel	
14	Plug	Austenitic stainless	EN 10088-3 1.4301
		steel 304	ASTM A479 304
	<u> </u>		

Options: Consult factory

Bimetal Air Vent (for temperature outside operation range) Fixed Bleed Option (notched seated) for Sulphur recovery pits for continuous bleed where steam locking can occur. Noted by "FB" after pressure notation, i.e. UFT 32-4.5 FB

ΔPMX - Maximum differential pressure

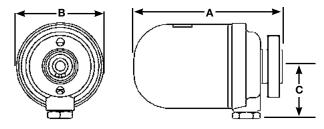
UFT32-4.5	UFT32-10	UFT32-14	UFT32-21	UFT32-32
65 psig	150 psig	203 psig	300 psig	465 psig
4.5 barg	10 barg	14 barg	21 barg	32 barg

Local regulation may restrict the use of this product below the conditions quoted. Limiting conditions refer to standard connections only. TI-P146-02-US 1.19 In the interests of development and improvement of the product, we reserve the right to change the specification.

UFT32 Series

Dimensions/weight approximate in mm and kg

Size	Α	В	С	Weight
UFT32	6.3" 161	3.7" 94	2.2" 57	4.5 lbs 2.02



Safety information, installation and maintenance

For full details see the Installation and Maintenance Instructions (IM-P146-01) supplied with the product.

The UFT can be installed on any pipeline connector, but must be installed in a horizontal plane with the plug (14) downwards.

How to specify

Steam traps shall be sealed ball float traps UFT type suitable for a differential operating pressure of either 65, 150, 203,300 or 465 psig. Traps to be zero maintenance and be connected to a separate pipeline connector by two screws to allow for quick and simple installation/replacement. For example Spirax Sarco UFT32-10 ball float steam trap.

How to order

When ordering a UFT and connector they must be ordered individually as they are supplied as separate components to ease installation. Each UFT is supplied in a protective box complete with inner and outer gasket (securely crimped in place) and two connector screws.

Example: 1 of Spirax Sarco UFT sealed stainless steel ball float steam trap (for use with pipeline connectors).

How to order spares

Always order spare parts by using the description given in the column headed 'Available spares' and state the size, model no. and pressure rating of the trap.

Example: 2 x Connector screws for a Spirax Sarco UFT sealed stainless steel ball float steam trap (for use with pipeline connectors).

Capacities (in accordance with ISO 7842)

Note: Capacities shown are based on discharge at saturation temperature. When discharging sub-cooled condensate the air vent provides extra capacity. Under start-up conditions the thermostatic air vent will be open, and will provide additional condensate capacity to the main valve assembly. This will provide a minimum of 100% increased capacity above the hot condensate figures shown.

UFT32 Series Hot Condensate Capacity #/hr.

Pressure	UFT 32-				
(psig)	4.5	10	14	21	32
10	380	263	183	160	98
25	562	383	275	241	153
50	753	508	374	330	213
65	842	566	420	371	242
100		674	509	451	298
150		796	609	542	362
200			692	617	416
300				741	505
400					624
464					704

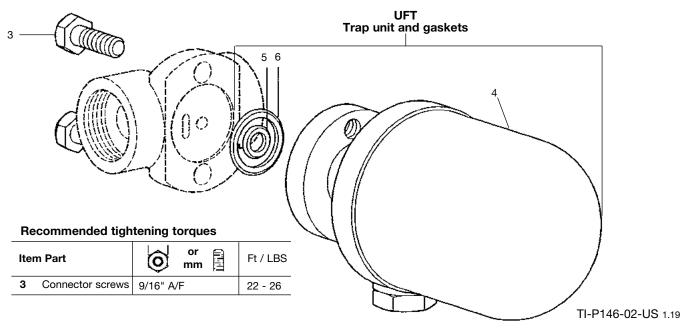
Spare parts

The UFT is a sealed non-maintainable trap unit. No internal spares are available.

The spares that are available are shown in heavy outline. Parts shown in broken lines are not available as spares.

Available spares

Connector screws (x2)	3
Complete UFT trap unit in	clusive of gaskets
and connector screws	3, 4, 5, 6
Connector Gasket Set	5, 6



Spirax Sarco, Inc., 1150 Northpoint Blvd, Blythewood, SC 29016

Telephone: (803) 714-2000 FAX (803) 714-2222

Spirax Sarco, Inc. 2019