



FEATURES & BENEFITS

- Suitable for wall or island applications
- Three fan speeds
- Built-in 'clean filter' reminder light illuminates after 40 hours of operation
- Delayed shut-off tackles lingering odors for up to 10 minutes
- Powerfully quiet[®] ventilation systems

ACCESSORIES (OPTIONAL)

25 ft. Blower Connector Cable - EXTNCB25

For use with the following Inline and Remote Blowers: VTR630P, VTR1030P, VTR1330P, VTI610P, VTI1010P

Custom Hood Liner	LINER30
Remote Control Panel	VCI2REMFS
30" Baffle Filter	BAFFLT30

Roofplates

RFPLT600P - For use with 600 CFM Remote Blower VTR630P

RFPLT1000P - For use with 1000 CFM Remote Blower VTR1030P and 1300 CFM Blower VTR1330P

8" Wall Cap	WC8
10" Wall Cap	WC10
3 1/4 " x 10" Wall Cap	WC310
Roof Jack and Transition	RJ310



Remote Control Panel



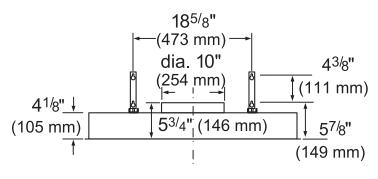
Baffle Filters

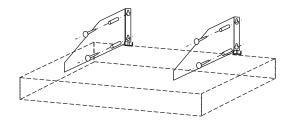
GENERAL PROPERTIES	
Operating Mode	Ducted
Number of Speed Settings	3-Stage
Motor Location	N/A
Number of Lights	2
Bulb Type	Halogen
Total Power of the Lamps (W)	20 W
Damper Included	No
Grease Filter Material	Washable Synthetic
Grease Filter Type	Multilayer Cassette
TECHNICAL DETAILS	
Watts (W)	40 W
Current (A)	15 A
Volts (V)	120 V
Frequency (Hz)	60 Hz
Plug Type	120V-3 Prong
Power Cord / Conduit Length (in)	51 1/8 "
DIMENSIONS & WEIGHT	
DIMENSIONS & WEIGHT Overall Appliance Dimensions (Width of Canopy Included) (HxWxD) (in)	5 3/4 " / 5 3/4 " × 28" × 18 5/8 "
Overall Appliance Dimensions	
Overall Appliance Dimensions (Width of Canopy Included) (HxWxD) (in) Required Distance Above Cooktop/Range	× 18 5/8"
Overall Appliance Dimensions (Width of Canopy Included) (HxWxD) (in) Required Distance Above Cooktop/Range Cooking Surface	x 18 5/8" 30" Electric / 30" Gas
Overall Appliance Dimensions (Width of Canopy Included) (HxWxD) (in) Required Distance Above Cooktop/Range Cooking Surface Diameter of Air Duct (in.) Top	x 18 5/8 " 30" Electric / 30" Gas 10"
Overall Appliance Dimensions (Width of Canopy Included) (HxWxD) (in) Required Distance Above Cooktop/Range Cooking Surface Diameter of Air Duct (in.) Top Net Weight (lbs)	x 18 5/8 " 30" Electric / 30" Gas 10"
Overall Appliance Dimensions (Width of Canopy Included) (HxWxD) (in) Required Distance Above Cooktop/Range Cooking Surface Diameter of Air Duct (in.) Top Net Weight (lbs) ACCESSORIES (REQUIRED)	x 18 5/8 " 30" Electric / 30" Gas 10"
Overall Appliance Dimensions (Width of Canopy Included) (HxWxD) (in) Required Distance Above Cooktop/Range Cooking Surface Diameter of Air Duct (in.) Top Net Weight (lbs) ACCESSORIES (REQUIRED) Blower (Sold Separately) BLOWER OPTIONS Remote Blowers	x 18 5/8 " 30" Electric / 30" Gas 10"
Overall Appliance Dimensions (Width of Canopy Included) (HxWxD) (in) Required Distance Above Cooktop/Range Cooking Surface Diameter of Air Duct (in.) Top Net Weight (lbs) ACCESSORIES (REQUIRED) Blower (Sold Separately) BLOWER OPTIONS	x 18 5/8" 30" Electric / 30" Gas 10" 24 lbs
Overall Appliance Dimensions (Width of Canopy Included) (HxWxD) (in) Required Distance Above Cooktop/Range Cooking Surface Diameter of Air Duct (in.) Top Net Weight (lbs) ACCESSORIES (REQUIRED) Blower (Sold Separately) BLOWER OPTIONS Remote Blowers	x 18 5/8" 30" Electric / 30" Gas 10" 24 lbs VTR630P - 600 CFM
Overall Appliance Dimensions (Width of Canopy Included) (HxWxD) (in) Required Distance Above Cooktop/Range Cooking Surface Diameter of Air Duct (in.) Top Net Weight (lbs) ACCESSORIES (REQUIRED) Blower (Sold Separately) BLOWER OPTIONS Remote Blowers (Mounted to Roof or External Wall) Inline Blowers	x 18 5/8" 30" Electric / 30" Gas 10" 24 lbs VTR630P - 600 CFM VTR1030P - 1000 CFM
Overall Appliance Dimensions (Width of Canopy Included) (HxWxD) (in) Required Distance Above Cooktop/Range Cooking Surface Diameter of Air Duct (in.) Top Net Weight (lbs) ACCESSORIES (REQUIRED) Blower (Sold Separately) BLOWER OPTIONS Remote Blowers (Mounted to Roof or External Wall)	x 18 5/8" 30" Electric / 30" Gas 10" 24 lbs VTR630P - 600 CFM VTR1030P - 1000 CFM VTR1330P - 1300 CFM
Overall Appliance Dimensions (Width of Canopy Included) (HxWxD) (in) Required Distance Above Cooktop/Range Cooking Surface Diameter of Air Duct (in.) Top Net Weight (lbs) ACCESSORIES (REQUIRED) Blower (Sold Separately) BLOWER OPTIONS Remote Blowers (Mounted to Roof or External Wall) Inline Blowers	x 18 5/8" 30" Electric / 30" Gas 10" 24 lbs VTR630P - 600 CFM VTR1030P - 1000 CFM VTR1330P - 1300 CFM VTI610P - 600 CFM
Overall Appliance Dimensions (Width of Canopy Included) (HxWxD) (in) Required Distance Above Cooktop/Range Cooking Surface Diameter of Air Duct (in.) Top Net Weight (lbs) ACCESSORIES (REQUIRED) Blower (Sold Separately) BLOWER OPTIONS Remote Blowers (Mounted to Roof or External Wall) Inline Blowers (Mounted Between Kitchen and External Wall)	x 18 5/8" 30" Electric / 30" Gas 10" 24 lbs VTR630P - 600 CFM VTR1030P - 1000 CFM VTR1330P - 1300 CFM VTI610P - 600 CFM VTI1010P - 1000 CFM

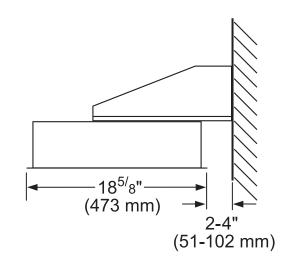
*Inline blower can be used as an integrated solution. Refer to installation for details.



HOOD DIMENSIONS



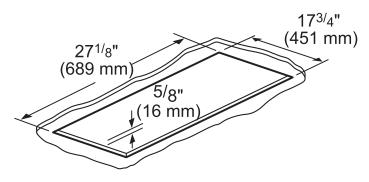




measurements in inches and mm

measurements in inches and mm

CUTOUT FOR INSERT WITHOUT LINER ACCESSORY

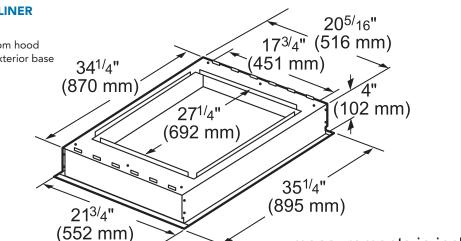




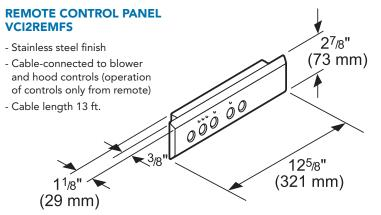
OPTIONAL ACCESSORIES

CUSTOM HOOD LINER LINER30

- Stainless steel custom hood liner protects the exterior base of custom insert



measurements in inches and mm



measurements in inches and mm

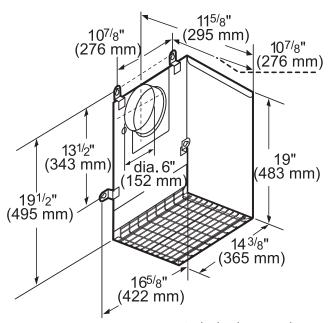
BAFFLE FILTER BAFFLT30 30" WIDE

- Stainless steel finish
- Unique low profile design
- maximizes grease capture
- Dishwasher-safe for easy cleanup

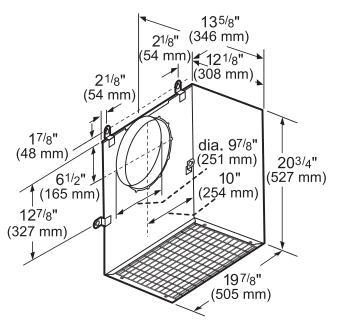


REMOTE BLOWERS (MOUNTED TO ROOF OR EXTERNAL WALL)



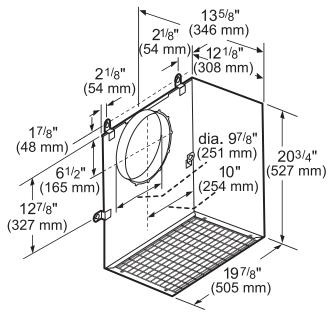


measurements in inches and mm



measurements in inches and mm

VTR1330P-1300 CFM



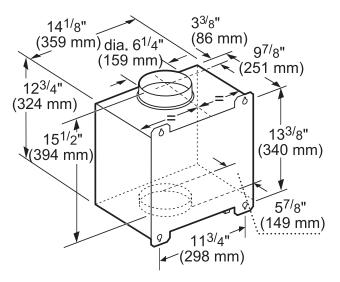
measurements in inches and mm

Page 4 of 6



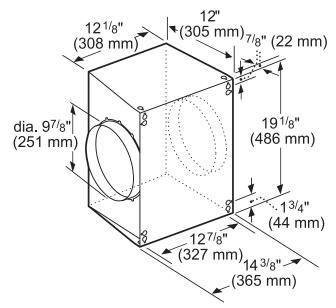
INLINE BLOWERS (MOUNTED BETWEEN KITCHEN AND EXTERNAL WALL)

VTI610P-600 CFM

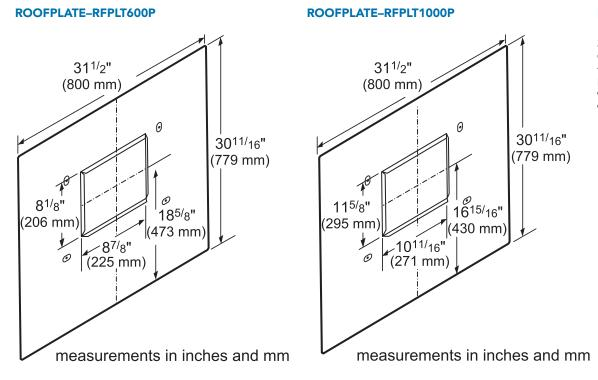


measurements in inches and mm

VTI1010P-1000 CFM



measurements in inches and mm



REMOTE BLOWER ACCESSORIES

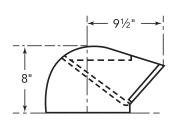
EXTNCB25

25 ft. Blower Connector Cable for use with the following Inline and Remote blowers: VTR630P, VTR1030P, VTR1330P, VTI610P, VTI1010P

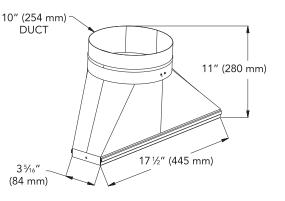


ROOF JACK & TRANSITION

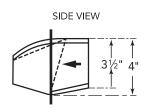
ROOF JACK-RJ310



TRANSITION

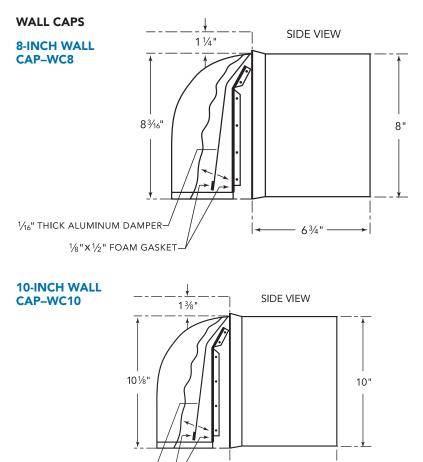


WALL CAP-WC310



FOAM TAPE

90°



1/16" THICK ALUMINUM DAMPER_/

1/8" **x** 1/2" FOAM GASKET-

These warranties give you specific legal rights and you may have other rights that vary from state to state. Full warranty and limited warranty from date of installation. For complete warranty details, refer to your Use & Care manual, or ask your dealer.

Specifications are for planning purposes only. Refer to installation instructions and consult your countertop supplier prior to making counter opening. Consult with a heating and ventilation engineer for your specific ventilation requirements. For the most detailed information, refer to installation instructions accompanying product or write to Thermador indicating the model number. Specifications are correct at time of printing. Thermador reserves the right to change product specifications or design without notice. Some models are certified for use in Canada. Thermador is not responsible for products that are transported from the U.S. for use in Canada.

1 800 735 4328 | USA THERMADOR.COM | CANADA THERMADOR.CA | ©2015 BSH HOME APPLIANCES CORPORATION. ALL RIGHTS RESERVED.

6¾" -