$60 \times 40 \% \times 23$  inches



### **FEATURES**

- Alcove bath
- Integral tiling flange (3T)
- Integral skirt
- 6" wainscot
- Molded toiletry shelves
- Above-floor rough
- Slip-resistant textured bottom
- Center drain
- AcrylX<sup>™</sup> applied acrylic surface
- Lifetime limited warranty

## **OPTIONS**

Designer drain, waste & overflow

## AQUATIC ADVANTAGE

- National distribution
- 6 manufacturing facilities
- Private fleet
- Centralized customer service
- Field support

#### **COLOR OPTIONS**

| Stock | Upgraded                        | Premium                                              |
|-------|---------------------------------|------------------------------------------------------|
| White | Almond<br>Linen/Biscuit<br>Bone | Black<br>Mexican Sand<br>Sand Bar<br>Sterling Silver |







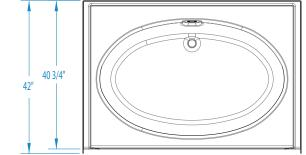
# 2603OTM


60 x 40 % x 23 inches

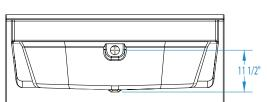




AFR: Allows for above the floor installation of waste, overflow and drainage.







FEATURES Ibs Dimensional Tolerance ± %". Dimensions needed for site preparation should be measured from the unit. Aquatic assumes no responsibility for preparatory work.

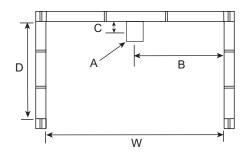
| Model #             | Material | Jets | Motor | Controls | Drain       | Net Wt. | Pkg. Wt. |
|---------------------|----------|------|-------|----------|-------------|---------|----------|
| AFR Soaker #2603OTM | AcrylX™  | -    | -     | -        | Center rear | 74      | 79       |

### **DIMENSIONS**

| Specifications                  | inches      |  |  |
|---------------------------------|-------------|--|--|
| Width: Overall / Net            | 60          |  |  |
| Depth: Overall / Net            | 42 / 40 3/4 |  |  |
| Height: Overall / Net           | 24 ¼ / 23   |  |  |
| Enclosure Opening               | 56          |  |  |
| Skirt Height                    | 17          |  |  |
| Drain Rough-In (from Back Wall) | 2           |  |  |
| Drain Rough-In (from Side Wall) | 30          |  |  |
| Drain: Diameter / Clearance     | 2 / 3       |  |  |

### FRAMING DIMENSIONS inches

| Туре   | <b>D</b><br>Depth | <b>W</b><br>Width | <b>H</b><br>Height | А       | В  | С |
|--------|-------------------|-------------------|--------------------|---------|----|---|
| Alcove | 42                | 60 1/8            | _                  | Box Out | 30 | 2 |



### SUMP DATA

| Top of Drain to<br>Bottom of Overflow | Capacity<br>to Overflow<br>gal | Min. Operating Capacity gal | WIDTH @ centerline |        | DEPTH @ centerline |        |
|---------------------------------------|--------------------------------|-----------------------------|--------------------|--------|--------------------|--------|
|                                       |                                |                             | Тор                | Bottom | Тор                | Bottom |
| 9 1/8                                 | 46                             | -                           | 52 <b>½</b>        | 44 3/4 | 33                 | 25     |