

Sensor Activated

Electronic Pedestal Faucet



Description

Sensor Activated, Electronic, Pedestal Hand Washing Faucet for tempered or hot/cold water operation.

Models

□ SF-2100 Series 6 VDC Plug-in Transformer Powered with Battery Backup Battery Powered

Flow Rate

0.5 gpm/1.9 Lpm Max Flow Spray Head

Specifications

ADA Compliant, Sensor Activated, 6 VDC, Chrome Plated Brass, Pedestal Hand Washing Faucet with the following features:

- Splash-proof Circuit Control Module
- Adjustable Infrared Sensor Range
- 36" (914 mm) Long Sensor Cable
- 24" (610 mm) Long Flex Hose
- Filtered Solenoid Valve with serviceable Strainer Filter
- Bak-Chek[®] Tee for Hot/Cold Supply
- 6 VDC Plug-in Transformer (Model SF-2100 only)
- Non-aerated Spray Head
- Includes Four (4) AA-size Batteries
- Includes appropriate Mounting Hardware
- Trim Plate Kit for 4" (102 mm) Centerset Sink
- Variations (add suffix to Model Number for inclusion with Faucet)
 - Trim Plate (specify one)
 - 4" Trim Plate for 4" Centerset Sink
 - 8" Trim Plate for 8" Centerset Sink
 - Temperature Mixing Valves
 BDM MIX-60-A Below Deck Mechanical Mixing Valve
- Accessories (specify separately)

Standard Outlet

- □ SFP-13
 0.5 gpm/1.9 Lpm Spray Head

 □ SFP-23
 2.2 gpm/8.3 Lpm Aerator
- Vandal Resistant Outlet
 EAF-15 0.5 gpm/1.9 Vandal Resistant Spray Head
 - SFP-24 2.2 gpm/8.3 Lpm Vandal Resistant Aerator
- Faucet Extension Kit
- SFP-30-A Faucet Extension Kit

 Transformers 	
SFP-6	120 VAC/6 VDC Plug-in Transformer
□ SFP-20	240 VAC/6 VDC Type G Rectangular (UK) Plug-in Transformer
□ SFP-25	240 VAC/6 VDC Type C Round Pin (Euro) Plug-in Transformer
□ SFP-26	240 VAC/6 VDC Type A Flat Blade (Asia) Plug-in Transformer
SFP-35-A	Gang Transformer Kit, includes 1 Plug-in Gang Transformer, 5 Splitter Cables and 1 Extension Cable
SFP-36	71" (1800 mm) 120 VAC/6 VDC Plug-in Gang Transformer
SFP-38	51" (1300 mm) Splitter Cable
□ SFP-37	51" (1300 mm) Extension Cable



ADA Compliant

Automatic

The Sloan SF-2100 and SF-2150 Electronic Pedestal Hand Washing Faucets operate by means of an infrared sensor. When the user enters the sensor's effective range, the Solenoid activates the water flow. Tempered water flows from the Faucet until the user steps away. The Faucet then automatically shuts off.

Hygienic

The ultimate in sanitary protection — there are no handles to turn or buttons to push. Helps to control the spread of infectious diseases.

Economical

Automatic operation provides water usage savings over other faucet devices. Reduces maintenance and operation costs.

Warranty

1 year (limited)

Compliant to:

ASME A112.18.1 and CSA B125.1

Listed by I.A.P.M.O.	® Certified		
This space for Architect/Engineer approval			
Job Name	Date		
Model Specified	Quantity		
Variations Specified			
Customer/Wholesaler			
Contractor			
Architect			

The information contained in this document is subject to change without notice.



Description

Sensor Activated, Electronic, Pedestal Hand Washing Faucet for tempered or hot/cold water operation.

Models

□ SF-2100 Series 6 VDC Plug-in Transformer Powered with Battery Backup □ SF-2150 Series Battery Powered

Flow Rate

0.5 gpm/1.9 Lpm Max Flow Spray Head

ELECTRICAL SPECIFICATIONS

- Control Circuit
 6 VDC Input/Output
- Solenoid Valve 6 VDC, Serviceable Strai

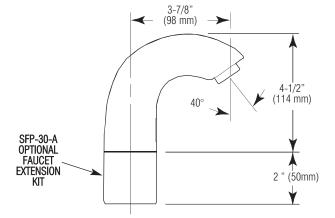
Transformer
 6 VDC Plug-in (Model 2100 only)

► Battery Life Four (4) Alkaline AA Batteries 2 years at 8,000 cycles/month

OPERATION

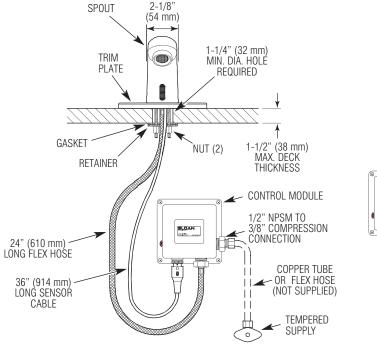
1. When a user's hands enter the sensing range, water flows from the spout. Serviceable Strainer, 3/8" Compression Inlet, 1/2" NPSM Outlet Sensor Range

Nominal: 4" - 7" (102 mm - 178 mm)

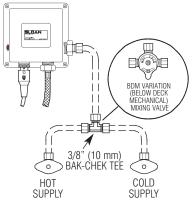


2. When hands are removed, the water flow stops.

ROUGH-IN DIMENSIONS



HOT AND COLD WATER SUPPLY APPLICATIONS (SPECIFY IN MODEL VARIATION)



SLOAN VALVE COMPANY • 10500 SEYMOUR AVENUE • FRANKLIN PARK, IL 60131

Phone: 1-800-982-5839 or 1-847-671-4300 • Fax: 1-800-447-8329 or 1-847-671-4380 • www.sloanvalve.com