### TWO-PIECE ELONGATED TOILET

SKU: 948429



#### **CONTENTS**

10" ROUGH-IN TOILET	 PAGE 2
12" ROUGH-IN TOILET	 PAGE 3
12" ROUGH-IN ECO CLEAN	 PAGE 4
14" ROUGH-IN TOILET	 PAGE 5

#### **FEATURES**

Visible trapway.

Toilet with a standard seat meets ADA requirements when installed according to ADA guidelines.

Toilet is compatible with Eubanks bidet seat.

EcoClean option: features a rimless bowl that uses a powerful, horizontal-swirling flush to thoroughly rinse itself after each use, lessening waste buildup to make cleaning more efficient.

Bradenton Two-Piece Elongated Toilet Measurements:

10" Rough-In: 27" W X 30-5/8" H.

12" Rough-In: 28" W X 30-3/4" H.

12" Rough-In EcoClean: 28-3/4" W X 30-3/4" H.

14" Rough-In: 30-1/4" W 30-3/4" H.

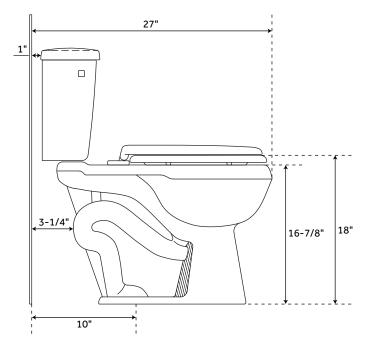
### **SIGNATURE HARDWARE Lifetime Warranty**

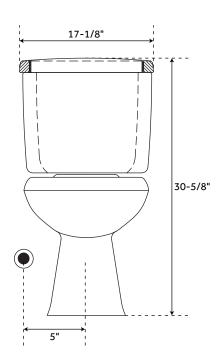
See website for detailed warranty information.

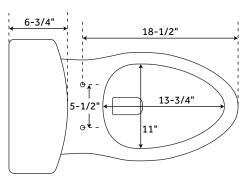
REVISED 01/17/2020

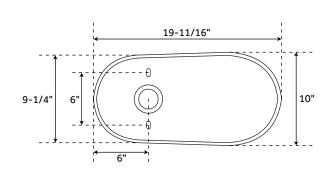
### TWO-PIECE ELONGATED TOILET - 10" ROUGH-IN

SKU: 948429









#### **FEATURES**

Product Finish: White Bowl Shape: Elongate Rough In: 10" Length: 17-1/8" Width: 27" Height: 30-5/8" Bowl Height: 16-7/8" Gallons Per Flush: 1.28 Hardware Finish: Chrome Seat Included: Yes

#### **CODES/STANDARDS**

cUPC
ASME A112.19.2/CSA B45.1
ADA Compliant (when installed
according to ADA standards)
WaterSense
CEC Listed

Massachusetts Accepted



## SIGNATURE HARDWARE LIFETIME WARRANTY

See website for warranty information



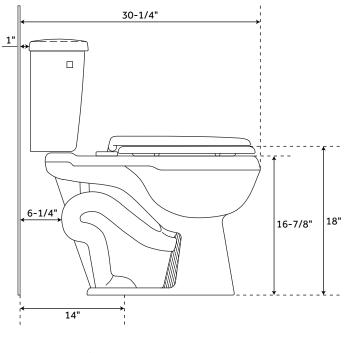
PAGE 2 CODE: SHBD250WH/SHBD210WH

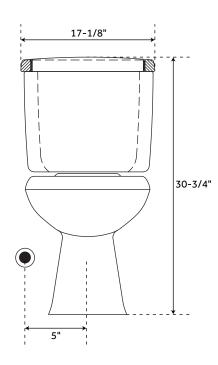
All dimensions and specifications are nominal and may vary. Use actual products for accuracy in critical situations.

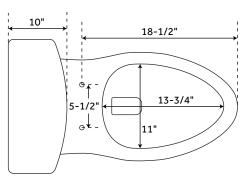


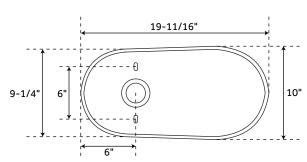
### TWO-PIECE ELONGATED TOILET - 14" ROUGH-IN

SKU: 948429









#### **FEATURES**

Product Finish: White Bowl Shape: Elongate Rough In: 14" Length: 17-1/8" Width: 30-1/4" Height: 30-3/4" Bowl Height: 16-7/8" Gallons Per Flush: 1.28 Hardware Finish: Chrome Seat Included: Yes

#### **CODES/STANDARDS**

cUPC
ASME A112.19.2/CSA B45.1
ADA Compliant (when installed
according to ADA standards)
WaterSense
CEC Listed
Massachusetts Accepted



## SIGNATURE HARDWARE LIFETIME WARRANTY

See website for warranty information



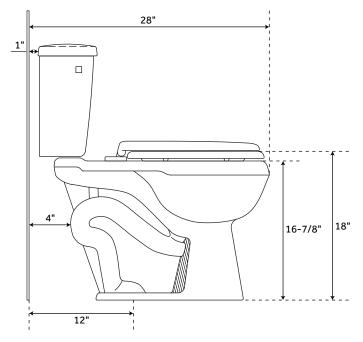
PAGE 5 CODE: SHBD250WH/SHBD214WH

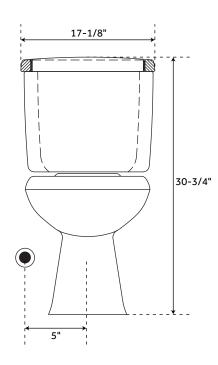
All dimensions and specifications are nominal and may vary. Use actual products for accuracy in critical situations.

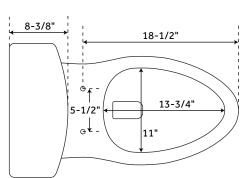


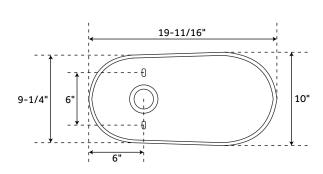
### TWO-PIECE ELONGATED TOILET - 12" ROUGH-IN

SKU: 948429









#### **FEATURES**

Material: Porcelain Bowl Shape: Elongate Rough In: 12" Length: 17-1/8" Width: 28" Height: 30-3/4" Bowl Height: 16-7/8" Gallons Per Flush: 1.28 Hardware Finish: Chrome Seat Included: Yes

#### **CODES/STANDARDS**

Left Hand Tank: cUPC

ASME A112.19.2/CSA B45.1 ADA Compliant (when installed

according to ADA standards)

WaterSense CEC Listed

Massachusetts Accepted

Right Hand Tank: cUPC

ASME A112.19.2/CSA B45.1 ADA Compliant (when installed

according to ADA standards)

WaterSense





## SIGNATURE HARDWARE LIFETIME WARRANTY

See website for warranty information



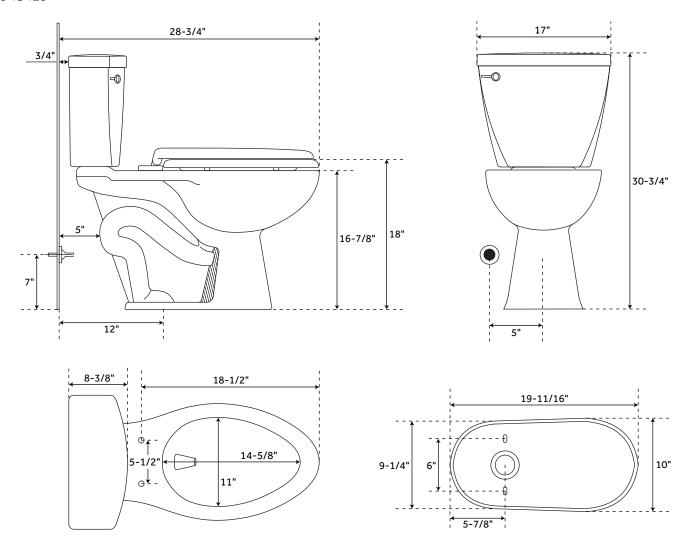
PAGE 3 CODE: SHBD250BS/SHBD200BS/SHBD250WH SHBD200WH/SHBD200RWH

 $All \ dimensions \ and \ specifications \ are \ nominal \ and \ may \ vary. \ Use \ actual \ products \ for \ accuracy \ in \ critical \ situations.$ 



### TWO-PIECE ELONGATED TOILET - ECOCLEAN - 12" ROUGH-IN

SKU: 948429



### **FEATURES**

Product Finish: White Material: Porcelain Bowl Shape: Elongated Rough In: 12" Length: 17" Width: 28-3/4" Height: 30-3/4" Bowl Height: 16-7/8" Gallons Per Flush: 1.28

Hardware Finish: Chrome Seat Included: Yes

#### **CODES/STANDARDS**

cUPC ASME A112.19.2/CSA B45.1 ADA Compliant (when installed according to ADA standards)

## SIGNATURE HARDWARE LIFETIME WARRANTY

See website for warranty information



PAGE 4 CODE: SHBD250ECWH/SHBD200RWH SHBD200WH



All dimensions and specifications are nominal and may vary. Use actual products for accuracy in critical situations.

