

29132 Avenue Paine, Valencia, CA 91355 Phone (661) 775-0686 • Fax (661) 775-0668 hydro@hydrosystem.com • www.hydrosystem.com


Savannah

Soft, supple curves are the outstanding feature of the Savannah. Large enough for two, the molded armrests make this tub a welcome retreat for those who want to pamper themselves. The Savannah has six fully recessed swirling back jets

Available Sizes:

66"L x 44"W x 23¾"D 80 Gallons

74"L x 44"W x 23¾"D 95 Gallons



Acrylic Tub – construction features

Acrylic models finished in 1/8" thick layer of deep lustrous acrylic.

Extra thick reinforced fiberglass. Pre-wired pump on pump platform (standard pump location only) Integral E-Z Level platform facilitates installation.

Non-skid bottom.

PVC Systems – include:

4 Fully directional adjustable PVC jets
6 Swirling PVC jets
Anti-vortex safety suction.
Color matched system trim
HydrOzone ozone sanitation system
Rigid PVC piping
Self draining pump and system
Soft Touch electronic on/off control with 30-min. integral timer
2.25 HP Single Speed Pump
Cable waste & overflow

Hydro Systems – Options:

- Available as Tub only, Thermal Air, Whirlpool or Combo Microban Antibacterial Protection Extra High Density Fiberglass Available less jet recess (TO; TAS) Waterfall Fill Spout (recirculating option available) Custom jet and pump locations Plated Metallic finish Additional directional Jets Swirling, Rotating, or Jumbo Jets Micro Therapy Jet Integral Waste & Overflow 1.5 HP Variable Speed Pump (digital temperature display optional) Electronic low water protection In-line Heater Chromatherapy-LED Lighting System Chromatherapy-LED Mini Spotlights Mood Light
- Grab Bars Back Masseuse Neck Masseuse Pillow Hydro Fragrance Hydro Fusion Hydro Coat Hydro Express quick ship

Approvals & Listings

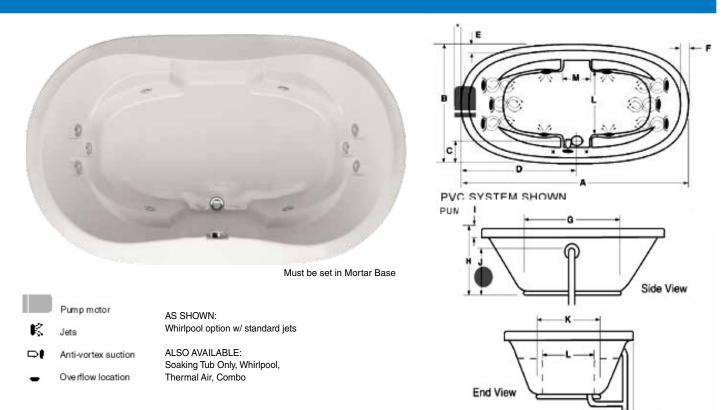
Commonwealth of Massachusetts UPC & USPC - US & Canada



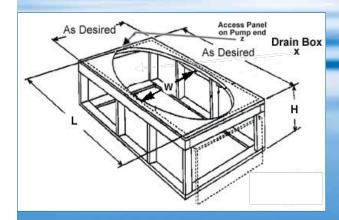




Savannah



Model	GC	AC	Α	В	С	D	Е	F	G	Н	I	J	Κ	L	М	Ν	Jet	Pump	Wat.Cap.
6644	N/A		65¾"	43½"	9"	327⁄8"	5½"	3½"	42"	23¾"	1¾"	21¼"	30"	24"	13"	3½"	4 Std/ 6 Swl'g	2.25	80 gal.
7444	N/A		73¾"	431⁄2"	9"	367⁄8"	5½"	3½"	50"	23¾"	1¾"	21¼"	30"	24"	19½"	31⁄2"	4 Std/ Swl'g	2.25	95 gal.
Amp	Volt	Bre	aker	Dedicated Service															
13.5	120	20	amp	GFCI Protected															



		Island Drop-In								
-	Model	(L)ength	(W)idth	(H)eigth Finish						
	6644	63¾"	41½"	23"						
	7444	71¾"	41½"	23"						

Disclaimer: Certain options or altering the pump/blower location may cause the pump/blower to extend beyond the tub decking.

For cutout dimensions wait for unit to arrive.

All specifications subject to change without notice.