


# HydroVantage™ ZGEN Series

Automatic Sensor-Operated, HydroGenerator Flushometer

Installation, Operation, Maintenance, and Parts Manual Patented and Patents Pending



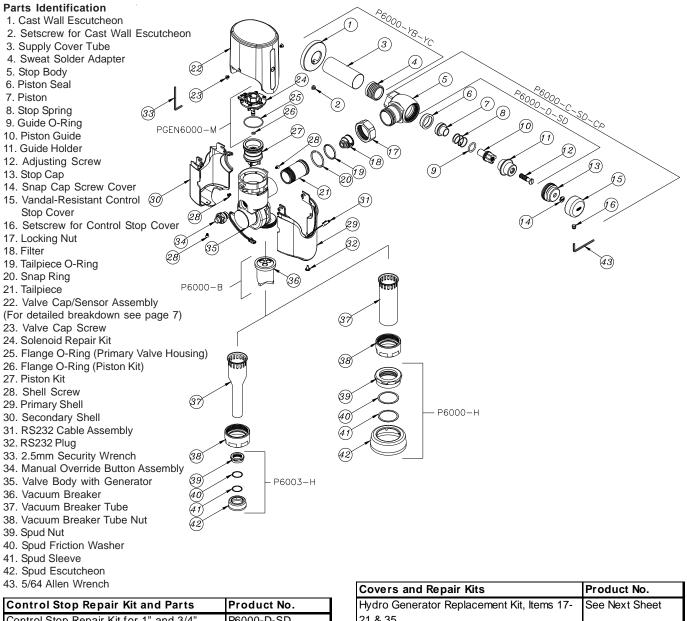
#### LIMITED WARRANTY

All goods sold hereunder are warranted to be free from defects in material and factory workmanship for a period of five years from the date of purchase. Decorative finishes warranted for one year. We will replace at no costs goods that prove defective provided we are notified in writing of such defect and the goods are returned to us prepaid at Sanford, NC, with evidence that they have been properly maintained and used in accordance with instructions. We shall not be responsible for any labor charges or any loss, injury or damages whatsoever, including incidental or consequential damages. The sole and exclusive remedy shall be limited to the replacement of the defective goods. Before installation and use, the purchaser shall determine the suitability of the product for his intended use and the purchaser assumes all risk and liability whatever in connection therewith. Where permitted by law, the implied warranty of merchantability is expressly excluded. If the products sold hereunder are "consumer products," the implied warranty of merchantability is limited to a period of three years and shall be limited solely to the replacement of the defective goods. All weights stated in our catalogs and lists are approximate and are not guaranteed.

Customer service Phone Number: 1-800-997-3876



## ZGEN6200EV HydroVantage Valve



Control Stop Repair Kit for 1" and 3/4",	r Kit for 1" and 3/4", P6000-D-SD		
Includes Items 6-12			
Seal Seat for 1" and 3/4", Includes Item 6	P6000-D42		
Sw eat Solder Adapter, Includes Item 4	P6000-YBA		
Repair Parts	Product No.		
Repair Parts Filter Replacement, Item 18	Product No. See Next Sheet		

Vandal Resistant Valve Cap Screws, Items

23 & 33

Interface Cable, 31 & 32

Hydro Generator Replacement Kit, Items 17-	See Next Sheet	
21 & 35		
Valve Cap, Items 23, 33 & 51	PGEN6200-L	
Low er Body Housing Replacement Kit, Items	PGEN6200-HSA	
23,28-33		
Push Button Replacement Kit, Item 34	PGEN6200-MOB	
Vacuum Breaker Tube Nut for	PGEN6200-AA-CP	
HydroVantage, Item 38		
Solenoid and Valve Kits	Product No.	
Solenoid Replacement Kit, Items 24-26	PGEN6200-M	
Solenoid O-Rings, Includes Items 25-26	PGEN6200-M-RING	
Piston Replacement Kit, Item 27	See Next Sheet	
-		

ZURN INDUSTRIES, LLC. ♦ COMMERCIAL BRASS OPERATION ♦ 5900 ELWIN BUCHANAN DRIVE ♦ SANFORD NC 27330 Phone: 1-800-997-3876 ♦ Fax: 919-775-3541 ♦ World Wide Web: www.zurn.com In Canada: ZURN INDUSTRIES LIMITED ♦ 3544 Nashua Drive ♦ Mississauga, Ontario L4V1L2 ♦ Phone: 905-405-8272 Fax: 905-405-1292

PGEN6200-L-S

PGEN6200-IC

### WARNING!

Replacement parts must be matched to the original flow volume of the valve. The flow volume of the valve is designated on the label located on the underside of the tailpiece (connection to control stop). Mismatching of components will cause **SEVERE PERMANENT DAMAGE** to the valve and will void the warranty

Hydro Generator Replacement Kit (1.6 and 1.28 GPF)	Items 17-21 & 35	PGEN6200-GEN
Hydro Generator Replacement Kit (1.0 and 0.5 GPF)	Items 17-21 & 35	PGEN6203-GEN
Hydro Generator Replacement Kit (0.25 & 0.125 GPF)	Items 17-21 & 35	PGEN6203-GEN-LF
Sensor Assembly (1.6 and 1.28 GPF)	Item 50	PGEN6200-SR
Sensor Assembly (Urinal)	Item 50	PGEN6203-SR

	1.6 and 1.28 (Closet)	1.0 and 0.5 (Urinal)	0.25 and 0.125 (Urinal)	
	PGEN6200-EC (Item 27)	PGEN6203-EU (Item 27)	PGEN6203-EU-LF (Item 27)	
КІТ	White Body	White Body	Black Body	
	White Nut	Black Nut	Blue Nut	
	PGEN6200-FA (Item 18)	PGEN6203-FA (Item 18)	PGEN6203-FA-LF (Item 18)	
FILTER	Clear	Black	Black with Integral Flow Regulator	

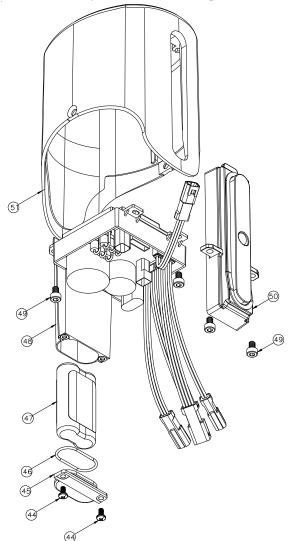


## **ZGEN6200EV HydroVantage Electronics**

#### Parts Identification

44. Battery Door Screws

- 45. Battery Door
- 46. Battery Door O-ring
- 47. Battery Pack (Return envelope &
- recycling included.)
- 48. Electronics Assembly
- 49. Screw
- 50. Sensor Assembly
- 51. Valve Cap



#### Warning!

Replacement parts must be matched to the original flow volume of the valve. The flow volume of the valve is designated on the label located on the underside of the tailpiece (connection to control stop.) Mismatching of components will cause **SEVERE PERMANENT DAMAGE** to the valve and will void the warranty.

Sensor Replacement Parts	Product No.	<b>Bectronics Replacement Parts</b>	Product No.
Sensor Assembly, Item 50	See Previous Sheet	1.6 gpf Electronics Assembly, Item 48	PGEN6200-EL-1.28
		1.28 gpf Electronics Assembly, Item 48	PGEN6200-EL-1.6
1.6 gpf Cap, Electronics and Sensor	PGEN6200-LL-1.6	1.0 gpf Electronics Assembly, Item 48	PGEN6203-EL-1.0
Assembly, Item 22	PGEN6200-LL-1.28	0.5 gpf Electronics Assembly, Item 48	PGEN6203-EL-0.5
1.28 gpf Cap, Electronics and Sensor Assembly, Item 22	PGEN0200-LL-1.20	0.25 gpf Electronics Assembly, Item 48	PGEN6203-EL-0.25
1.0 gpf Cap, Electronics and Sensor	PGEN6203-LL-1.0	0.125 gpf Electronics Assembly, Item 48	PGEN6203-EL-0.125
Assembly, Item 22		Battery Drawer Repair Kit, Items 44-46	PGEN6200-BD-KIT
0.5 gpf Cap, Electronics and Sensor Assembly, Item 22	PGEN6203-LL-0.5	Replacement Battery, Item47	PGEN6200-BAT
0.25 gpf Cap, Electronics and Sensor Assembly, Item 22	PGEN6203-LL-0.25		
0.125 gpf Cap, Electronics and Sensor Assembly, Item 22	PGEN6203-LL- 0.125		

ZURN INDUSTRIES, LLC. & COMMERCIAL BRASS OPERATION & 5900 ELWIN BUCHANAN DRIVE & SANFORD NC 27330 Phone: 1-800-997-3876 & Fax: 919-775-3541 & World Wide Web: www.zurn.com

In Canada: ZURN INDUSTRIES LIMITED \land 3544 Nashua Drive 🔶 Mississauga, Ontario L4V1L2 🔶 Phone: 905-405-8272 Fax: 905-405-1292