# Introduction

THERMADOR PROFESSIONAL<sup>®</sup> ranges are freestanding units available in a number of configurations. This PRO GRAND<sup>®</sup> dual-fuel range features a cooktop with six gas STAR<sup>®</sup> burners and an electric griddle, a professional size, self-cleaning, electric convection oven with broil capability, a steam oven, and a warming drawer. The drawings that follow introduce you to the components of your new range.

### **Model and Parts Identification**

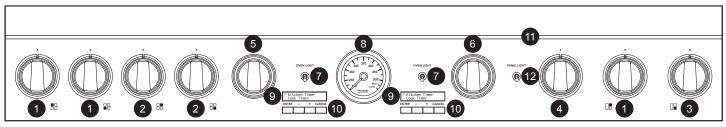
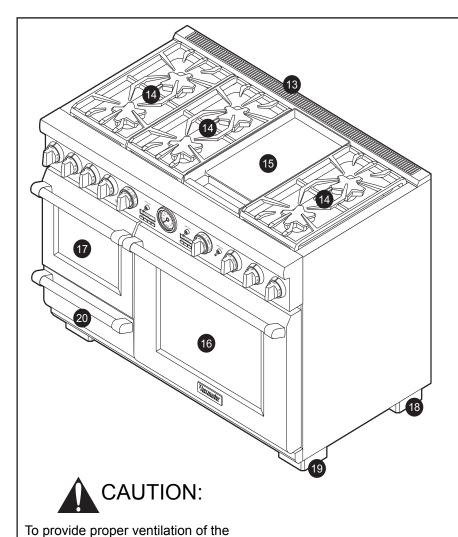


Figure 1: Control Panel



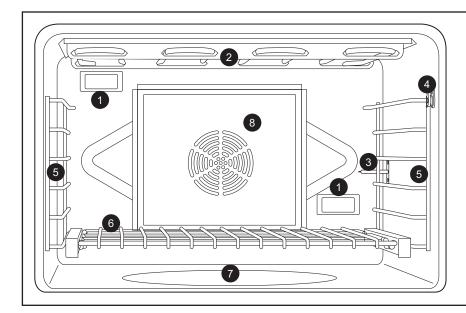
range, DO NOT remove range feet.

### Key

- Control Knobs, ExtraLow<sup>®</sup> STAR<sup>®</sup> Burners (3)
- 2. Control Knobs, Standard STAR Burners (2)
- Control Knob, ExtraHigh<sup>™</sup> and ExtraLow<sup>®</sup> (1)
- 4. Electric Griddle Knob (1)
- 5. Steam Oven Control Knobs
- 6. Main Oven Control Knobs
- 7. Oven Light Switches
- 8. Temperature Gauge
- 9. Oven Display Screens (2)
- 10. Oven Display Control Buttons (2)
- 11. Control Panel Light
- 12. Control Panel Light Switch
- 13. Flush Island Trim (included), High Shelf or Low Back (ordered separately)
- 14. Burner Grates & STAR Burners (6)
- 15. Electric Griddle
- 16. Main Oven (3 racks included)
- 17. Steam Oven (1 rack included)
- 18. Range Feet (4)
- 19. Leg Cover Assembly (4)
- 20. Warming Drawer

Figure 2: Range Identification

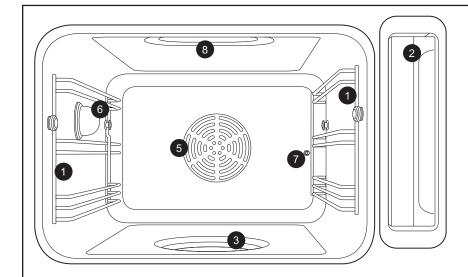
## **Model and Parts Identification**



## **Large Electric Oven Interior**

- 1. Oven Interior Lights (2)
- 2. Broil Element
- 3. Oven Temperature Sensor
- 4. Temperature Probe Outlet
- 5. Rack Guides
- 6. THERMADOR® Full Access® Gliding Oven Rack (3 included, 1 shown)
- 7. Bake Element (hidden)
- 8. Convection Fan Cover

Figure 3: Main Oven Interior



#### **Steam Oven Interior**

- 1. Rack Guides
- 2. Water Tank
- 3. Evaporator Dish
- 4. Rack (1 included, not shown)
- 5. Convection Cover
- 6. Oven Light
- 7. Temperature Sensor
- 3. Steam Vent

Figure 4: Steam Oven Interior