NuTone

DESCRIPTION

BLOWER:

- Plug-in, permanently lubricated motor engineered for continuous operation
- Dynamically balanced centrifugal blower wheel for quiet, efficient performance
- Low RPM for quiet operation

HOUSING:

- Rugged, galvanized steel construction
- Polymeric, 6" round duct connector with tapered sleeve and no metallic clatter
- 6" round to 4" round duct reducer included allows connection of 4" round ductwork
- 7-5/8" height allows for 2" x 8" (nominal) joist installations
- Sturdy, easy, four-point mounting directly to joist
- Includes unique spacer (patented) for mounting to engineered "I" joists
- Includes hanger bars to position housing anywhere between 16" to 24"-on-center joists
- Two sets of mounting holes for hanger bars allow flush installation with bottom or top of drywall
- Can be mounted in ceilings up to 12/12 pitch
- GRILLE:
- Polymeric construction
- Innovative design the result of extensive research with designers and consumers
- Energy efficient lighting uses (2) 18W (max.) high efficiency, type GU24 based fluorescent bulbs with M.O.L. (maximum overall length) of 3.9" (100mm), and 4W LED night light
- Durable steel reflector with white enamel finish

CONTROLS (Purchase separately):

 Refer to NuTone's catalog for a complete line of accessories to effectively adapt these fans to your construction requirements.

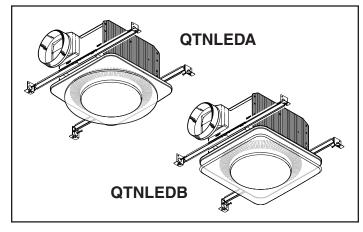
U.L. Listed for use over bathtubs and showers when connected to a GFCI protected branch circuit (ceiling mount only).

U.L. Listed for use in insulated ceilings (Type I.C.)

3-Year Warranty



Models QTNLEDA QTNLEDB Fan/Light/LED Night Lights



ARCHITECT'S SPECIFICATION

- Fan shall be NuTone Model QTNLEDA (QTNLEDB).
- Fan shall have corrosion resistant galvanized steel housing with four-point mounting capability. It shall be ducted to a roof or wall cap using 6" round or 4" round ductwork.
- Blower assembly shall be removable, have a centrifugal-type blower wheel, a permanently lubricated motor designed for continuous operation, and mounted with resilient anti-vibration mounts.
- 6" round non-metallic damper/duct connector and 6" round to 4" round duct reducer shall be included.
- Bulbs shall be (2) 18W (max.) high efficiency, type GU24 based fluorescents with M.O.L. (maximum overall length) of 3.9" (100mm) and separate 4W LED night light.
- Air delivery shall be no less than 110 CFM and sound level no greater than 0.7 Sones when using 6" duct connector (90 CFM / 0.9 Sones when using 6" round to 4" round duct reducer). All air and sound ratings shall be certified by HVI.
- Fan shall be ENERGY STAR[®] qualified and have an energy efficient permanent split capacitor motor.
- Fan shall be U.L. Listed for use over bathtubs and showers when connected to a GFCI protected branch circuit (ceiling mount only).
- Fan shall be U.L. Listed for use in insulated ceilings (Type I.C.).

Broan-NuTone LLC Hartford, Wisconsin www.nutone.com 888-336-3948 Broan-NuTone Canada Mississauga, Ontario www.nutone.ca 877-896-1119

REFERENCE	QTY.	REMARKS	Project	
			Location	
			Architect	
			Engineer	
			Contractor	
			Submitted by	Date

PERFORMANCE RATINGS MODELS QTNLEDA & QTNLEDB FAN/LIGHT/LED NIGHT LIGHTS

HVI PERFORMANCE

Model	Static Pressure (Ps)	CFM	Sones	Fan Watts	Duct	
QTNLEDA	0.10	110	0.7	31.4	with 6" round duct connector	
	0.25	90				
QTNLEDB	0.10	90	0.9	25.7	with 4" round duct reducer	
	0.25	72				

Shipping

Weight

13.6 lbs.

13.6 lbs.



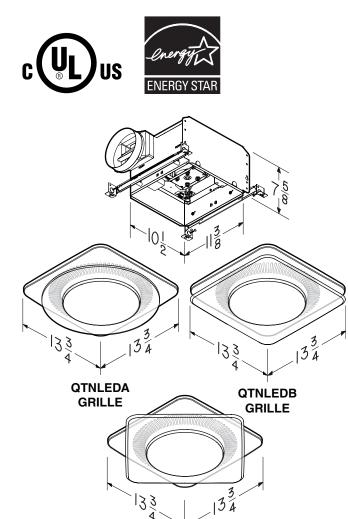


are available to consumers. roduct performance is rated at 0.1 in. static essure, based on tests conducted in a state-ofthe-art test laboratory. Sones are a measure of humanly-perceived loudness, based on laboratory measurements.

AMPS -

Model	Amps*
QTNLEDA	1.0
QTNLEDB	1.0

* Total connected load.



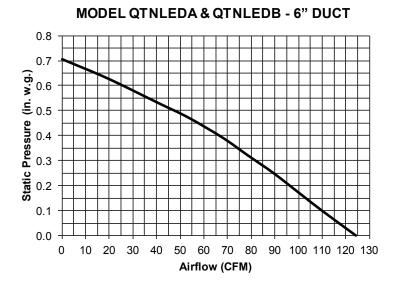
WEIGHT -

Model

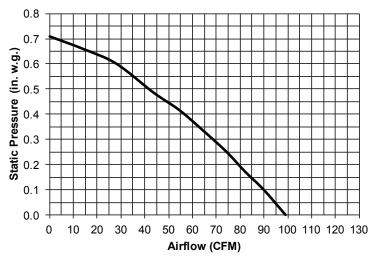
QTNLEDA

QTNLEDB

AIR FLOW PERFORMANCE



MODEL QTNLEDA & QTNLEDB - 4" DUCT



QTNLEDB GRILLE (LED PLATE ROTATED)

NuTone

Broan-NuTone LLC Hartford, Wisconsin www.nutone.com 888-336-3948 Broan-NuTone Canada Mississauga, Ontario www.nutone.ca 877-896-1119