6042BWCMWP - EVERYDAY BATHS

60 x 34-42 x 26 ½ inches

SOAKER MODEL #6042BWCM
WHIRLPOOL MODEL #6042BWCMWP



AQUATIC ADVANTAGE

- National distribution
- 6 manufacturing facilities
- Private fleet
- Centralized customer service
- Field support

COLOR OPTIONS

Stock	Upgraded	Premium
White (C)	Almond (NA) Linen/Biscuit (C) Bone (C)	Black (NA) Mexican Sand (NA) Sand Bar (NA) Sterling Silver (NA)

FEATURES

- Alcove bath
- Integral tiling flange (3T)
- 6 ½" wainscot
- Integral bowed skirt
- Integral toiletry shelves
- Extra large bathing well
- Ergonomic backrest
- Above-floor rough
- Slip-resistant textured bottom
- Center rear drain
- AcrylX[™] applied acrylic surface
- Lifetime limited warranty

Whirlpool Features:

- 6 directional hydrotherapy jets
- Color matched or clear trim
- Pneumatic on/off control
- Advanced safety suction system

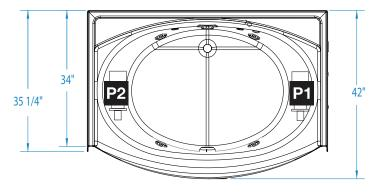
OPTIONS

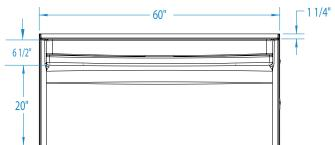
Designer drain, waste
 & overflow









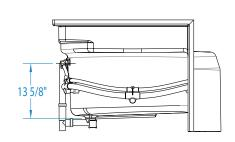


6042BWCMWP

 $60 \times 34-42 \times 26 \frac{1}{2}$ inches







FEATURES lbs Dimensional Tolerance ± %". Dimensions needed for site preparation should be measured from the unit. Aquatic assumes no responsibility for preparatory work.

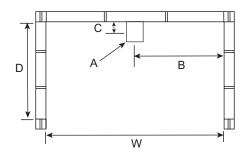
					•		
Model #	Material	Jets	Motor	Controls	Drain	Net Wt.	Pkg. Wt.
AFR Soaker #6042BWCM	AcrylX™	_	-	_	Center Rear	87	95
AFR Whirlpool #6042BWCMWP	AcrylX TM	6	63 GPM	Pneumatic	Center Rear	130	140

DIMENSIONS

Specifications	inches
Width: Overall / Net	60
Depth: Overall / Net	35 ¼ / 34-42 (865- 1065)
Height: Overall / Net	27 ¾ / 26 ½
Enclosure Opening	56 ½
Skirt Height	20
Drain Rough-In (from Back Wall)	2 1/2
Drain Rough-In (from Side Wall)	30
Drain: Diameter / Clearance	2 / 3 1/4

FRAMING DIMENSIONS inches

Туре	D Depth	W Width	H Height	Α	В	С
Alcove	35 1/4	60 1/8	25 %	Box Out	30	2 ½



SUMP DATA

Ion of Drain to	Capacity	Min. Operating	WIDTH @	WIDTH @ centerline		DEPTH @ centerline	
	to Overflow gal	Capacity — gal	Тор	Bottom	Тор	Bottom	
1 2 3/8	53 ½	48 ½	52 ½	40	34 ½	30 ½	