EDENTON

TUB SPOUT WITH DIVERTER

SKU: 950712



CONTENTS

SPOUT PAGE 2

FEATURES

Product Finishes: Chrome, Brushed Nickel

Material: Brass

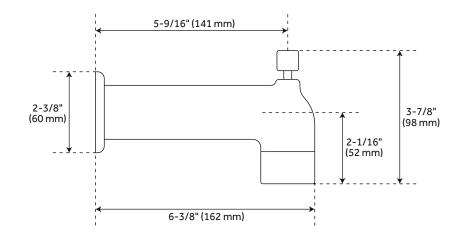
Assembly Required: No Installation Type: Wall 1/2" Slip-Fit Connection

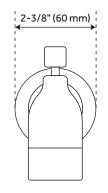
REVISED 01/21/2021

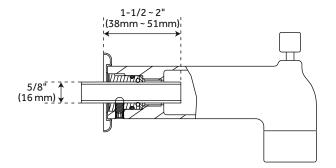
EDENTON

TUB SPOUT WITH DIVERTER

SKU: 950712







FEATURES

Base Plate Height: 2-3/8" Base Plate Width: 2-3/8" Tub Filler Spout Reach: 6-3/8" CTS Slip-Fit Connection: 1/2"

CODES/STANDARDS

cUPC
ASME A112.18.1/CSA B125.1
CEC Listed
Massachusetts Accepted

PRODUCT IMAGE



PAGE 2

Code: SHTS94



 $All \ dimensions \ and \ specifications \ are \ nominal \ and \ may \ vary. \ Use \ actual \ products \ for \ accuracy \ in \ critical \ situations.$