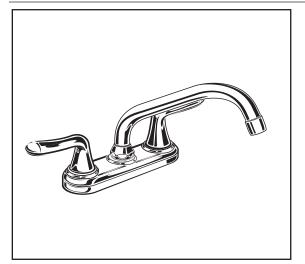
American Standard

Style That Works Better

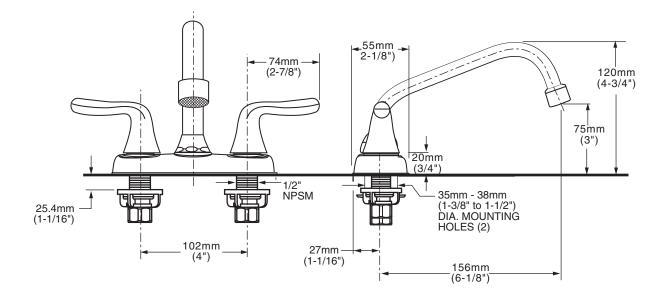
COLONY SOFT TWO-HANDLE LAUNDRY FAUCET WITH BRASS SWING SPOUT



2475.550 Shown

MODEL NUMBER:

- **2475.550 Centerset Laundry Sink Faucet** Lever handles. Aerator.
- **2475.540 Centerset Laundry Sink Faucet** Lever handles. Hose end.



GENERAL DESCRIPTION:

Durable brass construction. 1/4 turn washerless ceramic disc valve cartridges. One-half inch male inlet shanks with brass coupling nuts. Brass swivel spout. Available with hose end or aerator with 2.2gpm/8.3L/min. maximum flow rate.

PRODUCT FEATURES:

Ceramic Disc Valve Cartridges: Assures a lifetime of drip-free performance.

Solid Brass Construction: Durable. Ideal for prolonged contact with water.

Low Lead: Meets NSF Standard 61/Section 9 & Prop 65 lead requirements.

Choice of Spout End: Hose end or Aerator.

SUGGESTED SPECIFICATION:

Two-handle centerset laundry sink faucet shall be brass construction with brass inlet shanks and coupling nuts. Shall also feature 1/4 turn washerless ceramic disc valve cartridges. Fitting shall be American Standard Model # 2475.5_____



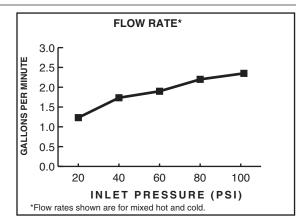
Style That Works Better

CODES AND STANDARDS

These products meet or exceed the following codes and standards:

ANSI A117.1 ASME A112.18.1 CSA B 125 NSF 61/Section 9

COLONY SOFT TWO-HANDLE LAUNDRY FAUCET WITH BRASS SWING SPOUT



| | | | Finish |
|---|----------|---|--------------------|
| | Product | | Polished Chrome |
| | Number | Description | 002 |
| Ł | 2475.540 | Laundry Sink faucet. Lever handles. Hose end. | |
| Ł | 2475.550 | Laundry Sink faucet. Lever handles. Aerator. | |

Meets the American Disabilities Act Guidelines and ANSI A117.1 Requirements for the physically challenged.