

Color Variants

RB492701

with temperature controlled drawer Fully integrated appliance

Optional accessories

RA450000

Mechanical particle filter

RA450010

Activated charcoal filter for water filter system including saturation indicator

Required installation accessories RA460000

Installation kit for side-by-side installation (for connecting any two columns)

RA460010

Additional side heating element

Installation Accessories

RA421910

Stainless steel door panel with handles RA421930

Aluminium door panels with handles

RA425110

Long stainless steel door handle RA425910

Short stainless steel door handle

RA460030

Connecting element for vertically split

fronts (for fridge-freezer combination with one door)

Ventilation grill, stainless steel

RB492701

Two-door bottom freezer with integrated ice maker

with temperature controlled drawer

Fully integrated appliance

Width 36" (91.4 cm)

Width 36" (91.4 cm) Stainless steel interior Generous LED lighting concept Solid aluminum door bins Net volume 19.8 cu.ft. Integrated automatic ice maker with fixed water connection One motorized glass shelf, adjustable when fully loaded One asymmetrically split glass shelf Fully extendable freezer drawer with practical divider **ENERGY STAR® qualified**

Electronic precision temperature control with digital temperature display.

Technical features

Dynamic cool air distribution with Multi-Flow Air System.

Automatic defrosting with defrost water evaporation.

Activated charcoal air filter. Energy-saving vacation mode.

Open-door and malfunction warning

Cooling compartment

Net volume 14.3 cu. ft. No-frost technology with fast cooling. Temperature adjustable from 35 °F to 46 °F (+2 °C to +8 °C). 2 safety glass shelves, 1 of which is

motorized. 1 asymmetrically split safety glass

shelf, manually adjustable. 2 fully extendable drawers with transparent front.

Bright interior lighting with LED sidewall pillars.

2 height adjustable door bins, one large gallon door bin.

1 door bin with transparent front flap.

Temperature controlled drawer

Net volume 0.9 cu. ft. No-frost technology. 1 continuous, fully extendable temperature controlled drawer close to 32F with transparant front, manually

Freezer compartment

Net volume 5.8 cu. ft.

(166 liters).

controllable.

No-frost technology with fast freezing. Temperature adjustable from 7 °F to -9 °F (-14 °C to -25 °C).

2 fully extandable drawers. Interior lighting with two spot lights.

Ice dispenser

Integrated automatic ice maker in the freezer compartment, with fixed water connection.

Ice maker can be switched off independently.

Ice cube production approx. 3.1 lb (1.4 kg)/24 h.

Removable ice storage bin with approx. 6.6 lb (3 kg) capacity.

Planning notes

Flat hinge Door hinge right, reversible.

Door opening angle of 115°, optional 90° door stop.

Max. door panel weight: Door 77 lb.

Drawer 22 lb.

Product Features

Multi-Flow Air Tower

SUPERCOOL

SUPERFREEZE No Carbon Air Filter

Temperature Controlled Drawer

Humidity Control Drawer

Number of Door Bins - Refrigerator

Adjustable Door Bins - Refrigerator

Tilt-Out Door Bins - Refrigerator

Gallon Storage Bins

Number of Shelves - Refrigerator

Door Hinge

Right reversible

Adjustable Shelves - Refrigerator

Number of Shelves - Freezer

Reversible Door Hinge

Adjustable Shelves - Freezer

No

Consumption and connection features

UPC code

825225899914

Color / Material housing

Colour.Material door

Panel ready

Not possible Silence level (dBA)

Watts (W)

588

Current (A)

Volts (V) 120

Frequency (Hz)

Total annual energy consumption (kWh) 590.9

Energy Star® qualified

Approval certificates ETL. ETL C

Power Cord Length 139 1/3

Required cutout size (HxWxD) (in)

84" x 36" x 24 3/4"

Appliance Width (in) 35 3/4'

Height (in)

83 3/4

Depth (in)

Capacity in 0.75l (bordeaux bottles)

Total unit gross capacity (cu. ft.) - AHAM

Product packaging dimensions (HxWxD) (in)

Refrigerator Gross capacity (cu. ft.)

Freezer Gross capacity (cu ft)

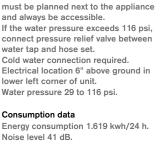
88.97 x 39.37 x 29.52

Net weight (lbs)

Gross weight (lbs)

RB492701

2015-06-04 Page 1



Shut-off valve for water connection

Rating

Total rating 0.588 kW. Total Amps: 15 A. 120 V / 60 Hz Connecting cable 139 1/3" with plug. Supply hose 118" with 3/4" connection.



RB492701

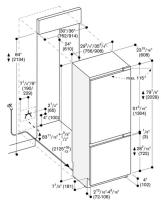
Two-door bottom freezer with integrated ice maker

with temperature controlled drawer

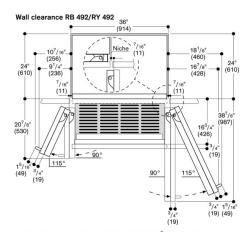
Fully integrated appliance

Width 36" (91.4 cm)

2015-06-04 Page 2



The door face dimensions are designed for a maximum can of 1/a* (3 mm



The drawing is based on a cabinet panel width of $^3/_4{}^{\rm H}$ (19 mm) and a Gaggenau cabinet handle height of $1^5/_1{\rm e}^*$ (49 mm).