

Sunward®

60" x 42" drop-in bath **K-1163-S1**

Features

- Oval basin creates a spacious bathing experience
- Integral lumbar support and armrests offer extra comfort while bathing
- Textured bottom surface

Material

Acrylic

Installation

- Reversible drain
- Drop-in

Recommended Products/Accessories

K-576 Undermount installation kit for K-1162/K-1163 baths

K-1491 Bath/Whirlpool Pillow

K-1601 Bath/whirlpool footstop, removable

K-11677 Bath Drain

K-23726 Drain treatment

K-23732 Tub & shower cleaner

K-31796 Above-the-floor bath drain kit

K-31798 Bath drain kit



Codes/Standards

CSA B45.5/IAPMO Z124

KOHLER® Plastic Baths and Receptors Lifetime Limited Warranty

See website for detailed warranty information.

Available Colors/Finishes

Color tiles intended for reference only.

Color Code Description

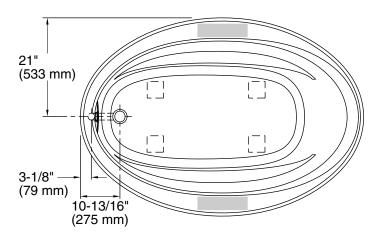
0 White





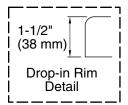
Sunward®

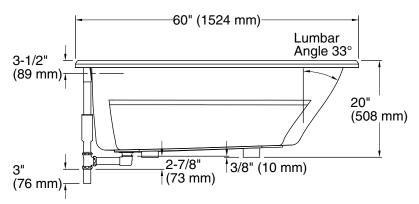
60" x 42" drop-in bath **K-1163-S1**

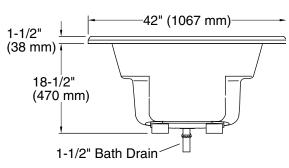


No change in measurements if connected with drain illustrated. (K-11677)

Recommended faucet area







Technical Information

All product dimensions are nominal.

Drain location: Reversible

Basin area, bottom: 43" x 21-9/16" (1092 mm x 548 mm)
Basin area, top: 53-1/2" x 32-1/8" (1359 mm x 816 mm)

Weight: 75 lbs (34 kg)

Minimum floor load: 33 lbs/ft² (161.1 kg/m²)

Water depth: 15" (381 mm)
Water capacity: 57 gal (215.8 L)

Template: Drop-in, 1042556-7, required, included

Notes

Measure your actual product for rough-in details.

Install this product according to the installation instructions.

The hot water supply should be 70% of the capacity of the bath or greater. Installations will vary.

Kit is required for under-mount installations

(sold separately).

