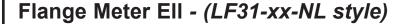
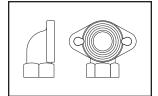
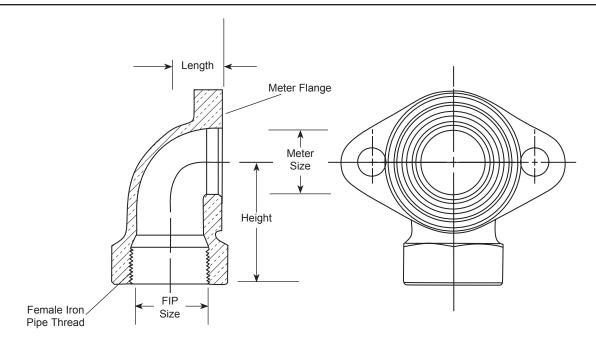
## SUBMITTAL INFORMATION





## METER FLANGE BY FEMALE IRON PIPE THREAD



DESCRIPTION				l	PART	✓ SUBMITTED
METER FLANGE	FIP THREAD	LENGTH	HEIGHT	Approx. Wt. Lbs	Number	ITEM(S)
1-1/2"	1-1/2"	1-1/4"	2-15/16"	3.8	LF31-66-NL	
1-1/2"	2"	1-1/4"	3"	4.3	LF31-67-NL	
1-1/2" & 2"	2"	1-1/2"	3-1/8"	4.9	LF31-77-NL	

## **FEATURES**

- All brass that comes in contact with potable water conforms to AWWA Standard C800 (UNS C89833)
- The product has the letters "NL" cast into the body for proper indentification
- Brass components that do not come in contact with potable water confrom to AWWA Standard C800 (ASTM B-62 and ASTM B584, UNS C893600-85-5-5-5)
- EPDM drop-in rubber gaskets are included with all 1-1/2" and 2" flange ells
- Slotted bolt holes on 2" Meter Flanges accomodate 1-1/2" meter
- · Body design provides wrench flats to facilitate installation

Optional Meter Support Brackets: Add "-MSB" to part number.

The Ford Meter Box Company considers the information in this submittal form to be correct at the time of publication. Item and option availability, including specifications, are subject to change without notice. Please verify that your product information is current.



## The Ford Meter Box Company, Inc.

P.O. Box 443, Wabash, Indiana U.S.A. 46992-0443 Phone: 260-563-3171 / Fax: 800-826-3487

Overseas Fax: 260-563-0167 http://www.fordmeterbox.com

02/28/13

_			
c.,	hn	nitted	I Dv
่วบ	DII	IIII <del>C</del> C	ınv