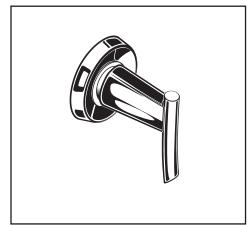


# GREEN TEA® IN-WALL DIVERTER VALVES



# MODEL NUMBER:

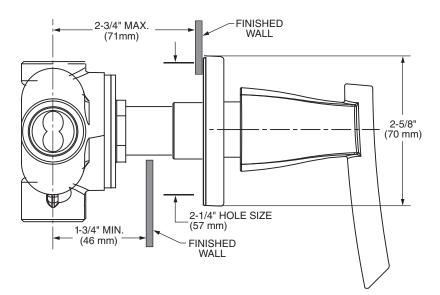
## TRIM KIT:

□ **T010.430 Diverter Valve Trim** Valve trim ONLY. LESS Valve.

#### **ROUGH VALVES BODIES:**

- □ R422 Two-Way In-Wall Diverter Valve Rough (Discrete) 1/2" NPT inlets/outlets. 2 Discrete functions. LESS Handle.
- □ R422S Two-Way In-Wall Diverter Valve Rough (Shared) 1/2" NPT inlets/outlets. 2 Discrete/ 1 shared functions. LESS Handle.
- □ R433 Three-Way In-Wall Diverter Valve Rough (Discrete) 1/2" NPT inlets/outlets. 3 Discrete functions. LESS Handle.
- □ R433S Three-Way In-Wall Diverter Valve Rough (Shared) 1/2" NPT inlets/outlets.3 Discrete/ 3 shared functions. LESS Handle.

#### ALL CONNECTIONS 1/2" NPT



## **GENERAL DESCRIPTION:**

In-Wall Diverters: Rotational control alternates water flow between two (R422/R422S) or three (R433/R433S) different shower outlets (i.e. showerhead, handspray, body side spray or tub spout). Forged brass valve body. Mixed water inlet and two (R422/R422S) or three (R433/R433S) outlets are marked on back of valve body. 1/2" NPT connections on mixed water inlet and two (R422/R422S) or three (R433/R433S) outlets. Stamped brass escutcheon. Tub port with increased water flow (see chart).

## **PRODUCT FEATURES:**

**Solid Brass Construction:** Durable, ideal material for prolonged contact with water.

**Removable Plaster Guard:** Permits checking of valve installation prior to installing trim parts.

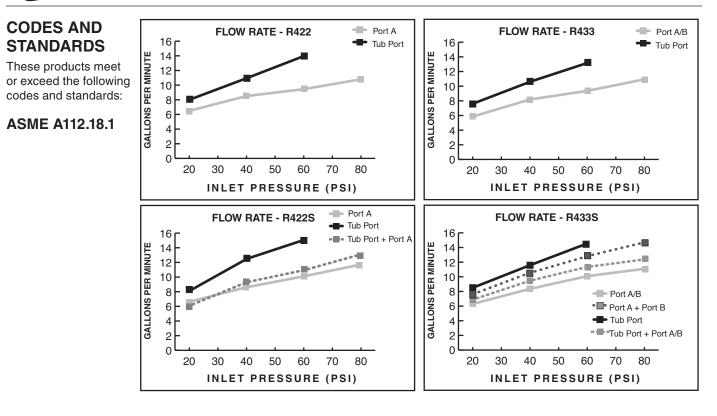
NOTE: Cannot be used as a shut-off valve.

### SUGGESTED SPECIFICATION

Two (three) way diverter shall feature a forged brass body with 1/2" NPT mixed water inlet and outlets. Fitting shall be American Standard Model # T010.430.\_\_\_ (Diverter Valve Trim) and R4\_\_\_. (Rough Valve Body).

{merican Standard

# **GREEN TEA® IN-WALL DIVERTER VALVES**



		* TRIM & ROUGH MUST BE ORDERED SEPARATELY.	Finish Options	
KITS *	Product		Polished Chrome	PVD Stainless Steel
MI%	Number	Description	002	075
ЦЩ.	T010.430	Diverter Valve Trim. LESS valve.		

ALVE	Product Number	Description
	R422*	Two-Way In-Wall Diverter. 2 Discrete functions. LESS handle.
ROUGH VALVE BODIES	R422S*	Two-Way In-Wall Diverter. 2 Discrete/1 shared functions. LESS handle.
ROU B	R433*	Three-Way In-Wall Diverter. 3 Discrete functions. LESS handle.
	R433S*	Three-Way In-Wall Diverter. 3 Discrete/3 shared functions. LESS handle.



Meets the American Disabilities Act Guidelines and ANSI A117.1 Requirements for the physically challenged.