# VILAMONTE

### IN-WALL SHOWER DIVERTER

SKU: 948907



#### **CONTENTS**

DIVERTER ..... PAGE 2 VALVE PAGE 3

#### **FEATURES**

Shape: Square

Handle Type: Lever
Assembly Required: No
Installation Type: Wall
Metal Handle
Not Intended as a Shut Off Valve
Six Total Settings Allow For Shared Water Flow
Between Outlets, Giving You the Ability
to Use Two Functions at Once
Optional Rough-In Valve

#### **SIGNATURE HARDWARE Lifetime Warranty**

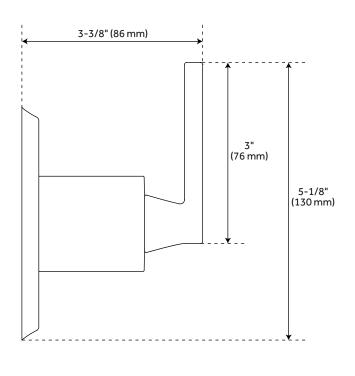
See website for detailed warranty information.

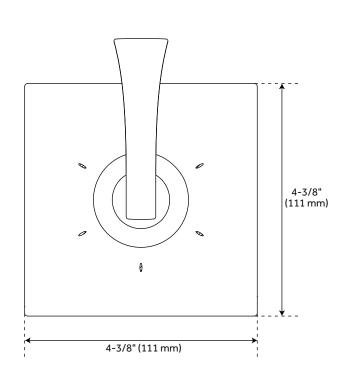
REVISED 01/16/2020

# VILAMONTE

### IN-WALL SHOWER DIVERTER

SKU: 948907





#### **FEATURES**

Material: Brass Width: 4-3/8" Height: 4-3/8" Depth: 3-3/8" NPT Connection: 3/4"

#### **CODES/STANDARDS**

cUPC
ASME A112.18.1/CSA B125.1
ICC/ANSI A117.1 (when installed according to ADA standards)
Massachusetts Accepted



#### PAGE 2 Code: SHVL9005BN/SHVL9005CP SHVL9005ORB/SHVL9005PN

## SIGNATURE HARDWARE LIFETIME WARRANTY

See website for warranty information



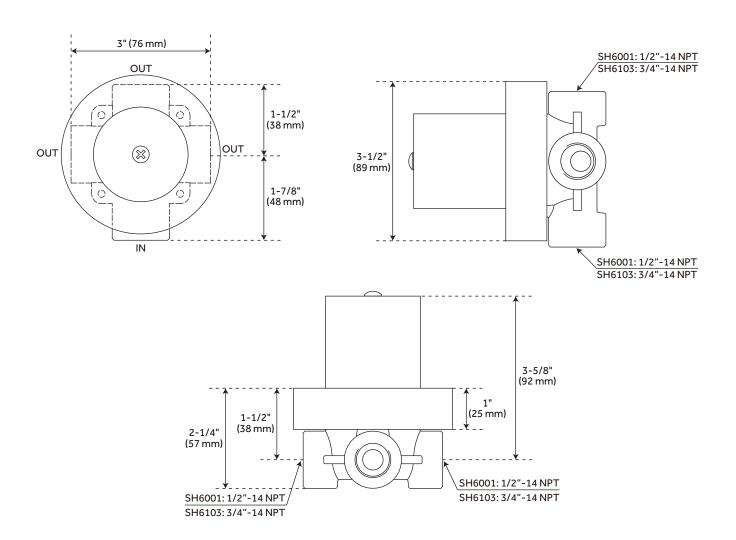
 $All\ dimensions\ and\ specifications\ are\ nominal\ and\ may\ vary.\ Use\ actual\ products\ for\ accuracy\ in\ critical\ situations.$ 



# VILAMONTE

### OPTIONAL 3-WAY IN-WALL DIVERTER ROUGH-IN VALVE

SKU: 948907



#### **FEATURES**

Material: Brass
NPT Connection: 3/4"
Available Single-Function Diverter Valve
Cartridge Restricts Water Flow
to One Outlet at a Time
Ceramic Cartridge
Must Be Installed in Accordance With
Provided Installation
Instructions

#### **CODES/STANDARDS**

cUPC ASME A112.18.1/CSA B125.1 Massachusetts Accepted



## SIGNATURE HARDWARE LIFETIME WARRANTY

See website for warranty information



C R

 $All \ dimensions \ and \ specifications \ are \ nominal \ and \ may \ vary. \ Use \ actual \ products \ for \ accuracy \ in \ critical \ situations.$ 

PAGE 3 Code: SH6103