WINGITS®

Model: WSLX

Part Numbers:

WSLX260225PWREV **26"** x 22.5" Shower Seat

White Phenolic Finish

WSLX280225PWREV 28" x 22.5" Shower Seat White Phenolic Finish

WSLX320225PWREV 32" x 22.5" Shower Seat White Phenolic Finish

WSLX260225PTREV

26" x 22.5" Shower Seat Teak Phenolic Finish

WSLX280225PTREV 28" x 22.5" Shower Seat Teak Phenolic Finish

WSLX320225PTREV 32" x 22.5" Shower Seat Teak Phenolic Finish

Teak Phenolic

WINGITS® Fasteners



Use Adequate Structural Blocking

Reversible Shower Seat

Phenolic Top - White or Teak Finish



- Rated up to 800 lbs. when installed to adequate structural blocking or WITH WINGITS' GBW40 FASTENERS (in drywall & tile)
- Exceeds minimum load requirement per the 2010 ADAAG and 2017
- Weight transfers to the floor through the legs to evenly distribute the load
- Includes Lift-Assist Technology ONLY seat to comply with ADA Operation Code 309.4 of less than 5 lbs. to operate
- 18-8 (304) Stainless Steel Frame Assembly /Phenolic material for the tops - extremely durable, non-porous, anti-microbial
- Adjustable Rubber Feet to adjust to all surfaces
- Available in White or Teak Phenolic and 2" padded Naugahyde
- Custom finish available on the frame assembly

MECHANICAL DATA

Height: 17" - 18.5" Depth: 22.5" (572mm) Length: see part number

COMPOSITION

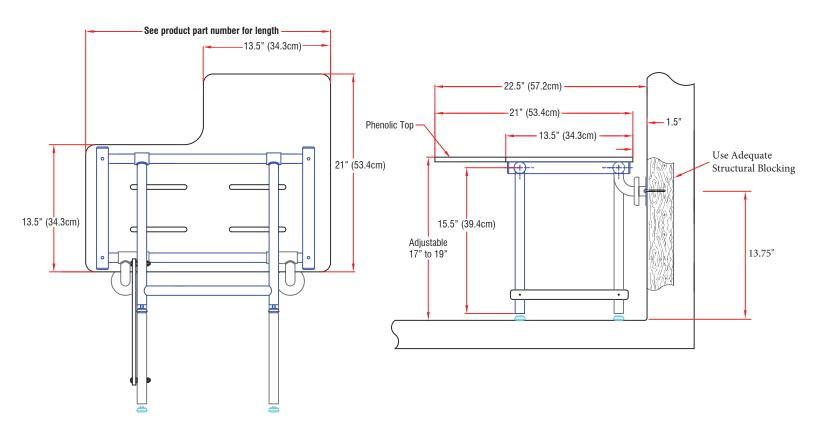
18-8 (304) Stainless Steel with Phenolic Top

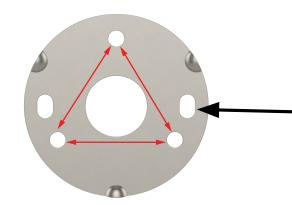
INSTALLATION

WINGITS* Folding Shower Seats are designed to hold live loads in walls only and must be installed into either Adequate Structural Blocking or with WINGITS® Grab Bar Fasteners (GBW40)

SpecSheet 20191004

Front Side

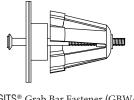




Slots for Speed Installation into WingIts® Fastener (GBW40)

3 Circular holes for installation into Adequate Structural Blocking

Optional Hardware



WINGITS® Grab Bar Fastener (GBW40)