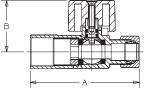
Pressure Rating: 125 PSI Non-Shock Cold Working Pressure



NIBCO PRO-Stop Supply Stops are specifically designed for use in applications that deliver water for human consumption; this includes commercial as well as residential construction.

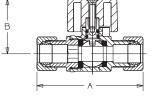




7120-LF <u>/</u>

DECODIDITION	Inlet x Outlet	DIMENSIONS A B		APPROX.	
DESCRIPTION	iniel x Outlet			NET WT.	
STRAIGHT PATTERN	1/2 x 1/2 OD	2.73"	1.15"	.212 lb	
Solder x Compression	1/2 x 3/8 OD	2.44"	1.15"	.172 lb	



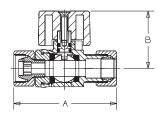


7140-LF 🛝

DECODIDITION	hulet a Outlet	DIMENSIONS		APPROX.	
DESCRIPTION	Inlet x Outlet	Α	В	NET WT.	
	5/8 OD x 1/2 OD	2.62"	1.15"	.252 lb	
	5/8 OD x 3/8 OD	2.34"	1.15"	.213 lb	
STRAIGHT PATTERN	5/8 OD x 1/4 OD	2.28"	1.15"	.205 lb	
Compression x Compression	½ OD x 1/2 OD	2.73"	1.15"	.245 lb	
	1/2 OD x 3/8 OD	2.50"	1.15"	.207 lb	
	3/8 OD x 3/8 OD	2.22"	1.15"	.170 lb	

MATERIAL LIST				
PART SPECIFICATION				
BODY / BODY END	DZR COPPER ALLOY CHROME PLATED			
RETAINER	DZR COPPER ALLOY			
STEM	DZR COPPER ALLOY			
BALL	DZR COPPER ALLOY CHROME PLATED			
COMPRESSION NUT	BRASS – CHROME PLATED			
FERRULE	BRASS			
0-RING	EPDM			
HANDLE	ABS – CHROME PLATED			
SCREW	STAINLESS STEEL			

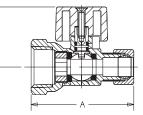




7140F-LF 🗥

DECODIDITION	hulet a Outlet	DIMEN	ISIONS	APPROX.	
DESCRIPTION	Inlet x Outlet	A B		NET WT.	
STRAIGHT PATTERN Female Comp x Compression	3/8 ODF x 3/8 OD	2.09"	1.15"	.170 lb	





7150-LF 🛕

DECODIDITION	Inlet x Outlet	DIMENSIONS		APPROX.	
DESCRIPTION	Intel X Outlet	Α	В	NET WT.	
STRAIGHT PATTERN FIP x Compression	1/2 x 1/2 OD	2.28"	1.21"	.228 lb	
	1/2 x 3/8 OD	2.09"	1.21"	.197 lb	
	3/8 x 3/8 OD	2.01"	1.15"	.160 lb	

WARNING: This product can expose you to chemicals including lead, which is known to the State of California to cause cancer and birth defects or other reproductive harm. For more information go to www.P65Warnings.ca.gov.

LEAD-FREE: Weighted average lead content ≤ 0.25%

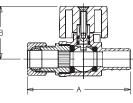
Pressure Rating: 125 PSI Non-Shock Cold Working Pressure

AHEAD OF THE FLOW



NIBCO PRO-Stop Supply Stops are specifically designed for use in applications that deliver water for human consumption; this includes commercial as well as residential construction.



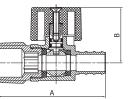


7160-LF 🛝

NIBC

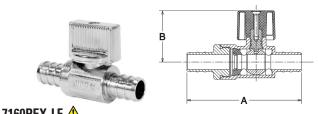
DECODIDITION	In last as Orables			APPROX.
DESCRIPTION	Inlet x Outlet			NET WT.
STRAIGHT PATTERN	1/2 x 3/8 OD	2.24"	1.15"	.152 lb
PEX x Compression	1/2 x 1/4 OD	2.27"	1.15"	.153 lb





7160M-LF 🛆

DECODIDITION	Inlet x Outlet	DIMENSIONS		APPROX.
DESCRIPTION	iniel x Outlet	Α	В	NET WT.
STRAIGHT PATTERN PEX x MIP	1/2 x 1/2	2.22"	1.15"	.159 lb



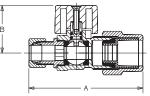
DESCRIPTION	Inlet v Outlet	DIMENSIONS APP		APPROX.
DESCRIPTION	Inlet x Outlet	A B	NET WT.	
STRAIGHT PATTERN PEX x PEX	1/2 x 1/2	2.26"	1.15"	.134 lb

WARNING: This product can expose you to chemicals including lead, which is known to the State of California to cause cancer and birth defects or other reproductive harm. For more information go to www.P65Warnings.ca.gov.

LEAD-FREE: Weighted average lead content $\leq 0.25\%$

MATERIAL LIST				
PART SPECIFICATION				
BODY / BODY END	DZR COPPER ALLOY CHROME PLATED			
STEM	DZR COPPER ALLOY			
BALL	DZR COPPER ALLOY CHROME PLATED			
COMPRESSION NUT	BRASS – CHROME PLATED			
FERRULE	BRASS			
0-RING & GASKET	EPDM			
TRANSITION TAILPIECE	CPVC			
HANDLE	ABS – CHROME PLATED			
SCREW	STAINLESS STEEL			

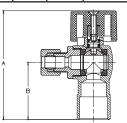




7170-LF 🗥

DECODIDITION		DIMENSIONS		APPROX.	
DESCRIPTION	DN Inlet x Outlet A	Α	В	NET WT.	
STRAIGHT PATTERN CPVC x Compression	1/2 x 3/8 OD	2.80"	1.17"	.262 lb	

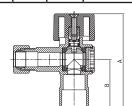




71	25-	LF	

DECODIDITION	hulet a Outlet	DIMENSIONS		APPROX.	
DESCRIPTION	Inlet x Outlet	A B N	NET WT.		
	1/2 x 1/2 OD	2.46"	1.29"	.220 lb	
ANGLE PATTERN Solder x Compression	1/2 x 3/8 OD	2.46"	1.29"	.185 lb	
	1/2 x 1/4 OD	2.46"	1.29"	.182 lb	





7125DX-LF 🛆

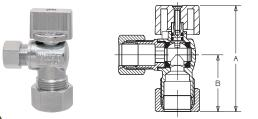
DECONDICAN	Inlet x Outlet	DIMENSIONS		APPROX.
DESCRIPTION		Α	В	NET WT.
DUAL OUTLET ANGLE PATTERN Solder x Comp x Comp	1/2 x 3/8 OD x 3/8 OD	2.44"	1.28"	.237 lb

NIBCO INC. WORLD HEADQUARTERS • 1516 MIDDLEBURY ST. • ELKHART, IN 46516-4740 • USA • PH: 1.800.234.0227 TECH SERVICES PH: 1.888.446.4226 • FAX: 1.888.336.4226 • INTERNATIONAL OFFICE PH: +1.574.295.3327 • FAX: +1.574.295.3455

Pressure Rating: 125 PSI Non-Shock Cold Working Pressure

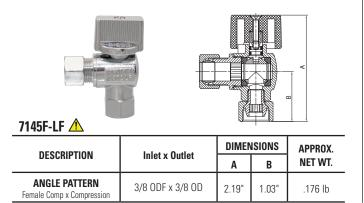


NIBCO PRO-Stop Supply Stops are specifically designed for use in applications that deliver water for human consumption; this includes commercial as well as residential construction.



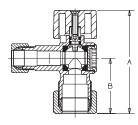
7145-LF 🔨

DESCRIPTION	Inlet x Outlet	DIMENSIONS		APPROX.
		Α	В	NET WT.
ANGLE PATTERN Compression x Compression	5/8 OD x 1/2 OD	2.50"	1.33"	.261 lb
	5/8 OD x 3/8 OD	2.50"	1.33"	.224 lb
	5/8 OD x 1/4 OD	2.50"	1.33"	.224 lb
	1/2 OD x 1/2 OD	2.50"	1.33"	.245 lb
	1/2 OD x 3/8 OD	2.50"	1.33"	.205 lb
	3/8 OD x 3/8 OD	2.23"	1.06"	.171 lb



	MATERIAL LIST				
PART	PART SPECIFICATION				
BODY / BODY END	DZR COPPER ALLOY CHROME PLATED				
RETAINER	DZR COPPER ALLOY				
STEM	DZR COPPER ALLOY				
BALL	DZR COPPER ALLOY CHROME PLATED				
COMPRESSION NUT	BRASS – CHROME PLATED				
FERRULE	BRASS				
0-RING	EPDM				
HANDLE	ABS – CHROME PLATED				
SCREW	STAINLESS STEEL				

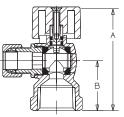




7145DX-LF 🛆

DECODIDITION	lulat v Outlat	DIMENSIONS		APPROX.
DESCRIPTION	Inlet x Outlet	Α	В	NET WT.
DUAL OUTLET	5/8 OD x 3/8 OD x 3/8 OD	2.51"	1.35"	.284 lb
ANGLE PATTERN Comp x Comp x Comp	5/8 OD x 3/8 OD x 1/4 OD	2.51"	1.35"	.287 lb





7155-LF <u>/</u>

DESCRIPTION	Inlet x Outlet	DIMENSIONS		APPROX.
		Α	В	NET WT.
ANGLE PATTERN FIP x Compression	1/2 x 1/2 OD	2.25"	1.08"	.246 lb
	1/2 x 3/8 OD	2.25"	1.08"	.209 lb
	1/2 x 1/4 OD	2.25"	1.08"	.207 lb
	3/8 x 3/8 OD	2.15"	.980"	.177 lb

WARNING: This product can expose you to chemicals including lead, which is known to the State of California to cause cancer and birth defects or other reproductive harm. For more information go to www.P65Warnings.ca.gov.

LEAD-FREE: Weighted average lead content ≤ 0.25%

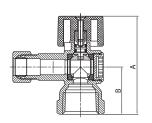
Pressure Rating: 125 PSI Non-Shock Cold Working Pressure





NIBCO PRO-Stop Supply Stops are specifically designed for use in applications that deliver water for human consumption; this includes commercial as well as residential construction.

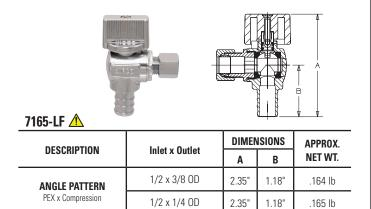




7155DX-LF 🗥

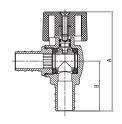
NIBC

DESCRIPTION	Inlet x Outlet	DIMENSIONS		APPROX.	
DESCRIPTION		Α	В	NET WT.	
DUAL OUTLET	1/2 x 3/8 OD x 3/8 OD	2.25"	1.08"	.260 lb	
ANGLE PATTERN FIP x Comp x Comp	1/2 x 3/8 OD x 1/4 OD	2.25"	1.08"	.263 lb	



MATERIAL LIST				
PART	SPECIFICATION			
BODY / BODY END	DZR COPPER ALLOY CHROME PLATED			
STEM	DZR COPPER ALLOY			
BALL	DZR COPPER ALLOY CHROME PLATED			
COMPRESSION NUT	BRASS – CHROME PLATED			
FERRULE	BRASS			
O-RING & GASKET	EPDM			
TRANSITION TAILPIECE	CPVC			
HANDLE	ABS – CHROME PLATED			
SCREW	STAINLESS STEEL			

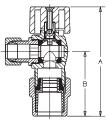




7165PEX-LF 🛝

DESCRIPTION	Inlet x Outlet	DIMENSIONS		APPROX.
		Α	В	NET WT.
ANGLE PATTERN PEX x PEX	1/2 x 1/2	2.35"	1.18"	.148 lb





7175-LF 🛝

DESCRIPTION	Inlet x Outlet	DIMENSIONS		APPROX.	
		Α	В	NET WT.	
ANGLE PATTERN CPVC x Compression	1/2 x 3/8 OD	2.85"	1.69"	.279 lb	

Please see NIBCO[®] Push Catalog for all Push Lead-Free valves.



WARNING: This product can expose you to chemicals including lead, which is known to the State of California to cause cancer and birth defects or other reproductive harm. For more information go to www.P65Warnings.ca.gov.

LEAD-FREE: Weighted average lead content $\leq 0.25\%$