

D503033T D503533T

SPECIFICATIONS

REEF™ TRIM ONLY SINGLE HANDLE PRESSURE BALANCE TUB & SHOWER FAUCET Flow Rate

2.5

Model

D503033T (Tub & Shower trim) D503533T (Shower only trim)

Description

- 4" 1F square showerhead D460063, 1.5gpm (5.7L/min) maximum flow rate @ 80 psi
- 6" brass showerarm
- · Metal lever handle
- Diverter on spout
- Use with valve: D1120 series (w/ stops) or D1150 series (w/o stops) or D1125 series (w/ stops) or D1155 series (w/o stops)

Standards



- UPC/cUPC
- Energy Policy Act of 1992



• ASME A112.18.1M/ A112.18.1



· ADA Accessibility Guidelines for Buildings and Facilities -4.27.4 Controls and Mechanisms

1.5 0.5 60 20 40 PSI





Finishes Available

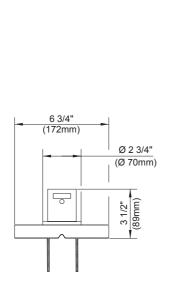
• Chrome

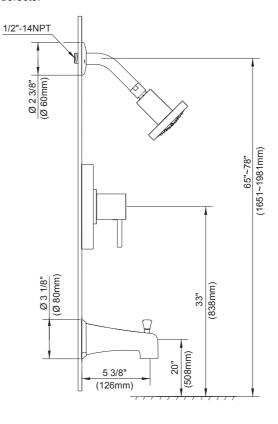
80

· Other: Refer to Price List for additional finish

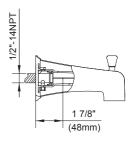
Warranty

Danze products are covered by a manufacturer's limited "lifetime" warranty for manufacturing defects.









Submittal Information:	
Job Name:	Location:
Contractor:	Contact #: