

Kingsford® Double Bowl Sink Models K23321, K23322 and KJ23322 Series

GENERAL

Sink is formed of #23 gauge, 300 series, nickel bearing stainless steel. Self-rimming.

DESIGN FEATURES

Bowl Depth: 6-1/16". Faucet Deck: Raised.

Coved Corners: 3" vertical and 2-3/4" horizontal radius. Bowl Finish: Exposed surfaces are polished to a buffed finish.

Underside: Undercoated on bottom of sink only.

OTHER

Drain Opening: 3-1/2".

Note: Unless otherwise specified, sink is furnished with 4 faucet

holes as shown.

These sinks comply with ASME A112.19.3.



These sinks are listed by the International Association of Plumbing and Mechanical Officials as meeting the requirements of the Uniform Plumbing Code.

SINK DIMENSIONS (INCHES)*

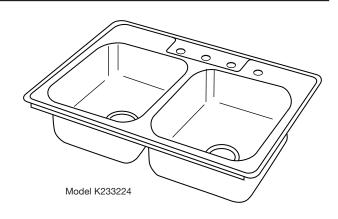
U-Channel Model			Overall		Inside Bowl			ut in tertop Radius ners)	No. of 1½" Dia. Faucet	Minimum Cabinet
Number	Number	L	W	L	W	D	L	W	Holes	Size
K23321	_	33	211/4	14	15 ³ / ₄	6 ¹ / ₁₆	323/8	205/8	3 or 4	36
K23322	KJ23322	33	22	14	153/4	6 ¹ / ₁₆	323/8	213/8	3, 4 or 5†	36
K5023321	_	33	211/4	14	15 ³ / ₄	6 ¹ /16	323/8	205/8	3 or 4	36
K5023322	KJ5023322	33	22	14	15 ³ / ₄	6 ¹ / ₁₆	323/8	213/8	3 or 4	36

^{*}Length is left to right. Width is front to back.

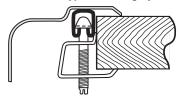
†5 hole version only available for U-Channel Model K23322.

K – Prefix sinks are packed one per shipping carton.

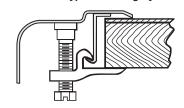
K50 and KJ50 - Prefix sinks are nested 50 per skidded shipping carton.

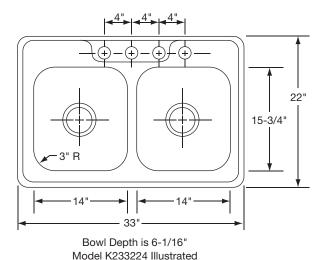


U-Channel Type Mounting System

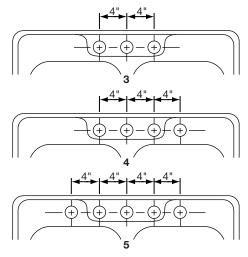


J-Channel Type Mounting System





HOLE DRILLING CONFIGURATIONS



ALL DIMENSIONS IN INCHES, TO CONVERT TO MILLIMETERS MULTIPLY BY 25.4.

In keeping with our policy of continuing product improvement, Elkay reserves the right to change product specifications without notice.

This specification describes an Elkay product with design, quality and functional benefits to the user. When making a comparison of other producers' offerings, be certain these features are not overlooked.

2-19E