

## RESIDENTIAL REPLACEMENT PARTS LIST Residential Atmospheric Vent Gas Models



"RG" Models



Includes Hydrojet<sup>®</sup> Total Performance System

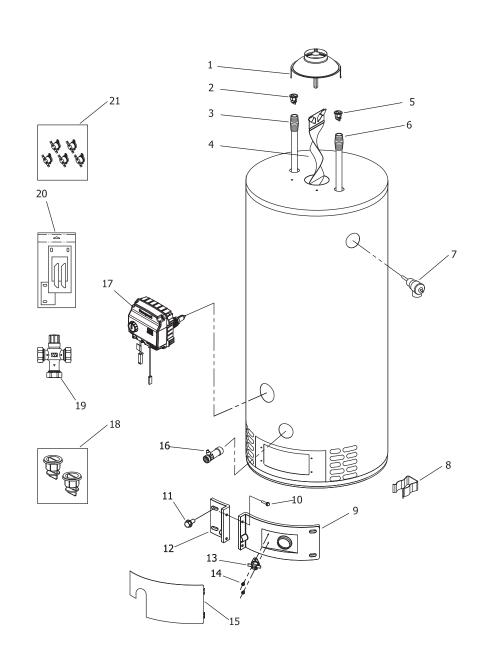
Effective: November, 2019 ECO 8239

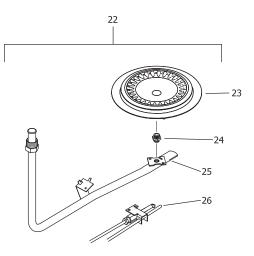
NOTE: BOTH MODEL AND SERIAL NUMBERS ARE REQUIRED FOR ORDERING REPLACEMENT PARTS

Dimensions and specifications subject to change without notice.

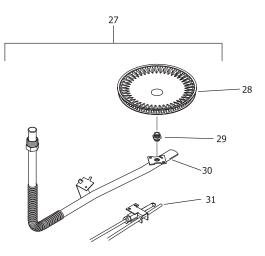


As required by the state of California Proposition 65.





NATURAL GAS BURNER ASSEMBLY



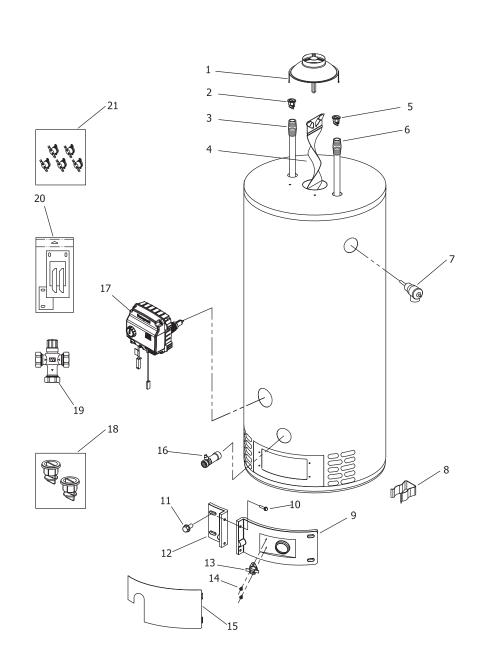
LP GAS BURNER ASSEMBLY

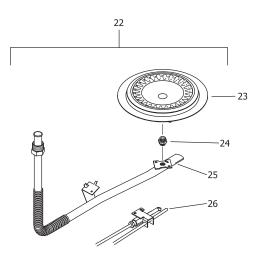


Item	Description	Model	Model	Model
		RG130T*(N,X)	RG140T*(N,X)	RG150T*(N,X)
1	Draft Diverter	243-45787-00	243-45787-00	243-45787-00
2	Heat Trap Insert (Outlet)	239-45167-00	239-45167-00	239-45167-00
3	Hot Water Outlet Anode (Magnesium) ▲#	224-47776-19	224-47776-19	224-47776-19
	Hot Water Outlet (Aluminum) ▲#	224-32999-42	224-32999-42	224-32999-42
	Hot Water Outlet (A420 Aluminum) ▲#	224-49560-10	224-49560-10	224-49560-10
4	Flue Baffle	243-51480-00	243-51477-00	243-51477-00
5	Heat Trap Insert (Inlet)	239-51556-00	239-51556-00	239-51556-00
6	Cold Water Inlet Dip Tube (PEX) ▲ ▲	229-51230-19	229-51230-21	229-51230-18
7	T&P Relief Valve	230-40594-02	230-40594-02	230-40594-02
8	Feedline Clip	239-47475-00	239-47475-00	239-47475-00
9	Right Side Inner Door Complete	239-43963-01	239-43963-04	239-43963-06
10	Screw-#8-18 x 3/4 HWH	239-44195-00	239-44195-00	239-44195-00
11	Screw-#10-12 x 3/4 HWH	239-44113-00	239-44113-00	239-44113-00
12	Left Side Inner Door Complete	239-43968-14	239-43968-16	239-43968-18
13	Resettable Thermal Switch	239-43676-02	239-43676-02	239-43676-01
14	Screw-#6-20 x 3/8 PHCR	239-43967-00	239-43967-00	239-43967-00
15	Outer Door	243-43962-00	243-43962-00	243-43962-00
	Brass Drain Valve	265-42351-02	265-42351-02	265-42351-02
	Gas Control Direct Replacement (Nat. Gas)**	415-52907-01	415-52907-01	415-52907-01
17	Gas Control Direct Replacement (LP Gas)**	415-52909-01	415-52909-01	415-52909-01
	Gas Control Universal Replacement (Nat. Gas)	415-53359-00	415-53359-00	415-53359-00
	Gas Control Universal Replacement (LP Gas)	415-53360-00	415-53360-00	415-53360-00
18	Kit-Heat Trap Insert	265-51572-00	265-51572-00	265-51572-00
10	ASSE Approved Mixing Valve (Optional)	239-51778-00	239-51778-00	239-51772-00
20	Inner Door Gasket Kit	239-44078-00	239-44078-00	239-44078-00
21	Resettable Thermal Switch Kit (5 pcs.)	265-48643-02	265-48643-02	265-48643-01
22	Natural Gas Burner Assembly Nat Gas Burner Assembly Complete*** **	205 54000 04 20	205 54060 02 25	205 47420 02 25
		265-51668-01-39	265-51668-02-35	265-47439-03-35
23	Nat. Gas Burner**	228-42506-00	228-42506-00	228-42506-00
24	Nat. Gas Main Burner Orifice** (0 Ft. to 2,000 Ft.)	234-41034-39	234-41034-35	234-41034-35
	Nat. Gas High Altitude Orifice 0 Ft. to 7,000 Ft. (-475 model suffixes) **		234-41034-39	234-41034-39
	Nat. Gas High Altitude Kit 7,001 Ft. to 10,000 Ft.	234-41034-44	234-41034-42	234-41034-42
25	Feedline	233-48094-01	233-48094-02	233-48094-03
26	Nat. Gas Pilot Assembly**	233-51586-02	233-51586-02	233-47845-05
	Nat. Gas Pilot Assembly 0 Ft. to 7,000 Ft.(-475 model suffixes) **	233-47845-05	233-47845-05	233-47845-05
	LP Gas Burner Assembly			
	LP Gas Burner Assembly Complete*** **	265-47440-05-53	265-48038-02-51	265-48038-03-51
	LP Gas Burner**	228-46964-00	228-46964-00	228-46964-00
29	LP Gas Main Burner Orifice**	234-47064-53	234-47064-51	234-47064-51
	LP Gas High Altitude Orifice 0 Ft. to 7,000 Ft. (-475 model suffixes) **	234-47064-54	234-47064-53	234-47064-53
	LP Gas High Altitude Orifice 7,001 Ft. to 10,000 Ft.**	234-47064-55	234-47064-54	234-47064-54
	Feedline	233-47108-01	233-47108-02	233-47108-03
31	LP Gas Pilot Assembly**	233-47846-05	233-47846-05	233-47846-05
	LP to Nat. Gas Conversion Kit	265-53403-19	265-53403-21	265-45712-84
	LP to Nat. Gas High Altitude Converstion Kit (-475 model suffixes)	265-53403-20	265-53403-22	265-45712-85
	*Applies to all warranties	▲Order with item 2	# Anode may need to be	cut to length
	**Inner door gasket kit recommended	▲ Order with item 5	-	-

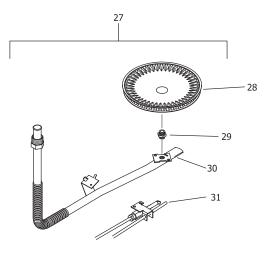
\*\*Inner door gasket kit recommended ▲ ▲ Order with item 5 \*\*\*Ordering a complete burner assembly may increase delivery time. Please order the specific component required for the quickest delivery.







NATURAL GAS BURNER ASSEMBLY



LP GAS BURNER ASSEMBLY



Item	Description	Model RG230S*(N,X)	Model RG230T*(N,X)	Model RG240S*(N,X)	Model RG240T*(N,X)
1	Draft Diverter	243-45787-00	243-45787-00	243-45787-00	243-45787-00
2	Heat Trap Insert (Outlet)	239-45167-00	239-45167-00	239-45167-00	239-45167-00
2	Hot Water Outlet Anode (Magnesium)▲#	224-47776-19	224-47776-19	224-47776-19	224-47776-19
5	Hot Water Outlet (Aluminum) ▲#	224-32999-42	224-32999-42	224-32999-42	224-32999-42
	Hot Water Outlet (A420 Aluminum)▲#	224-49560-10	224-49560-10	224-49560-10	224-49560-10
4	Flue Baffle Heat Trap Insert (Inlet)	243-45226-00 239-51556-00	243-44639-00 239-51556-00	243-52980-00 239-51556-00	243-52981-00 239-51556-00
5					
6	Cold Water Inlet Dip Tube (PEX)▲▲	229-51230-20	229-51230-19	229-53466-02	229-53466-01
7	T&P Relief Valve	230-40594-02	230-40594-02	230-40594-02	230-40594-02
8	Feedline Clip	239-47475-00	239-47475-00	239-47475-00	239-47475-00
9	Right Side Inner Door Complete (Nat. Gas)	239-43963-03	239-43963-02	239-43963-07	239-43963-05
	Right Side Inner Door Complete (LP Gas)	239-43963-03	239-43963-02	239-43963-07	239-43963-04
10	Screw-#8-18 x 3/4 HWH	239-44195-00	239-44195-00	239-44195-00	239-44195-00
11	Screw-#10-12 x 3/4 HWH	239-44113-00	239-44113-00	239-44113-00	239-44113-00
12	Left Side Inner Door Complete	239-43968-16	239-43968-14	239-43968-18	239-43968-16
13	Resettable Thermal Switch	239-43676-01	239-43676-03	239-43676-02	239-43676-03
14	Screw-#6-20 x 3/8 PHCR	239-43967-00	239-43967-00	239-43967-00	239-43967-00
15	Outer Door	243-43962-00	243-43962-00	243-43962-00	243-43962-00
16	Brass Drain Valve	265-42351-02	265-42351-02	265-42351-02	265-42351-02
17	Gas Control Direct Replacement (Nat. Gas)	415-52907-02	415-52907-02	415-52907-02	415-52907-02
	Gas Control Direct Replacement (LP Gas)	415-52909-02	415-52909-02	415-52909-02	415-52909-02
	Gas Control Universal Replacement (Nat. Gas)	415-53359-00	415-53359-00	415-53359-00	415-53359-00
	Gas Control Universal Replacement (LP Gas)	415-53360-00	415-53360-00	415-53360-00	415-53360-00
18	Kit-Heat Trap Insert	265-51572-00	265-51572-00	265-51572-00	265-51572-00
19	ASSE Approved Mixing Valve (Optional)	239-51778-00	239-51778-00	239-51778-00	239-51778-00
20	Inner Door Gasket Kit	239-44078-00	239-44078-00	239-44078-00	239-44078-00
21	Resettable Thermal Switch Kit (5 pcs.)	265-43676-01	265-43676-03	265-43676-02	265-43676-03
	Natural Gas Burner Assembly				
22	Nat Gas Burner Assembly Complete*** **	265-48037-03-38	265-47439-02-36	265-47439-05-32	265-47439-04-32
	Nat. Gas Burner**	228-42506-00	228-42506-00	228-42506-00	228-42506-00
24	Nat. Gas Main Burner Orifice** (0 Ft. to 2,000 Ft.)	234-41034-38	234-41034-36	234-41034-32	234-41034-32
	Nat. Gas High Altitude Orifice 0 Ft. to 7,000 Ft. (-475 model suffixes) **	234-41034-42	234-41034-41	234-41034-36	234-41034-36
	Nat. Gas High Altitude Kit 7,001 Ft. to 10,000 Ft.	265-51311-02-44	265-51311-02-43	265-51311-02-40	265-51311-02-40
25	Feedline	233-48094-03	233-48094-02	233-48094-04	233-48094-03
	Nat. Gas Pilot Assembly**	233-47845-05	233-47845-05	233-47845-05	233-47845-05
	LP Gas Burner Assembly				
27	LP Gas Burner Assembly Complete*** **	265-47440-05-53	265-47440-01-60	265-47440-09-50	265-48038-03-52
28	LP Gas Burner**	228-46964-00	228-46964-00	228-46964-00	228-46964-00
	LP Gas Main Burner Orifice**	234-47064-53	234-47064-60	234-47064-50	234-47064-52
20	LP Gas High Altitude Orifice 0 Ft. to 7,000 Ft. (-475 model suffixes) **	234-47064-54	234-47064-54	234-47064-52	234-47064-52
	LP Gas High Altitude Orlice 7,001 Ft. to 10,000 Ft.**	265-51367-02-56	265-51367-02-54	265-51367-02-53	265-51367-02-54
30	Feedline	233-47108-03	233-47108-02	233-47108-04	233-47108-03
	LP Gas Pilot Assembly**	233-47846-05	233-47846-05	233-47846-05	233-47846-05
51	LP to Nat. Gas Conversion Kit	265-45712-72	265-45712-09	265-45712-75	265-45712-10
	LP to Nat. Gas High Altitude Converstion Kit (-475 model suffixes)	265-45712-72	265-45712-74	265-45712-76	265-45712-77
	*Applies to all warranties	Order with item 2			

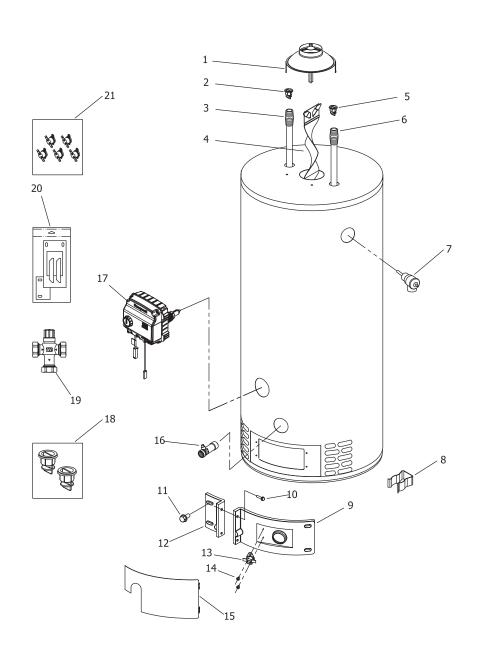
\*Applies to all warranties \*\*Inner door gasket kit recommended

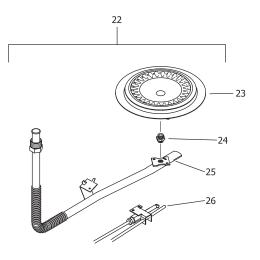
▲ Order with item 2 ▲ ▲ Order with item 5 # Anode may need to be cut to length

\*\*\*Ordering a complete burner assembly may increase delivery time.

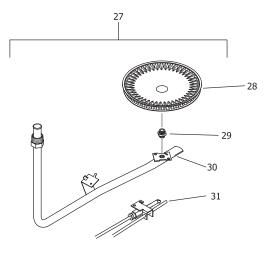
Please order the specific component required for the quickest delivery.







NATURAL GAS BURNER ASSEMBLY



LP GAS BURNER ASSEMBLY

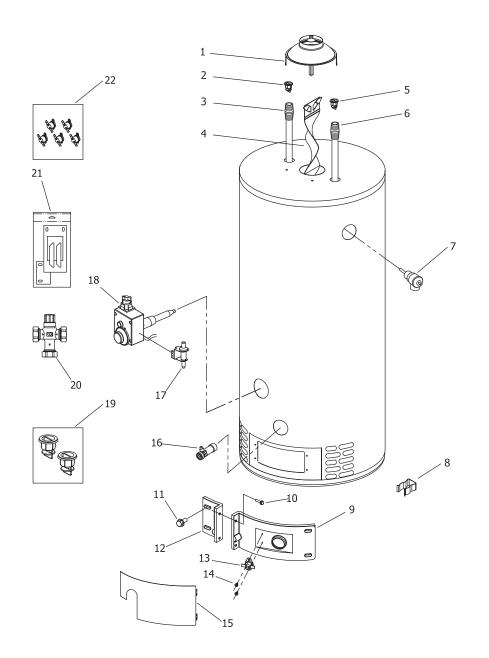


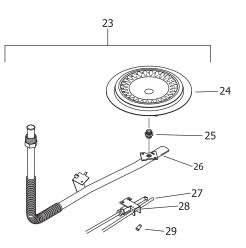
Item	Description	Model	Model	Model		
		RG250L*(N,X)	RG250S*(N,X)	RG250T*(N,X)		
1	Draft Diverter	243-45787-00	239-33081-02-20-15	243-45787-00		
	Heat Trap Insert (Outlet)	239-45167-00	239-45167-00	239-45167-00		
3	Hot Water Outlet Anode (Magnesium) ▲#	224-47776-19	224-47776-19	224-47776-19		
	Hot Water Outlet (Aluminum) ▲#	224-32999-42	224-32999-42	224-32999-42		
	Hot Water Outlet (A420 Aluminum) ▲#	224-49560-10	224-49560-10	224-49560-10		
	Flue Baffle	243-45223-00	243-53148-00	243-44705-00		
	Heat Trap Insert (Inlet)	239-51556-00	239-51556-00	239-51556-00		
6	Cold Water Inlet Dip Tube (PEX) ▲ ▲	229-51230-16	229-51230-14	229-51230-18		
7	T&P Relief Valve	230-40594-02	230-40594-02	230-40594-02		
8	Feedline Clip	239-47475-00	239-47475-00	239-47475-00		
	Right Side Inner Door Complete	239-43963-09	239-43963-06	239-43963-07		
10	Screw-#8-18 x 3/4 HWH	239-44195-00	239-44195-00	239-44195-00		
11	Screw-#10-12 x 3/4 HWH	239-44113-00	239-44113-00	239-44113-00		
12	Left Side Inner Door Complete	239-43968-20	239-43968-18	239-43968-18		
13	Resettable Thermal Switch	239-43676-01	239-43676-01	239-43676-02		
14	Screw-#6-20 x 3/8 PHCR	239-43967-00	239-43967-00	239-43967-00		
15	Outer Door	243-43962-00	243-43962-00	243-43962-00		
16	Brass Drain Valve	265-42351-02	265-42351-02	265-42351-02		
17	Gas Control Direct Replacement (Nat. Gas)	415-52907-02	415-52907-02	415-52907-02		
	Gas Control Direct Replacement (LP Gas)	415-52909-02	415-52909-02	415-52909-02		
	Gas Control Universal Replacement (Nat. Gas)	415-53359-00	415-53359-00	415-53359-00		
	Gas Control Universal Replacement (LP Gas)	415-53360-00	415-53360-00	415-53360-00		
18	Kit-Heat Trap Insert	239-51572-00	239-51572-00	239-51572-00		
	ASSE Approved Mixing Valve (Optional)	239-51778-00	239-51778-00	239-51778-00		
20	Inner Door Gasket Kit	239-44078-00	239-44078-00	239-44078-00		
21	Resettable Thermal Switch Kit (5 pcs.)	265-43676-01	265-43676-01	265-43676-02		
	Natural Gas Burner Assembly					
22	Nat Gas Burner Assembly Complete*** **	265-47439-10-32	265-47439-07-30	265-47439-05-32		
	Nat. Gas Burner**	228-42506-00	228-42506-00	228-42506-00		
	Nat. Gas Main Burner Orifice** (0 Ft. to 2,000 Ft.)	234-41034-32	234-41034-30	234-41034-32		
21	Nat. Gas High Altitude Orifice 0 Ft. to 7,000 Ft. (-475 model suffixes) **	234-41034-36	234-41034-32	234-41034-36		
	Nat. Gas High Altitude Kit 7,001 Ft. to 10,000 Ft.	265-51311-02-40	265-51311-02-35	265-51311-02-40		
25	Feedline	233-48094-05	233-48094-04	233-48094-04		
	Nat. Gas Pilot Assembly**	233-47845-05	233-47845-05	233-47845-05		
20	LP Gas Burner Assembly	200-47040-00	233-47043-03	200-47040-00		
27	LP Gas Burner Assembly Complete*** **	265-48038-05-50	265-47440-08-47	265-48038-04-51		
	LP Gas Burner**	228-46964-00	228-47000-00	228-46964-00		
	LP Gas Main Burner Orifice**	234-47064-50	234-47064-47	234-47064-51		
29	LP Gas High Altitude Orifice 0 Ft. to 7,000 Ft. (-475 model suffixes) **	234-47064-52	234-47064-50	234-47064-53		
	LP Gas High Altitude Onlice 0 Ft. to 7,000 Ft. (-475 model suffixes)	265-51367-02-53	265-51367-02-51	265-51367-02-54		
20	Feedline		243-48039-03			
	LP Gas Pilot Assembly**	233-47108-05		233-47108-04		
31		233-47846-05	233-47846-05	233-47846-05		
	LP to Nat. Gas Conversion Kit	265-45712-78	265-45712-80	265-45712-75		

\*Applies to all warranties \*\*Inner door gasket kit recommended ▲Order with item 2 ▲ Order with item 5 #Anode may need to be cut to length

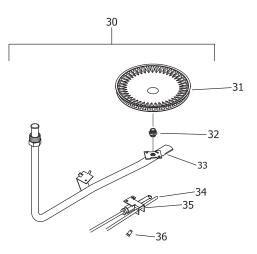
\*\*\*Ordering a complete burner assembly may increase delivery time. Please order the specific component required for the quickest delivery.







NATURAL GAS (BN) BURNER ASSEMBLY



LP GAS (SX) BURNER ASSEMBLY

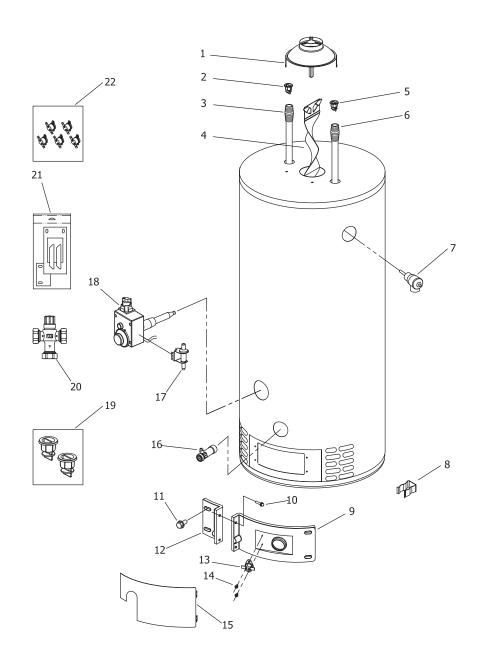


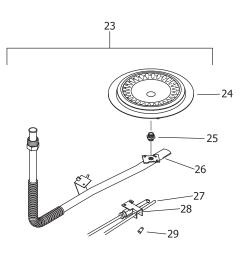
Iten	Description	Model	Model	Model	Model
		RG230S*(N,X)-500	RG230T*(N,X)-500	RG240S*(N,X)-500	RG240T*(N,X)-500
1	Draft Diverter	243-45787-00	243-45787-00	243-45787-00	243-45787-00
2	Heat Trap Insert (Outlet)	239-45167-00	239-45167-00	239-45167-00	239-45167-00
3	Hot Water Outlet Anode (Magnesium) ▲#	224-47776-19	224-47776-19	224-47776-19	224-47776-19
	Hot Water Outlet (Aluminum) ▲#	224-32999-42	224-32999-42	224-32999-42	224-32999-42
	Hot Water Outlet (A420 Aluminum)▲#	224-49560-10	224-49560-10	224-49560-10	224-49560-10
4	Flue Baffle	243-45226-00	243-44639-00	243-52980-00	243-52981-00
5	Heat Trap Insert (Inlet)	239-51556-00	239-51556-00	239-51556-00	239-51556-00
6	Cold Water Inlet Dip Tube (PEX)▲ ▲	229-51230-20	229-51230-19	229-53466-02	229-53466-01
7	T&P Relief Valve	230-40594-02	230-40594-02	230-40594-02	230-40594-02
8	Feedline Clip	239-47475-00	239-47475-00	239-47475-00	239-47475-00
9	Right Side Inner Door Complete (Nat. Gas)	239-43963-03	239-43963-02	239-43963-07	239-43963-05
	Right Side Inner Door Complete (LP Gas)	239-43963-03	239-43963-02	239-43963-07	239-43963-04
10	Screw-#8-18 x 3/4 HWH	239-44195-00	239-44195-00	239-44195-00	239-44195-00
11	Screw-#10-12 x 3/4 HWH	239-44113-00	239-44113-00	239-44113-00	239-44113-00
12	Left Side Inner Door Complete	239-43968-16	239-43968-14	239-43968-18	239-43968-16
13	Resettable Thermal Switch (Nat. Gas)	239-43676-01	239-43676-03	239-43676-02	239-43676-03
14	Screw-#6-20 x 3/8 PHCR	239-43967-00	239-43967-00	239-43967-00	239-43967-00
15	Outer Door	243-43962-00	243-43962-00	243-43962-00	243-43962-00
16	Brass Drain Valve	265-42351-02	265-42351-02	265-42351-02	265-42351-02
17	Piezo Igniter Kit	243-43450-00	243-43450-00	243-43450-00	243-43450-00
18	T-Stat Direct Replacement (Natural Gas)	265-46181-02	265-46181-02	265-46181-02	265-46181-02
	T-Stat Direct Replacement (LP Gas)	265-46182-02	265-46182-02	265-46182-02	265-46182-02
19	Kit-Heat Trap Insert	239-51572-00	239-51572-00	239-51572-00	239-51572-00
20	ASSE Approved Mixing Valve (Optional)	239-51778-00	239-51778-00	239-51778-00	239-51778-00
21	Inner Door Gasket Kit	239-44078-00	239-44078-00	239-44078-00	239-44078-00
22	Resettable Thermal Switch Kit (5 pcs.)	265-43676-01	265-43676-03	265-43676-02	265-43676-03
	Natural Gas Burner Assembly				
23	Nat Gas Burner Assembly Complete*** **	265-47439-07-38	265-47439-02-36	265-47439-04-32	265-47439-04-32
24	Nat. Gas Burner**	228-42506-00	228-42506-00	228-42506-00	228-42506-00
25	Nat. Gas Main Burner Orifice**	234-41034-38	234-41034-36	234-41034-32	234-41034-32
26	Feedline	233-48094-03	233-48094-02	243-43971-04	233-48094-03
27	Pilot Assembly Thermocouple	233-46501-24	233-46501-24	233-46501-24	233-46501-24
28	Nat. Gas Pilot Assembly**	233-46277-06	233-46277-06	233-46277-06	233-46277-06
29	Nat. Pilot Assembly Orifice	234-46502-05	234-46502-05	234-46502-05	234-46502-05
	LP Gas Burner Assembly				
30	LP Gas Burner Assembly Complete*** **	265-47115-03-53	265-47440-01-60	265-47440-09-50	265-47115-03-52
31	LP Gas Burner**	228-46964-00	228-46964-00	228-46964-00	228-46964-00
32	LP Gas Main Burner Orifice**	234-47064-55	234-47064-60	234-47064-50	234-47064-52
33	Feedline	233-47108-03	233-47108-02	233-47108-04	233-47108-03
34	Pilot Assembly Thermocouple	233-46501-24	233-46501-24	233-46501-24	233-46501-24
35	LP Gas Pilot Assembly**	233-46278-04	233-46278-04	233-47846-07	233-46278-04
36	LP Pilot Assembly Orifice	234-46502-02	234-46502-02	234-46502-02	234-46502-02

\*Applies to all warranties \*\*Inner door gasket kit recommended ▲Order with item 2 ▲ ▲Order with item 5 #Anode may need to be cut to length

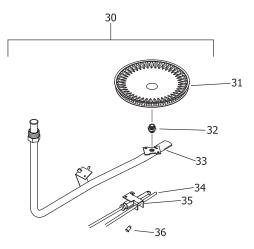
\*\*\*Ordering a complete burner assembly may increase delivery time. Please order the specific component required for the quickest delivery.







NATURAL GAS (BN) BURNER ASSEMBLY



LP GAS (SX) BURNER ASSEMBLY



Item	Description	Model	Model	Model
		RG250L*(N,X)-500	RG250S*(N,X)-500	RG250T*(N,X)-500
1	Draft Diverter	243-45787-00	239-33081-02-20-15	243-45787-00
2	Heat Trap Insert (Outlet)	239-45167-00	239-45167-00	239-45167-00
3	Hot Water Outlet Anode (Magnesium)▲#	224-47776-19	224-47776-19	224-47776-19
	Hot Water Outlet (Aluminum)▲#	224-32999-42	224-32999-42	224-32999-42
	Hot Water Outlet (A420 Aluminum)▲#	224-49560-10	224-49560-10	224-49560-10
4	Flue Baffle	243-45223-00	243-53148-00	243-44705-00
5	Heat Trap Insert (Inlet)	239-51556-00	239-51556-00	239-51556-00
6	Cold Water Inlet Dip Tube (PEX)▲▲	229-51230-20	229-51230-14	229-51230-18
7	T&P Relief Valve	230-40594-02	230-40594-02	230-40594-02
8	Feedline Clip	239-47475-00	239-47475-00	239-47475-00
9	Right Side Inner Door Complete	239-43963-09	239-43963-06	239-43963-07
10	Screw-#8-18 x 3/4 HWH	239-44195-00	239-44195-00	239-44195-00
11	Screw-#10-12 x 3/4 HWH	239-44113-00	239-44113-00	239-44113-00
12	Left Side Inner Door Complete	239-43968-20	239-43968-18	239-43968-18
13	Resettable Thermal Switch	239-43676-01	239-43676-01	239-43676-02
14	Screw-#6-20 x 3/8 PHCR	239-43967-00	239-43967-00	239-43967-00
15	Outer Door	243-43962-00	243-43962-00	243-43962-00
16	Brass Drain Valve	265-42351-02	265-42351-02	265-42351-02
17	Piezo Igniter Kit	243-43450-00	243-43450-00	243-43450-00
18	T-Stat Direct Replacement (Natural Gas)	265-46181-02	265-46181-02	265-46181-02
	T-Stat Direct Replacement (LP Gas)	265-46182-02	265-46182-02	265-46182-02
19	Kit-Heat Trap Insert	239-51572-00	239-51572-00	239-51572-00
20	ASSE Approved Mixing Valve (Optional)	239-51778-00	239-51778-00	239-51778-00
21	Inner Door Gasket Kit	239-44078-00	239-44078-00	239-44078-00
22	Resettable Thermal Switch Kit (5 pcs.)	265-43676-01	265-43676-01	265-43676-02
	Natural Gas Burner Assembly			
23	Nat Gas Burner Assembly Complete*** **	265-47439-10-32	265-47439-07-30	265-47439-05-32
24	Nat. Gas Burner**	228-42506-00	228-42506-00	228-42506-00
25	Nat. Gas Main Burner Orifice**	234-41034-32	234-41034-30	234-41034-32
26	Feedline	233-48094-05	233-48094-04	233-48094-04
27	Pilot Assembly Thermopile	233-46501-24	233-46501-24	233-46501-24
28	Nat. Gas Pilot Assembly**	233-46277-04	233-46277-04	233-46277-04
29	Pilot Assembly Orifice	234-46502-05	234-46502-05	234-46502-05
	LP Gas Burner Assembly			
30	LP Gas Burner Assembly Complete*** **	265-48038-05-50	265-47440-08-47	265-47115-04-51
31	LP Gas Burner**	228-46964-00	228-47000-00	228-46964-00
32	L.P. Gas Main Burner Orifice**	234-47064-50	234-47064-47	234-47064-51
33	Feedline	233-47108-05	233-47108-04	233-47108-04
34	Pilot Assembly Thermopile	233-46501-24	233-46501-24	233-46501-24
35	LP Gas Pilot Assembly**	233-46278-03	233-46278-03	233-46278-03
36	Pilot Assembly Orifice	234-46502-02	234-46502-02	234-46502-02

\*Applies to all warranties \*\*Inner door gasket kit recommended ▲ Order with item 2 ▲ Order with item 5 #Anode may need to be cut to length

\*\*\*Ordering a complete burner assembly may increase delivery time. Please order the specific component required for the quickest delivery.





Ambler, PA

For U.S. and Canada field service, contact your professional installer or local Bradford White sales representative.

Sales/800-523-2931

Technical Support/800-334-3393 Email/techserv@bradfordwhite.com

Warranty/**800-531-2111** Email/**warranty@bradfordwhite.com** 

Service Parts/800-538-2020 Email/Parts@bradfordwhite.com

International: international@bradfordwhite.com



Halton Hills, Ontario, Canada

Sales & Technical Support/866-690-0961 905-203-0600

Fax/905-636-0666

Email

Warranty/**bwccwarranty@bradfordwhite.com** Technical Support/**BWCCTech@bradfordwhite.com** Parts/**orders@bradfordwhitecanada.com** Orders/**ca.orders@bradfordwhite.com** 

www.bradfordwhite.com