

www.elklighting.com

3006





CATALOG 3006

SAFEGUAR DING TRADITION CHALLENGI



COLLABORATION

Working in unison, our design team incorporates the latest "next-trend" materials and techniques across our complete line of lighting, furniture, art, and accessory brands. Together, these creative threads form an array of complimentary home furnishing options.

CRAFTSMANSHIP

From inspiration to design, our curators carefully select quality materials and the appropriate techniques to capture the essential elements of each collection. The character, depth, and richness of the finished pieces reflect the ingenuity and passion of our collective desire to distinguish and define our brand.





TRADITION

For more than 30 years, discerning customers have known the ELK name to be synonymous with a commitment to transcend the boundaries of innovation and style while offering artful lighting and décor products.



THE UBIQUITY OF NATURE'S INSPIRATION FUELS OUR MINDS AND CAPTIVATES OUR HEART

COMMUNITY

The foundation of our social responsibility programs is ingrained in the ideal that the support given today benefits the generations of tomorrow. We provide aid to organizations such as Habitat for Humanity, Concourse for Kids, the Embrace Kids Foundation, and many local community programs. We also fight global deforestation through a semi-annual tree planting initiative and limit the use of natural resources through implementation of the latest energy- saving lighting technologies.









INNOVATION

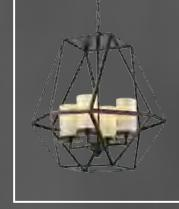
Our award-winning, international team of designers and engineers brings visionary thinking to the ELK productdevelopment process; we constantly strive to echo themes from the past while creating the styles of the future. In this quest, we uphold a pioneering role in the development of technical and aesthetic aspects that challenge convention.





RESTORATION

CLASSICS 176



TRANSITIONAL 320





CEILING 484





Swingarms 646



POCKET SCONCES 658



GAME ROOM





NOVELTY 690

OUTDOOR 696



bath and spa 520



MINI PENDANTS 588



CLICKPLATES 796



medallions 800

COLLECTIONS RESTORATION



Insulator Glass 136

Menlow Park 140

-2

Schoolhouse Flushes 156

Restoration Pendants 157

Restoration

Flushes

158

Urban Lodge 169



Early American 170



h

A

<u>8</u>

11.

1.2

146

Bergen

148



Norwich 162



Chapman 171

Jonas

172

Danica



Glendora 164

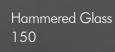


Cog and Chain 174

Watersphere 149



Purcell 165





Ephrata 166

Café

Quinton Parlor 152



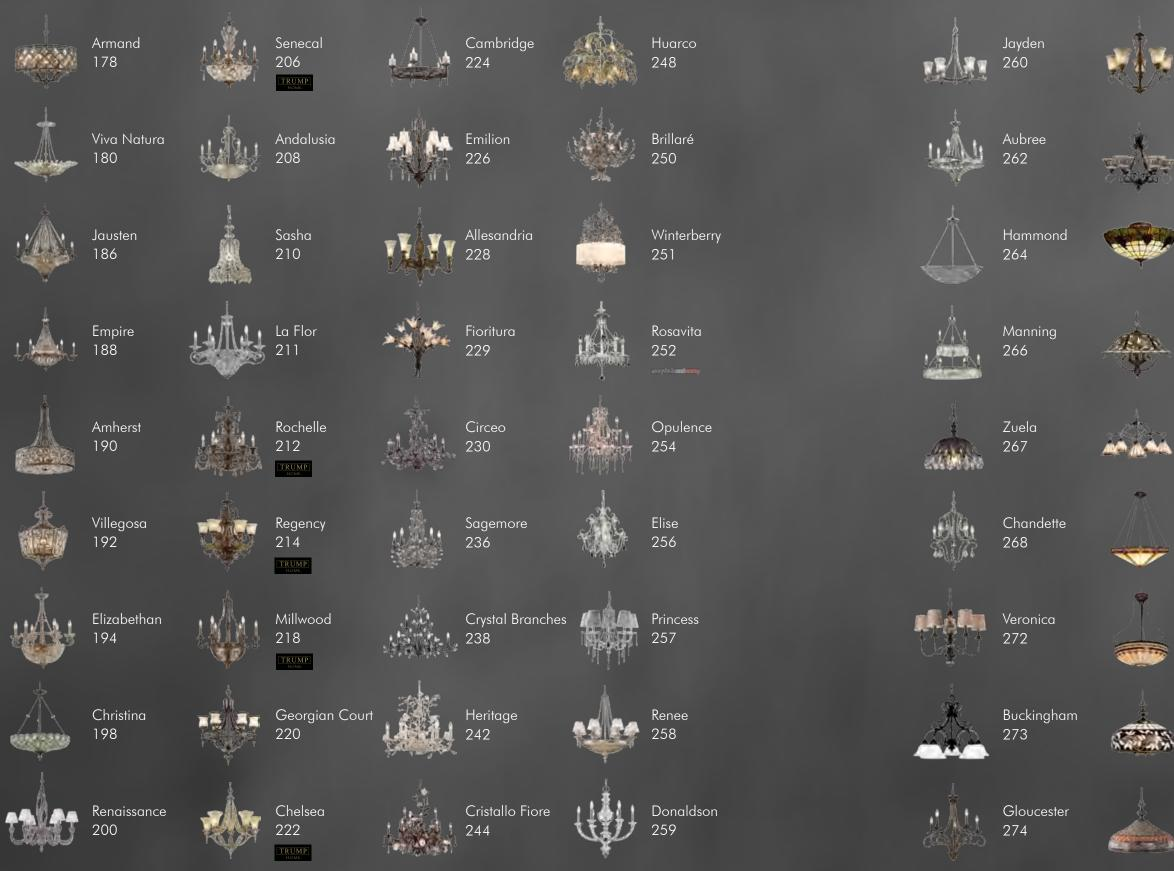
Schoolhouse Pendants 154



Strasburg 168



CLASSICS





Lawrenceville 276



Tiffany Buckingham 278

Grapevine







Rosedale Dragonfly 298

Mix-N-Match

Shades

Brimford

294

Barringer 300

Mica Filigree 302



Yorkville 310



Fenton 311



Helene 312



Latham 282

281



Grape Trellis 284



Filigree

286



Abington 305

Mica

304



French Damask 315



Diamond Ring 288







Jewelstone 292



308

Crystal Spring 306

Chester

Cheltenham

309



Preston 316



Linoka 318

Conley 319

www.elklighting.com @ELK 9



Lavery 313

Decostar





TRANSITIONAL

MODERN





398



Crestwood 399



Geoweb 412

Roxa 413



Corisande 426

0



Refraction 428



402

10



Reilly

416

418

Vasso Chromo

R. A

432



Starburst 434

Zebula

438

440

Twilight



Cumberland 405



Lindhurst





408



Cubix 410

Tetra

411



Cubist



 \mathbf{T}

Lindsey 420

419

Chapeau 423



Crystal Orbs



Light Spheres 441

Crystal Sphere 442



Saturn 443

MODERN





Optix

456

Zoey

458

Parisienne

Molecular

Winter Forest

460

462

464

Viviana

Autumn Breeze

465

466

Crystals

467









X



Mariana 446



450

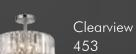


Linisfarne 451



Crystal Flushmounts 452











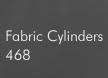














Sunrise

Modern Organics

470

Regis 472

Skyline

473

Zarah

Anastasia

474

475

Medina

Woodland

Genevieve

476

478

480





Corrugated Glass



Encased Crystals 523

524

Chiseled Glass

THE

Braxton 526



Ventor 528

Willow Bend



Amherst 530





Santa Monica













Andalusia 531



532







Talmage 534









 \simeq H

Optix 543

> Crystal Wave 544



Elysburg 552

2

Refraction 556



Lindale 545

Crystallure 546



558



Sculptive 537





Retrospectives 559



Epsom 538

539



Matrix 547

Contour

548

Arches

549

4



Utica 560

Northport 561





Reilly 540



Spiva 541



Calais 542



New Haven 551

Eastbrook

550



Pemberton 562

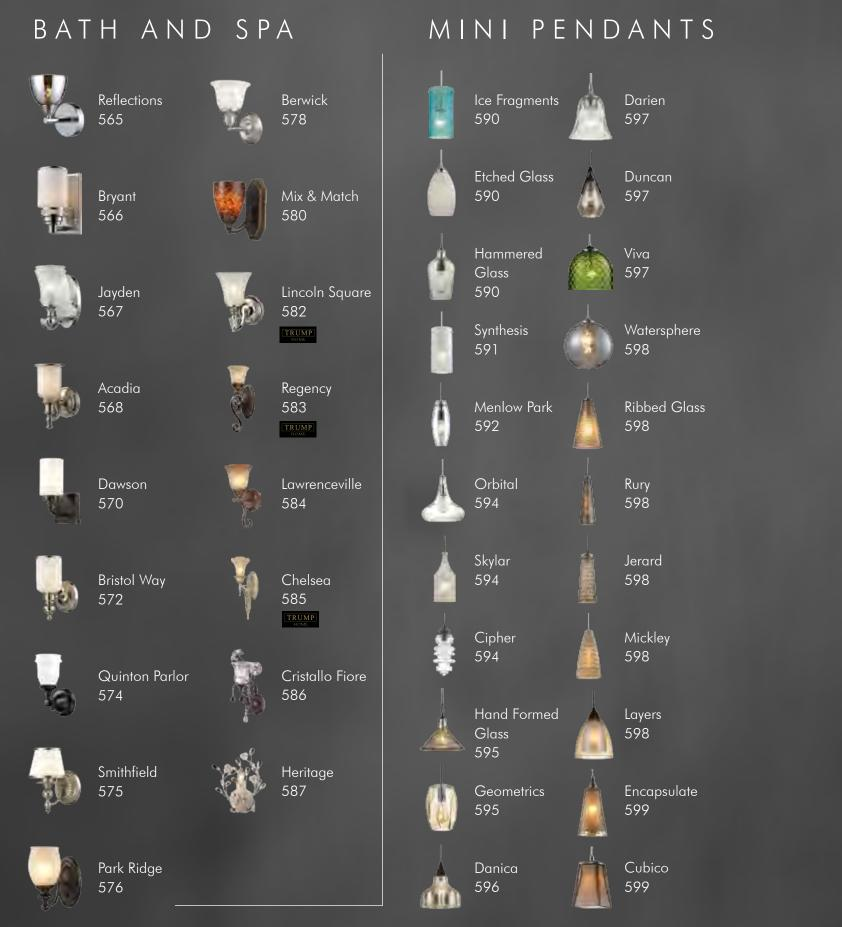


Freeland 563



Serenity 564

www.elklighting.com * ELK 13







Pierra 610

Favela 610

> Favelita 610

Iridescence 611

Formations 611

Molten 611

Vortex 611

Mini Vortex 611

Galaxy 612

Tidewaters 612

Cilindro

613

Abstractions

609

Geologic



609



Fissure 607

Fission

Curvalo

607

607





609

Granite

609

Sandstone

 Δ

www.elklighting.com @ELK 15

MINI PENDANTS



OUTDOOR







Lapuente 703





Croftwell



ÍÌ

Freeport 707



Sedona 708



Morganview 710



San Gabriel 714

Kanso 716

TIT

2.5

+

Newlton al and the set of the local diversion of the 718

San Fernando 720

721

Madison

Costa Mesa

722

724

Rustica

726



Maritime 730

Madagascar

728



Â

3

F

Meadowview 735

Marina

734



Insulator Glass

Streetside Cafe 737

Portside 11 738



Westport 739



Village Lantern







- Barnside 742





Wikshire 744



Worthington 745



Burlington 746



Barrington Gate 748





Tuscany Coast 750



Glendale 752



Riverdale 754



Lafayette 755



Wellington Park 756



Provincial 759





Forged Provincial

Forged Brookridge

Forged Lancaster 764



Acadiana 780

Central Square

781



Maryville 786



Grande Isle 790



Bayou 794

www.elklighting.com @ELK 17

Bristol

771

Taos 772

Orlean

Logansport

774

776

Anise

778

U

H

١.

Ũ



11





Forged Jefferson

766

Jefferson

Landings

769

Manor

770











SLATINGTON

31239/9

The Slatington collection exhibits an industrial inspired design using layers of metal to create a machine-like presence. The cylindrical shapes are complemented by a wire mesh to further contribute to the restoration appeal. Brushed Nickel accents highlight key details against the Silvered Graphite finish.

1









ITEM NO.	BULB	W
31235/1	(1) 60W Med.	6"
31236/1	(1) 60W Med.	6"
31237/6	(6) 60W Med.	22"
31238/6	(6) 60W Med.	22"
31239/9	(9) 60W Med.	28″

* Bulb #1092 optional









H	MAX. H	EXI.	WEIGHT	ADDITIONAL DETAILS
13"		5"	2 lbs.	
11"	50"		3 lbs.	(1) 6", (1) 12" & (1) 18" extension rods w/hang straight included
4"	50"		7 lbs.	(1) 6", (1) 12" & (1) 24" extension rods w/hang straight included
14"	59"		10 lbs.	(1) 6", (1) 12" & (1) 24" extension rods w/hang straight included
14"	59"	1 – 1	14 lbs.	(1) 6", (1) 12" & (1) 24" extension rods w/hang straight included







L A B O R A T O R Y

This collection was cleverly designed around our filament tube shaped bulbs by incorporating them into the actual shape of the Weathered Zinc framework. With a socket on one end and a faux socket on the other, the bulbs seem to form a continuous electrified circuit.

ITEM NO.	BULB	W	Н	MAX. H	EXT.	WEIGHT	ADDITIONAL DETAILS
66890/1	(1) 60W Med.	5"	20"		4"	2 lbs.	ADA Compliant, Bulb #1103 optional
66891/1	(1) 60W Med.	14"	15"		3"	3 lbs.	ADA Compliant, Bulb #1099 optional
66892/1*	(1) 60W Med.	14"	14"	58"		3 lbs.	Bulb #1099 optional
66893/4*	(4) 60W Med.	44"	11"	60"	11"	6 lbs.	Bulb #1103 optional
66894/6*	(6) 60W Med.	20"	28"	76"		8 lbs.	Bulb #1099 optional

* (1) 6", (1) 12" & (1) 24" extension rods w/hang straight included





G A R R E T T

The Garrett collection reveals a stunning display of large scaled, solid prismatic crystals that are precisely cut for maximum refraction of light. The pieces are set on a minimalist Oil Rubbed Bronze finished frame to further accentuate the windows of crystal.





ITEM NO.	BULB	W
31565/4	(4) 60W Cand.	14"
31566/5	(5) 60W Cand.	18″
31567/6	(6) 60W Cand.	24"
31790/1	(1) 60W Cand.	6"
31791/1	(1) 60W Med.	7"
31792/1	(1) 60W Med.	9"

Н	MAX. H	EXT.	WEIGHT	ADDITIONAL DETAILS
13"	51"	_	23 lbs.	Bulb #1101 optional
16"	54"	_	36 lbs.	Bulb #1101 optional
15"	55"		53 lbs.	Bulb #1101 optional
10"		6"	6 lbs.	Bulb #1101 optional
15"	54"		12 lbs.	Bulb #1102 optional
16"	55"	- 1	16 lbs.	Bulb #1102 optional





57051/1

R U T H E R F O R D

This series has a smooth curving profile adorned with a decorative link casting adding to the restoration appeal of these designer pendants. The edge of the metal shade is defined by a ring that has period-authentic thumbscrews and a frosted glass diffuser. Finishes include Polished Nickel, Polished Nickel/Gloss white, Brushed Nickel, Oil Rubbed Bronze, Polished Nickel/Weathered Zinc, and Brushed Antique Brass/Oil Rubbed Bronze.

ITEM NO.	BULB	W	Н	MAX. H	EXT.	WEIGHT	ADDITIONAL DETAILS
57031/1	(1) 100W Med.	15"	13"	52"	-	6 lbs.	Polished Nickel finish
57041/1	(1) 100W Med.	15"	13"	52"	- 1	6 lbs.	Gloss White Shade, Polished Nickel finish
57051/1	(1) 100W Med.	15"	13"	52"		6 lbs.	Brushed Nickel finish
57061/1	(1) 100W Med.	15"	13"	52"	40-) - (6 lbs.	Oil Rubbed Bronze finish
57081/1	(1) 100W Med.	15"	13"	52"		6 lbs.	Weathered Zinc Shade, Polished Nickel finish

* (1) 6", (1) 12" & (1) 18" extension rods w/hang straight included on all above





R	U	Т	Н	Е	R	F	0	R	D	

ITEM NO.	BULB	W	Н	MAX. H	EXT.	WEIGHT	ADDITIONAL DETAILS
57030/1	(1) 60W Med.	9"	13"	51"	-	4 lbs.	Polished Nickel finish
57032/1	(1) 100W Med.	18"	14"	52"		8 lbs.	Polished Nickel finish
57040/1	(1) 60W Med.	9"	13"	51"	57 - 04	4 lbs.	Gloss White Shade, Polished Nickel finish
57042/1	(1) 100W Med.	18"	14"	52"	-	8 lbs.	Gloss White Shade, Polished Nickel finish
57050/1	(1) 60W Med.	9"	13"	51"		4 lbs.	Brushed Nickel finish
57052/1	(1) 100W Med.	18"	14″	52"		8 lbs.	Brushed Nickel finish
57060/1	(1) 60W Med.	9"	13"	51"		4 lbs.	Oil Rubbed Bronze finish
57062/1	(1) 100W Med.	18"	14″	52"		8 lbs.	Oil Rubbed Bronze finish
57080/1	(1) 60W Med.	9"	13"	51"	- 1	4 lbs.	Weathered Zinc Shade, Polished Nickel finish
57082/1	(1) 100W Med.	18"	14"	52"		8 lbs.	Weathered Zinc Shade, Polished Nickel finish













ITEM NO.	BULB	W	Н	MAX. H	EXT.	WEIGHT	ADDITIONAL DETAILS
66850/1	(1) 100W Med.	8"	12"	52"		4 lbs.	Brushed Nickel finish
66852/1	(1) 100W Med.	13"	14"	54"	1 <u>-</u> 1	4 lbs.	Brushed Nickel finish
66860/1	(1) 100W Med.	8"	12"	52"	_	4 lbs.	Oil Rubbed Bronze finish
66862/1	(1) 100W Med.	13"	14"	54"	-	4 lbs.	Oil Rubbed Bronze finish
66870/1	(1) 100W Med.	8"	12"	52"	-	4 lbs.	Gloss White Shade, Polished Chrome finish
66872/1	(1) 100W Med.	13"	14"	54"		4 lbs.	Gloss White Shade, Polished Chrome finish
66880/1	(1) 100W Med.	8"	12"	52"	0 -	4 lbs.	Weathered Zinc shade, Polished Nickel finish
66882/1	(1) 100W Med.	13"	14"	54"		4 lbs.	Weathered Zinc shade, Polished Nickel finish

* (1) 6", (1) 12" & (1) 18" extension rods w/hang straight included on all above

CAROLTON

With a vintage industrial look, the Carolton collection is crafted of a large spun shade, accented with die-cast aluminum hardware and an open bottom for direct lighting. Choose between stem mounted or pulldown pendant options. Finishes include Brushed Nickel, Oil Rubbed Bronze, Gloss White/Polished Chrome, and Weathered Zinc/Polished Nickel.





CAROLTON

(1) 100W Med.

66883/1



Н	MAX. H	EXT.	WEIGHT	ADDITIONAL DETAILS
12"	39-71"		5 lbs.	Brushed Nickel finish
14″	39-71"		7 lbs.	Brushed Nickel finish
12"	39-71"		5 lbs.	Oil Rubbed Bronze finish
14"	39-71"		7 lbs.	Oil Rubbed Bronze finish
12"	39-71"		5 lbs.	Gloss White Shade, Polished Chrome finish
14"	39-71"		7 lbs.	Gloss White Shade, Polished Chrome finish
12"	39-71"		5 lbs.	Weathered Zinc shade, Polished Nickel finish
14"	39-71"		7 lbs.	Weathered Zinc shade, Polished Nickel finish



CHADWICK

The Chadwick collection reflects the beauty of hand-turned craftsmanship inspired by early 20th century lighting and antiques that have surpassed the test of time. This robust collection features detailing appropriate for classic or transitional décors. Finishes include Polished Nickel, Satin Nickel, Antique Copper, Oiled Bronze and Gloss White. Frosted glass diffusers and various dome options, including glass, seedy glass and metal allow for adaptability to almost any design scheme.



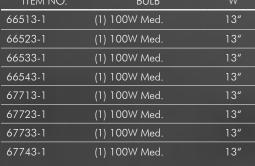
ITEM NO.	BULB	W	Н	EXT.	WEIGHT	ADDITIONAL DETAILS
66114-1	(1) 100W Med.	13"	14"	17 - - 17	5 lbs.	Polished Nickel finish
66118-1	(1) 100W Med.	17"	14"		9 lbs.	Polished Nickel finish
66124-1	(1) 100W Med.	13"	14"		5 lbs.	Satin Nickel finish
66128-1	(1) 100W Med.	17"	14"	liot-spo	9 lbs.	Satin Nickel finish
66134-1	(1) 100W Med.	13"	14"		5 lbs.	Oiled Bronze finish
66138-1	(1) 100W Med.	17"	14"	_	9 lbs.	Oiled Bronze finish
66144-1	(1) 100W Med.	13"	14"	8 do - 8 d	5 lbs.	Antique Copper finish
66148-1	(1) 100W Med.	17"	14"		9 lbs.	Antique Copper finish

* 1-6" and 2-12" extension rods with hang straight included on all above

LED option LED option available. When ordering include -LED after item number.







* 1-6" and 2-12" extension rods with hang straight included on all above





Н	MAX. H	EXT.	WEIGHT	ADDITIONAL DETAILS
14"	46"	_	6 lbs.	Polished Nickel finish, 3' of chain optional
14"	46"	<u> </u>	6 lbs.	Satin Nickel finish, 3' of chain optional
14"	46"		6 lbs.	Oiled Bronze finish, 3' of chain optional
14"	46"		6 lbs.	Antique Copper finish, 3' of chain optional
14"	46"		5 lbs.	Bulb #1102 optional, Polished Nickel finish
14"	46"	-	5 lbs.	Bulb #1102 optional, Satin Nickel finish
14"	46"		5 lbs.	Bulb #1102 optional, Oiled Bronze finish
14"	46"		5 lbs.	Bulb #1102 optional, Antique Copper finish





66423-1 (1) 100W Med. 66433-1 66443-1

(1) 100W Med.

(1) 100W Med.

66123-1 66133-1

66413-1

* 1-6" and 2-12" extension rods with hang straight included on all above



66443-1

W	Н	EXT.	WEIGHT	ADDITIONAL DETAILS
13"	14"		8 lbs.	Polished Nickel finish with White Glass
13"	14"		8 lbs.	Satin Nickel finish with White Glass
13"	14"	—	8 lbs.	Oiled Bronze finish with Amber Glass
13"	14"		8 lbs.	Antique Copper finish with White Glass
13"	14"		8 lbs.	Polished Nickel finish with Cappa Shells
13"	14"		8 lbs.	Satin Nickel finish with Cappa Shells
13"	14"		8 lbs.	Oiled Bronze finish with Cappa Shells
13"	14"		8 lbs.	Antique Copper finish with Cappa Shells
13"	14"		8 lbs.	Oiled Bronze finish with White Glass

LED option LED option available. When ordering include -LED after item number.



(1) 100W Med.

(1) 100W Med.

(1) 100W Med.

66525-1

66526-1

67722-1

67732-1



67742-1

8″

8"

13"

8" 8″





67722-1	

		EV/T		
Н	MAX. H	EXT.	WEIGHT	ADDITIONAL DETAILS
14"	46"	-	5 lbs.	Polished Nickel finish, Gloss White shade
14"	46"		5 lbs.	Satin Nickel finish, Gloss White shade
14"	46"	-	5 lbs.	Polished Nickel finish, Gloss White shade
14"	46"	-	5 lbs.	Satin Nickel finish, Gloss White shade
14"	47"	_	9 lbs.	Polished Nickel finish, Gloss White shade
14"	47"		9 lbs.	Satin Nickel finish, Gloss White shade
14"	46"	-	5 lbs.	Bulb #1092 optional, Antique Copper finish
14"	46"	_	5 lbs.	Bulb #1092 optional, Oiled Bronze finish
14"	46"	0-	5 lbs.	Bulb #1092 optional, Polished Nickel finish
14″	46"		5 lbs.	Bulb #1092 optional, Satin Nickel finish



ITEM NO.	BULB	W	Н	EXT.
66119-1*	(1) 100W Med.	8"	14"	-
66120-3*	(3) 100W Med.	22"	18"	
66139-1*	(1) 100W Med.	8"	14"	
66149-1*	(1) 100W Med.	8"	14"	
66159-1*	(1) 100W Med.	8"	14"	_



	Satin Nickel finish
s.	Satin Nickel finish
	Oiled Bronze finish
	Antique Copper finish
	Polished Nickel finish

C H A D W I C K

5 lbs 13 lb 5 lbs 5 lb 5 lbs

66771-1

66761-1



66760-1

ITEM NO.	BULB	W	Н	EXT.	WEIGHT	ADDITIONAL DETAILS
11443/3	(3) 60W Cand.	15"	5"	- 1	8 lbs.	Polished Nickel finish, clear ribbed glass
11453/3	(3) 60W Cand.	15"	5"		8 lbs.	Oiled Bronze finish, clear ribbed glass
11463/3	(3) 60W Cand.	15"	5"		8 lbs.	Brushed Nickel finish, clear ribbed glass
66751-1*	(1) 100W Med.	7"	16"		6 lbs.	Antique Copper finish, Bulb #1092 optional
66760-1	(1) 100W Med.	7"	15"	8"	6 lbs.	Oiled Bronze finish, Bulb #1092 optional
66761-1*	(1) 100W Med.	7"	16"		6 lbs.	Oiled Bronze finish, Bulb #1092 optional
66771-1*	(1) 100W Med.	7"	16"		6 lbs.	Satin Nickel finish, Bulb #1092 optional
66780-1	(1) 100W Med.	7"	15"	8"	6 lbs.	Polished Nickel finish, Bulb #1092 optional
66781-1*	(1) 100W Med.	7"	16"		6 lbs.	Polished Nickel finish, Bulb #1092 optional

* 1-6" and 2-12" extension rods with hang straight included Brushed Nickel finish is the same as our Satin Nickel finish.





Commission i	
66111-2	



66131-2



	ITEM NO.	BULB
	66110-1	(1) 100W Med.
	66111-2	(2) 60W Med.
	66121-2	(2) 60W Med.
<u>_</u>	66130-1	(1) 100W Med.
	66131-2	(2) 60W Med.
	66141-2	(2) 60W Med.
	66630-1	(1) 100W Med.
	66631-2	(2) 60W Med.

(1) 100W Med. Polished Nickel finish with White Glass 66122-1* (1) 100W Med. Satin Nickel finish with White Glass 6 lbs. 66132-1* (1) 100W Med. Oiled Bronze finish with Amber Glass 6 lbs. 66142-1* (1) 100W Med. Antique Copper finish with White Glass 66632-1* (1) 100W Med. Oiled Bronze finish with White Glass 6 lbs.

* 1-6" and 2-12" extension rods with hang straight included

CHADWICK









W	Н	EXT.	WEIGHT	ADDITIONAL DETAILS
5"	13"	7"	4 lbs.	Polished Nickel finish with White Glass
13"	5"		6 lbs.	Polished Nickel finish with White Glass
13"	5"		6 lbs.	Satin Nickel finish with White Glass
5"	13"	7"	4 lbs.	Oiled Bronze finish with Amber Glass
13"	5"		6 lbs.	Oiled Bronze finish with Amber Glass
13"	5"		6 lbs.	Antique Copper finish with White Glass
5"	13"	7"	4 lbs.	Oiled Bronze finish with White Glass
13"	5"		6 lbs.	Oiled Bronze finish with White Glass

LED option LED option available. When ordering include -LED after item number.





THE REAL PROPERTY AND INCOME.



ITEM NO.	BULB	W	Н	EXT.	WEIGHT	ADDITIONAL DETAILS
66410-1	(1) 100W Med.	5"	13"	7"	4 lbs.	Polished Nickel finish with Cappa Shells
66411-2	(2) 60W Med.	13"	5"		6 lbs.	Polished Nickel finish with Cappa Shells
66412-1*	(1) 100W Med.	6"	17"		6 lbs.	Polished Nickel finish with Cappa Shells
66421-2	(2) 60W Med.	13"	5"		6 lbs.	Satin Nickel finish with Cappa Shells
66422-1*	(1) 100W Med.	6"	17"		6 lbs.	Satin Nickel finish with Cappa Shells
66430-1	(1) 100W Med.	5"	13"	7"	4 lbs.	Oiled Bronze finish with Cappa Shells
66431-2	(2) 60W Med.	13"	5"		6 lbs.	Oiled Bronze finish with Cappa Shells
66432-1*	(1) 100W Med.	6"	17"		6 lbs.	Oiled Bronze finish with Cappa Shells
66441-2	(2) 60W Med.	13"	5"		6 lbs.	Antique Copper finish with Cappa Shells
66442-1*	(1) 100W Med.	6"	17"	tol , - /	6 lbs.	Antique Copper finish with Cappa Shells

* 1-6" and 2-12" extension rods with hang straight included










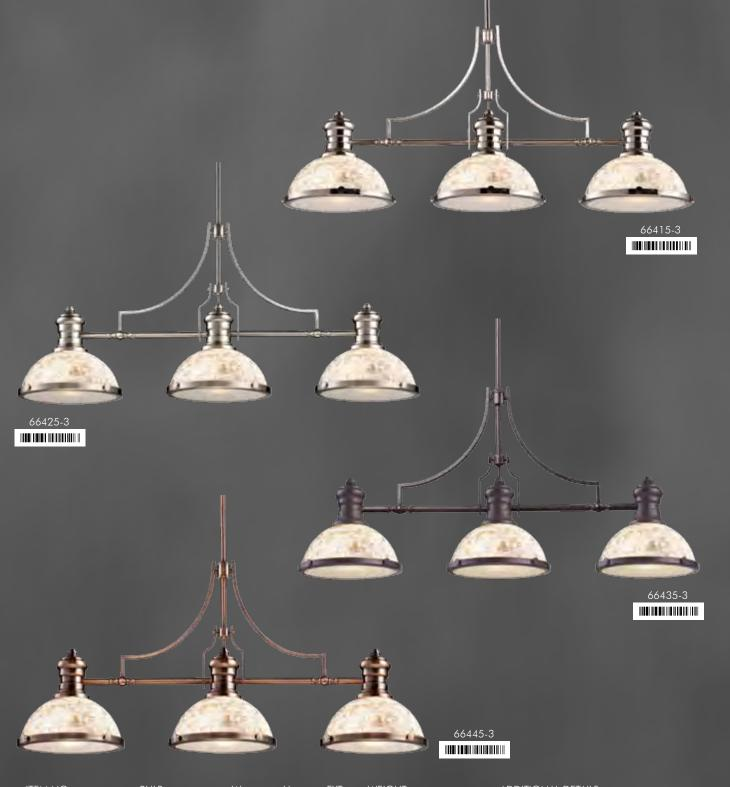


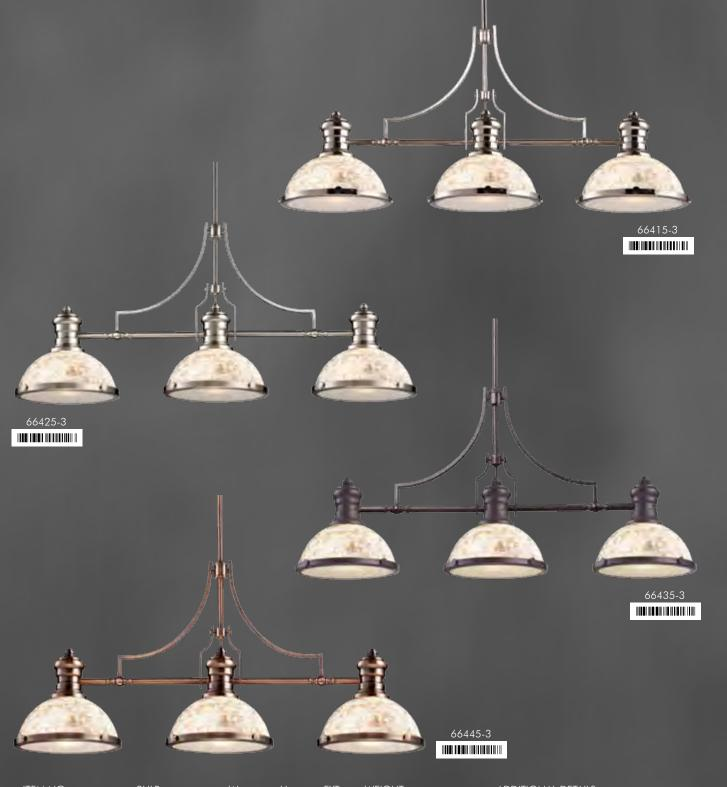
ITEM NO.	BULB	W	Н	MAX. H	EXT.	WEIGHT	ADDITIONAL DETAILS
66115-3	(3) 100W Med.	47"	21"	53"	13"	15 lbs.	Polished Nickel finish
66125-3	(3) 100W Med.	47"	21"	53"	13"	15 lbs.	Satin Nickel finish
66135-3	(3) 100W Med.	47"	21"	53"	13"	15 lbs.	Oiled Bronze finish
66145-3	(3) 100W Med.	47"	21"	53"	13"	15 lbs.	Antique Copper finish
66155-3	(3) 100W Med.	47"	21"	53"	13"	15 lbs.	Polished Nickel finish, Gloss White shades
66165-3	(3) 100W Med.	47"	21"	53"	13"	15 lbs.	Satin Nickel finish, Gloss White shades

C H A D W I C K

66165-3







ITEM NO.	BULB	W	Н	EXT.	WEIGHT	ADDITIONAL DETAILS
66215-3	(3) 100W Med.	47"	21"	13"	24 lbs.	Polished Nickel finish with White Glass
66225-3	(3) 100W Med.	47"	21"	13"	24 lbs.	Satin Nickel finish with White Glass
66235-3	(3) 100W Med.	47"	21"	13"	24 lbs.	Oiled Bronze finish with Amber Glass
66245-3	(3) 100W Med.	47"	21"	13"	24 lbs.	Antique Copper finish with White Glass
66415-3	(3) 100W Med.	47"	21"	13"	24 lbs.	Polished Nickel finish with Cappa Shells
66425-3	(3) 100W Med.	47"	21"	13"	24 lbs.	Satin Nickel finish with Cappa Shells
66435-3	(3) 100W Med.	47"	21"	13"	24 lbs.	Oiled Bronze finish with Cappa Shells
66445-3	(3) 100W Med.	47"	21"	13"	24 lbs.	Antique Copper finish with Cappa Shells
66635-3	(3) 100W Med.	47"	21"	13"	24 lbs.	Oiled Bronze finish with White Glass

LED option LED option available. When ordering include -LED after item number.









ITEM NO.	BULB	W	Н	EXT.	WEIGHT	ADDITIONAL DETAILS
66150-1	(1) 100W Med.	5"	13"	7″	3 lbs.	Polished Chrome finish with White Glass
66153-5*	(5) 100W Med.	25"	14"		14 lbs.	Polished Chrome finish with White Glass
66160-1	(1) 100W Med.	5"	13"	7″	3 lbs.	Satin Nickel finish with White Glass
66163-5*	(5) 100W Med.	25"	14"		14 lbs.	Satin Nickel finish with White Glass
66170-1	(1) 100W Med.	5"	13"	7″	3 lbs.	Oiled Bronze finish with Amber Glass
66173-5*	(5) 100W Med.	25"	14"	_	14 lbs.	Oiled Bronze finish with Amber Glass
66180-1	(1) 100W Med.	5"	13"	7″	3 lbs.	Antique Copper finish with White Glass
66183-5*	(5) 100W Med.	25"	14"		14 lbs.	Antique Copper finish with White Glass
66670-1	(1) 100W Med.	5"	13"	7″	3 lbs.	Oiled Bronze finish with White Glass
66673-5*	(5) 100W Med.	25"	14"		14 lbs.	Oiled Bronze finish with White Glass

B R O O K S D A L E

Blending vintage design elements with today's casual living, the Brooksdale collection's functional beauty allows for use in a variety of decors. Choose the finish that best reflects your style; Polished Chrome, Satin Nickel, or Antique Copper with white glass or Oiled Bronze with amber glass or white glass.





B R O O K S D A L E

ITEM NO.	BULB	W	Н	EXT.	WEIGHT	ADDITIONAL DETAILS
66151-1	(1) 100W Med.	5"	11"	-	4 lbs.	Polished Chrome finish with White Glass
66152-3	(3) 100W Med.	20"	10"	- 07	9 lbs.	Polished Chrome finish with White Glass
66161-1	(1) 100W Med.	5"	11"		4 lbs.	Satin Nickel finish with White Glass
66162-3	(3) 100W Med.	20"	10"		9 lbs.	Satin Nickel finish with White Glass
66171-1	(1) 100W Med.	5"	11"		4 lbs.	Oiled Bronze finish with Amber Glass
66172-3	(3) 100W Med.	20"	10"	—	9 lbs.	Oiled Bronze finish with Amber Glass
66181-1	(1) 100W Med.	5"	11"		4 lbs.	Antique Copper finish with White Glass
66182-3	(3) 100W Med.	20"	10"		9 lbs.	Antique Copper finish with White Glass
66671-1	(1) 100W Med.	5"	11"		4 lbs.	Oiled Bronze finish with White Glass
66672-3	(3) 100W Med.	20"	10"		9 lbs.	Oiled Bronze finish with White Glass

* 1-6" and 2-12" extension rods with hang straight included on all above



66171-1



N E W B E R R Y

This series has a vintage character in both style and detailing with a spun metal shade held by a solid cast socket holder. The backplate has crisp lines etched into its material that reflect the shade elements. Finishes include Polished Nickel, Brushed Nickel, Antique Copper, and Oil Rubbed Bronze.

IIEM NO.	BULB	W
55010/1	(1) 100W Med.	11"
55011/1	(1) 100W Med.	11"
55020/1	(1) 100W Med.	11"
55021/1	(1) 100W Med.	11"
55030/1	(1) 100W Med.	11″
55031/1	(1) 100W Med.	11"
55040/1	(1) 100W Med.	11″
55041/1	(1) 100W Med.	11"







Н	MAX. H	EXT.	WEIGHT	ADDITIONAL DETAILS
9"	-	9"	2 lbs.	Polished Nickel finish, Bulb #1092 optional
7"	81"		2 lbs.	Polished Nickel finish, Bulb #1092 optional
9"		9"	2 lbs.	Brushed Nickel finish, Bulb #1092 optional
7"	81"	_	2 lbs.	Brushed Nickel finish, Bulb #1092 optional
9"		9"	2 lbs.	Antique Copper finish, Bulb #1092 optional
7"	81"	66 <u>-</u> 50	2 lbs.	Antique Copper finish, Bulb #1092 optional
9"		9"	2 lbs.	Oil Rubbed Bronze finish, Bulb #1092 optional
7"	81"		2 lbs.	Oil Rubbed Bronze finish, Bulb #1092 optional



PALACIAL


The Palacial collection features a cascade of prismatic crystals suspended from an Oil Rubbed Bronze frame. Each of the crystal's thick triangular profile bend light into various angles enhancing its visual depth and beauty.



14210/1	

ITEM NO.	BULB	W
14210/1	(1) 60W Cand.	10"
14211/3	(3) 60W Cand.	16"
14212/3+1	(4) 60W Cand.	16"
14213/4+1	(5) 60W Cand.	20"
14214/5+1	(6) 60W Cand.	24"

Н	MAX. H	EXT.	WEIGHT	ADDITIONAL DETAILS
22"		- 1	12 lbs.	
62"		-	30 lbs.	
20"	58"		13 lbs.	
21"	59"		16 lbs.	
22"	60"		25 lbs.	



PESARO

A textural mesh pattern is created through the use of jewelry chains through which light is softly diffused. Finished in Oil Rubbed Bronze.

ITEM NO.	BULB	W
11825/3	(3) 60W Med.	16"
11826/4	(4) 60W Med.	24"
11827/5	(5) 60W Cand.	21"



Н	MAX. H	EXT.	WEIGHT	ADDITIONAL DETAILS
9"		_	5 lbs.	
13"	-	_	11 lbs.	
31"	69"		11 lbs.	









PERRY

The character of this linear fixture is evident through the use of a wire mesh enclosure that diffuses and softens the light presentation. The metalwork is hand finished with our exclusive Malted Rust finish.



ITEM NO.	BULB	W
31510/1	(1) 60W Med.	6"
31511/6	(6) 60W Cand.	40"
31512/8	(8) 60W Cand	53"



Н	MAX. H	EXT.	WEIGHT	ADDITIONAL DETAILS
13"	52"	_	4 lbs.	Bulb #1092 optional
22"	61"	15"	16 lbs.	Bulb #1103 optional
22"	61"	15"	20 lbs.	Bulb #1103 optional





LEWISBURG

This series exudes a refined, Mediterranean design made with a solid iron ring that anchors the lights around its perimeter. Our exclusive Malted Rust finish embellishes the metalwork, delivering subtle sophistication. For a more restoration style, pair with filament bulbs for a warm ambiance.

ITEM NO.	BULB	W
31820/6	(6) 60W Cand.	21"
31821/12	(12) 60W Cand.	27"
* Bulb #1101 op	tional	



Н	MAX. H	EXT.	WEIGHT	ADDITIONAL DETAILS
19"	58"	- 1	7 lbs.	(1) 6", (1) 12" & (1) 18" extension rods w/hang straight included
21"	60"	-	10 lbs.	(1) 6", (1) 12" & (1) 18" extension rods w/hang straight included

ᆔ





00101	

	ITEM NO.	BULB	W	н	EXT.	WEIGHT	ADDITIONAL DETAILS
FARMHOUSE	65150-2	(2) 100W Med.	44"	30-49"	13"	17 lbs.	Oiled Bronze
location by antique lighting, this series recalls turn of the contury design	65151-3	(3) 100W Med.	56"	33-54"	13"	24 lbs.	Oiled Bronze

Inspired by antique lighting, this series recalls turn-of-the-century design where simple aesthetics and mechanical function combined to create charming, yet versatile fixtures. These classic pull-downs have a decorative weight that counterbalances the fixture for easy height adjustability anytime by simply pulling down or lifting up on the fixture.





Pulldown



FARMHOUSE

ITEM NO.	BULB	W	Н	EXT.	WEIGHT	ADDITIONAL DETAILS
65060-1	(1) 100W Med.	8"	39-71″		6 lbs.	Bellwether Copper
65061-1	(1) 100W Med.	14"	39-70″		7 lbs.	Bellwether Copper
65070-1	(1) 100W Med.	8"	39-71″		6 lbs.	Oiled Bronze
65071-1	(1) 100W Med.	14"	39-70″		7 lbs.	Oiled Bronze
65080-1	(1) 100W Med.	8"	39-71″		6 lbs.	Aged Pewter
65081-1	(1) 100W Med.	14"	39-70″	- 11	7 lbs.	Aged Pewter
65090-1	(1) 100W Med.	7"	39-70″		5 lbs.	Oiled Bronze with White Glass

LED option LED option available. When ordering include -LED after item number.



FARMHOUSE

ITEM NO.	BULB
010-AC	(1) 60W Med. Torpedo
65049-1	(1) 60W Med.
65051-1	(1) 60W Med.
65072-1	(1) 13W Med. (CFL only)
65073-1	(1) 13W Med. (CFL only)
D2252	(1) 100W Med.
D2254	(1) 100W Med.





W	Н	EXT.	WEIGHT	ADDITIONAL DETAILS
7"	9″	-	2 lbs.	Antique Copper, Includes 6 feet of Cord
12"	13″	_	5 lbs.	Bellwether Copper
15"	42-63″		8 lbs.	Antique Brass
12"	32″	17″	20 lbs.	Oiled Bronze
16"	69″	26″	46 lbs.	Oiled Bronze
12"	32″	17″	18 lbs.	Antique Brass, Bulb #1092 optional
15"	69"	26″	46 lbs.	Antique Brass, Bulb #1092 optional





WILMINGTON

The Wilmington collection has a classic design style to enhance a variety of settings. A pulldown single pendant offers added versatility and function to the series that is finished in Oil Rubbed Bronze with opal white glass.

ITEM NO.	BULB	W
55045/1	(1) 100W Med.	14"
55046/2	(2) 100W Med.	47"
55047/3	(3) 100W Med.	59"

Н	MAX. H	EXT.	WEIGHT	ADDITIONAL DETAILS
39-72"		- 1	13 lbs.	
16"	51"	14"	14 lbs.	
16"	51"	14"	18 lbs.	




DELPHINE

The collection displays an explosion of light from a center core with optional vintage bulbs and thin arms on a starburst style frame finished in Oil Rubbed Bronze.

ITEM NO.	BULB	W				
46230/12	(12) 60W Med.	16"				
46231/12	(12) 60W Med.	27"				
46232/24	(24) 60W Med.	36"				
* Bulb #1102 optional						

	1	2	
1			

Н	MAX. H	EXT.	WEIGHT	ADDITIONAL DETAILS
16"	43"	- 1	4 lbs.	(1) 6" & (2) 12" extension rods w/hang straight included
27"	47"		6 lbs.	(1) 6" & (2) 12" extension rods w/hang straight included
36"	50"		11 lbs.	(1) 6" & (2) 12" extension rods w/hang straight included



XENIA

These fixtures showcase a unique linear design with unequal length arms that pass through the fixture's central connection. The metal arms can be easily adjusted from a near parallel position to a loosely gathered look. An Oil Rubbed Bronze finish and optional filament bulbs complete this innovative series.



ITEM NO.	BULB	W
66910/4	(4) 60W Med.	5"
66911/6	(6) 60W Med.	31"
66912/10	(10) 60W Med.	40"
* 0 11 // 1100 //		

* Bulb #1102 optional



Н	MAX. H	EXT.	WEIGHT	ADDITIONAL DETAILS
20"		9"	3 lbs.	
16"	55"	18"	6 lbs.	(1) 6", (1) 12" & (1) 24" extension rods w/hang straight included
25"	60"	22"	8 lbs.	(1) 6", (1) 12" & (1) 24" extension rods w/hang straight included





	ITEM NO.	BULB	W	Н	EXT.	WEIGHT	ADDITIONAL DETAILS
HARTFORD	281-OB	(1) 60W Cand.	5"	10"	- 1	2 lbs.	
	283-OB	(3) 60W Cand.	18"	17"		6 lbs.	
The minimalist profiles of the Hartford Collection allow them unlimited	286-OB	(6) 60W Cand.	25"	24"		11 lbs.	
versatility. The generously spaced arms present a light, airy tone, which is further accentuated by the Oil-Rubbed finish.	289-OB	(9) 60W Cand.	29"	28″		17 lbs.	







ITEM NO.	BULB	W	Н	EXT.	WEIGHT	ADDITIONAL DETAILS
63024-1	(1) 100W Med.	7"	12"	-	3 lbs.	Bulb #1092 optional
63025-1	(1) 100W Med.	6"	12"		3 lbs.	Bulb #1092 optional
63034-1	(1) 100W Med.	7"	12"		3 lbs.	Bulb #1092 optional
63035-1	(1) 100W Med.	6"	12"		3 lbs.	Bulb #1092 optional

BROOKLINE

This unique pendant collection takes advantage of a shapely clear glass shade which serves as a "window" to the finely detailed metalwork behind the glass. A removable ring on the bottom edge of the glass allows you to change up your decor on a moment's notice. Finishes include Polished Nickel and Oiled Bronze.

ITEM NO. BULB 14260/1 (1) 60W Med. 14261/1 (1) 60W Med. 14262/3 (3) 40W Cand.

A clear hand-blown glass sphere is cleverly held by a unique framework that envelops and clasps the glass to transform and inspire a room setting. Finished in Oil Rubbed Bronze with brass accents.

Н	MAX. H	EXT.	WEIGHT	ADDITIONAL DETAILS
18"		14"	7 lbs.	Bulb #1092 optional
18"	50"	-	7 lbs.	Bulb #1092 optional (1) 6" & (2) 12" extension rods w/hang straight included
19"	51"		10 lbs.	Bulb #1101 optional (1) 6" & (2) 12" extension rods w/hang straight included

E N C O M P A S S









PARK RIDGE

This series features turn-of-the-century styling with spun accents finished in an Oil Rubbed Bronze. The reeded light amber glass provides a warm glow when illuminated, establishing an idyllic ambiance within a room setting.

ITEM NO.	BULB	W	Н	MAX. H	EXT.	WEIGHT	ADDITIONAL DETAILS
11650/1	(1) 60W Med.	5″	9″		8″	2 lbs.	
11651/2	(2) 60W Med.	11″	9″		8″	4 lbs.	
11652/3	(3) 60W Med.	19″	9″		8″	5 lbs.	
11653/4	(4) 60W Med.	26″	9″	—	8″	7 lbs.	
11654/2	(2) 60W Med.	13"	11"			4 lbs.	
11655/3	(3) 60W Med.	15"	20"	59"	-	7 lbs.	
11656/5	(5) 60W Med.	25"	26"	65"		11 lbs.	



63058-8

NATURAL ROPE

This collection transforms natural rope from a functional material to a unique decorative element adding color, texture, and material that contrasts nicely with the Aged Bronze or Silvered Graphite finished metalwork with Brushed Nickel accents. The Aged Bronze finish comes with either tan linen shades or opal white glass. The Silvered Graphite finish may be complimented by our optional decorative filament bulbs.

ITEM NO.	BULB	W				
63055-6	(6) 60W Med.	31"				
63056-5	(5) 60W Med.	20"				
63058-8	(8) 60W Med.	35"				
* Bulb #1102 optional						



Н	MAX. H	EXT.	WEIGHT	ADDITIONAL DETAILS
31"	70"	13"	15 lbs.	
25"	64"		9 lbs.	
44"	83"		20 lbs.	



ITEM NO.	BULB	W	Н	MAX. H	EXT.	WEIGHT	ADDITIONAL DETAILS
63050-1	(1) 100W Med.	11"	15"		12-26"	4 lbs.	Shade included, Comes w/cord cover and plug that can be removed for direct wiring into junction box.
63051-2	(2) 60W Med.	10"	17"		6"	4 lbs.	
63052-2	(2) 60W Med.	15"	14"			8 lbs.	
63053-1	(1) 60W Med.	4"	26"	68"	- 1 - I	3 lbs.	
63054-3	(3) 60W Med.	20"	26"	65"	10) - 101	13 lbs.	
63057-6	(6) 60W Med.	25"	31"	71"		13 lbs.	

* Bulb #1102 optional







ITEM NO.	BULB	W	Н	EXT.	WEIGHT	ADDITIONAL DETAILS
63015-5	(5) 60W Cand.	25"	25"		9 lbs.	Shades included
63017-8	(8) 60W Cand.	42"	44"		20 lbs.	Shades included
63019-6	(6) 60W Cand.	36"	31"		15 lbs.	Shades included
73046-3	(3) 100W Med.	54"	19"	_	9 lbs.	Shades included



63017-8









ITEM NO.	BULB	W	Н	EXT.	WEIGHT	ADDITIONAL DETAILS
63010-2	(2) 60W Cand.	12"	17"	7"	4 lbs.	Shades included
63011-2	(2) 60W Med.	15"	14"		8 lbs.	
63012-1	(1) 60W Med.	4"	26"	_	3 lbs.	Includes 3 ft. of chain
63013-3	(3) 60W Med.	20"	26"		13 lbs.	집에 가지 않게 가 그렇게 집에 들었다.
63014-4	(4) 60W Med.	26"	30"		20 lbs.	
63016-6	(6) 60W Cand.	30"	32″		13 lbs.	Shades included
63060-1	(1) 100W Med.	11"	15"	12-26"	4 lbs.	Shade included, Comes w/cord cover and plug that can be removed for direct wiring into junction box.







ITEM NO.	BULB	W	Н	EXT.	WEIGHT	ADDITIONAL DETAILS
63018-6	(6) 60W Cand.	35"	31"		17 lbs.	
63040-2	(2) 60W Cand.	11"	19"	6"	6 lbs.	
63041-5	(5) 60W Cand.	25"	25"	-	10 lbs.	
63042-6	(6) 60W Cand.	29"	32"		13 lbs.	
63043-8	(8) 60W Cand.	41"	44"		20 lbs.	
73045-3	(3) 75W Med.	54"	17"		9 lbs.	





PEARCE

This collection showcases natural rope wrapped around a durable metal frame. The Matte Black finished frame is a perfect contrast to the textures of the organic fibers. Our optional antique filament bulbs can convey a more nostalgic or romantic ambiance.

ITEM NO.	BULB	W
15900/1	(1) 60W Med.	8"
15901/4	(4) 60W Med.	17"
15902/5	(5) 60W Med.	32"
15903/8	(8) 60W Med.	31"
15904/14	(14) 60W Med.	43"



Н	MAX. H	EXT.	WEIGHT	ADDITIONAL DETAILS
20"		9"	3 lbs.	Bulb #1099 optional
35"	73"		10 lbs.	Bulb #1099 optional
35"	73"		15 lbs.	Bulb #1099 optional
24"	63"	—	13 lbs.	Bulb #1102 optional
24"	61"	24"	19 lbs.	(1) 6", (1) 12" & (1) 18" extension rods w/hang straight included Bulb #1102 optional



31509/6

ALANNA

This series captures the simplicity and charm of the delicate lines of a wrought iron greenhouse. The Oil Rubbed Bronze finished frame is designed with subtle angles that soften the edges while large panels of clear glass define its structure.



31508/4

ITEM NO.	BULB	W
31505/1	(1) 60W Med.	10"
31506/4	(4) 60W Cand.	12"
31507/4	(4) 60W Cand.	14"
31508/4	(4) 60W Cand.	32"
31509/6	(6) 60W Cand.	54"

Н	MAX. H	EXT.	WEIGHT	ADDITIONAL DETAILS
15"	—	5"	5 lbs.	Bulb #1092 Optional
11"	-	_	8 lbs.	
17"	-		27 lbs.	
15"	55"	10"	19 lbs.	
23"	97"	17"	46 lbs.	





89"

H E M I S P H E R E S

This dynamic series utilizes the simple geometric shape of circles to form an architectural styled sphere. The crafted metalwork with elegant suspension rods are finished in either Polished Nickel or Oil Rubbed Bronze.

ITEM NO.	BULB	W
10192/4	(4) 60W Cand.	24"
10193/6	(6) 60W Cand.	32"
10392/4	(4) 60W Cand.	24"
10393/6	(6) 60W Cand.	32"



Н	MAX. H	EXT.	WEIGHT	ADDITIONAL DETA
37"	75"	-	14 lbs.	Polished Nickel finish
51"	89"		18 lbs.	Polished Nickel finish

14 lbs. Oil Rubbed Bronze finish18 lbs. Oil Rubbed Bronze finish

www.elklighting.com	* ELK	99





ITEM NO.	BULB	W	Н	EXT.	WEIGHT	ADDITIONAL DETAILS
66280-2	(2) 60W Cand.	11"	13"	6″	6 lbs.	
66282-6	(6) 60W Cand.	14"	22"		15 lbs.	

ITEM NO.	BULB	W
22020/1	(1) 60W Med.	12"
22021/3	(3) 60W Cand.	16"

C H E S A P E A K E

Lanterns have historically graced our foyer entrances as a welcoming light that invites the guest into the home. Today, lanterns are not restricted to one location and are often placed throughout the home. This series has a refined design using thick metalwork, decorative turnings, and clear curved glass panels. Finished in Oiled Bronze.



Н	MAX. H	EXT.	WEIGHT	ADDITIONAL DETAILS
13″	52"	-	7 lbs.	
18″	57"		12 lbs.	

RANDOLPH

This classic globe pendant features curved bound glass with solid Brushed Brass construction.



RIALTO

The Rialto series showcases a design that allows for appreciation of the solid metal inner structure visible through a delicate transparent metal mesh. The Aged Brass finish assists in discreetly defining the curvaceous shape of this timeless collection.

ITEM NO.	BULB	W
31480/1	(1) 60W Med.	8"
31481/2	(2) 60W Med.	13"
31482/1	(1) 60W Med.	6"
31483/5	(5) 60W Cand.	22"
31484/3+3	(6) 60W Cand.	16"





Н	MAX. H	EXT.	WEIGHT	ADDITIONAL DETAILS
10"		4"	4 lbs.	Bulb #1092 optional, Pocket Sconce, ADA compliant
5"			4 lbs.	Bulb #1092 optional
8"	88"		3 lbs.	Bulb #1092 optional
11"	56"	—	11 lbs.	Bulb #1101 optional
30"	69"		15 lbs.	Bulb #1101 optional











ITEM NO.	BULB
10126/2	(2) 100W Med.
10127/3	(3) 100W Med.
10128/3	(3) 60W Med.
10129/5	(5) 60W Med.
10130/5+5+5	(15) 60W Cand.
10360/1	(1) 60W Med.

BRAXTON

Offering a new elevated level of quality and design in a drum pendant, the Braxton collection uses ribbed glass cylinders with crystal-like optics that create a continuous beam of crisp light. Finished in Polished Nickel or Aged Bronze, this series offers elegant sophistication for classic to contemporary décor.




Shown as semiflush



Shown as semiflush









W	Н	EXT.	WEIGHT	ADDITIONAL DETAILS
14″	4″	4″	3 lbs.	ADA Compliant
28″	4″	4″	5 lbs.	ADA Compliant
16″	8″		11 lbs.	(1) 6" & (2) 12" extension rods w/ hang straight included
24″	8″		17 lbs.	(1) 6" & (2) 12" extension rods w/ hang straight included
24″	21″		38 lbs.	(1) 6" & (2) 12" extension rods w/ hang straight included
6″	8″	4″	2 lbs.	ADA Compliant



BRAXTON







ITEM NO.	BULB
10167/6	(6) 60W Cand.
10231/6	(6) 60W Cand.
10241/6	(6) 60W Cand.
10326/2	(2) 100W Med.
10327/3	(3) 100W Med.
10328/3	(3) 60W Med.
10329/5	(5) 60W Med.



Shown as semiflush



Shown as semiflush



10329/5



W	Н	EXT.	WEIGHT	ADDITIONAL DETAILS
26"	27"	- I	14 lbs.	
29"	24"		10 lbs.	
29"	24"		10 lbs.	
14″	4″	4″	3 lbs.	ADA Compliant
28″	4″	4″	5 lbs.	ADA Compliant
16″	8″		11 lbs.	(1) 6" & (2) 12" extension rods w/ hang straight included
24″	8″		17 lbs.	(1) 6" & (2) 12" extension rods w/ hang straight included



		1

ITEM NO.	BULB	W	Н	MAX. H	EXT.	WEIGHT	ADDITIONAL DETAILS
31420/1	(1) 60W Med.	8"	10"		4"	3 lbs.	ADA compliant
31421/2	(2) 60W Med.	12"	5"			4 lbs.	
31422/3	(3) 60W Med.	16"	5"			6 lbs.	
31423/1	(1) 60W Med.	6"	8″	54"		4 lbs.	(1) 6" & (3) 12" extension rods w/hang straight included
31424/3	(3) 60W Med.	16"	9"	53"		9 lbs.	(1) 6" & (3) 12" extension rods w/hang straight included Semi flush mount adaptable

DIAMOND PLATE

This collection captures the industrial beauty of diamond tread aluminum in an innovative manner. Thick sheets of aluminum are formed into a drum shape and complemented by a Brushed Nickel frame and a frosted glass diffuser.

ITEM NO.	BULB	W	Н	MAX. H	EXT.	WEIGHT	ADDITIONAL DETAILS
66418/2	(2) 60W Med.	13"	5"		-	7 lbs.	
66419/3	(3) 60W Med.	17"	5"			10 lbs.	



BRENDON

The Brendon flush mount has a sleek ribbed drum shape finished in Oil Rubbed Bronze and a frosted glass diffuser.



The Linden Manor collection features a drum shape made from a textural wall of metal or crystal. A frosted glass diffuser (metal items) or textured clear glass (crystal items) is cleverly recessed into the drum for a smooth, seamless appearance. Various finishes, including Polished Nickel, Brushed Nickel, Aged Brass and Oil Rubbed Bronze are adaptable into any color scheme.





ITEM NO.	BULB	W	Н	MAX. H	EXT.	WEIGHT	ADDITIONAL DETAILS
46120/2	(2) 60W Med.	12"	5"		-	9 lbs.	Aged Brass finish
46121/3	(3) 60W Med.	16"	5"			14 lbs.	Aged Brass finish
46122/2	(2) 60W Med.	12"	5"			10 lbs.	Aged Brass finish
46123/3	(3) 60W Med.	16"	5"	-		15 lbs.	Aged Brass finish
46124/3	(3) 100W Med.	20"	26"	80"		21 lbs.	Aged Brass finish
46125/3	(3) 100W Med.	20"	26"	80"		22 lbs.	Aged Brass finish



ITEM NO.	BULB	W	Н	MAX. H	EXT.	WEIGHT	ADDITIONAL DETAILS
46100/2	(2) 60W Med.	12"	5"		-	9 lbs.	Polished Nickel finish
46101/3	(3) 60W Med.	16"	5"		-	14 lbs.	Polished Nickel finish
46102/2	(2) 60W Med.	12"	5"			10 lbs.	Polished Nickel finish
46103/3	(3) 60W Med.	16"	5"			15 lbs.	Polished Nickel finish
46104/3	(3) 100W Med.	20"	26"	80"		21 lbs.	Polished Nickel finish
46105/3	(3) 100W Med.	20"	26"	80"	- 1	22 lbs.	Polished Nickel finish



46100/2



46101/3





ITEM NO.	BULB	W	Н	MAX. H	EXT.	WEIGHT	ADDITIONAL DETAILS
46130/2	(2) 60W Med.	12"	5"		_	9 lbs.	Oil Rubbed Bronze finish
46131/3	(3) 60W Med.	16"	5"			14 lbs.	Oil Rubbed Bronze finish
46132/2	(2) 60W Med.	12"	5"	-		10 lbs.	Oil Rubbed Bronze finish
46133/3	(3) 60W Med.	16"	5"			15 lbs.	Oil Rubbed Bronze finish
46134/3	(3) 100W Med.	20"	26"	80"		21 lbs.	Oil Rubbed Bronze finish
46135/3	(3) 100W Med.	20"	26"	80"	<u> </u>	22 lbs.	Oil Rubbed Bronze finish



46130/2



46131/3



ITEM NO.	BULB	W	Н	MAX. H	EXT.	WEIGHT	ADDITIONAL DETAILS
46110/2	(2) 60W Med.	12"	5"		-	9 lbs.	Brushed Nickel finish
46111/3	(3) 60W Med.	16"	5"		-	14 lbs.	Brushed Nickel finish
46112/2	(2) 60W Med.	12"	5"			10 lbs.	Brushed Nickel finish
46113/3	(3) 60W Med.	16"	5"			15 lbs.	Brushed Nickel finish
46114/3	(3) 100W Med.	20"	26"	80"		21 lbs.	Brushed Nickel finish
46115/3	(3) 100W Med.	20"	26"	80"	- 1	22 lbs.	Brushed Nickel finish







	66361/1
Ŀ	
66351/1	

ITEM NO.	BULB	W	Н	MAX. H	EXT.	WEIGHT	ADDITIONAL DETAILS
66350/1	(1) 60W Med.	12"	9"	42"	-	8 lbs.	(1) 6" & (2) 12" extension rods w/hang straight included
66351/1	(1) 60W Med.	17"	12"	45"	-	15 lbs.	(1) 6" & (2) 12" extension rods w/hang straight included
66360/1	(1) 60W Med.	12"	9"	42"	-	8 lbs.	(1) 6" & (2) 12" extension rods w/hang straight included
66361/1	(1) 60W Med.	17"	12"	45"		15 lbs.	(1) 6" & (2) 12" extension rods w/hang straight included

This pendant collection offers oversized industrial scale with steel strapping that clutches the substantial band detail. The turned knob details accentuate the design and function to support the bottom glass diffuser. Finishes include Polished Chrome or Oil Rubbed Bronze with complimenting frosted glass.

FULTON

(1) 60W Med.

With a nod toward the machine age, these pendants have a tubular shape with an industrial flange top. Finishes include Oil Rubbed Bronze and Polished Chrome.

2 lbs.

2 lbs.

2 lbs.

86"

85"

Includes 6 feet of brown cord, Polished Chrome finish

Includes 6 feet of brown cord, Polished Chrome finish

Includes 6 feet of brown cord, Polished Chrome finish

Includes 6 feet of brown cord, Oil Rubbed Bronze finish

Includes 6 feet of brown cord, Oil Rubbed Bronze finish

66315/1

66317/1

66325/1

66326/1

* Bulb #1099 optional



BRAIDEN











ITEM NO.	BULB	W	Н	MAX. H	EXT.	WEIGHT	ADDITIONAL DETAILS
11810/2	(2) 60W Med.	10"	5"		_	3 lbs.	
11811/3	(3) 60W Med.	14"	5"		_	5 lbs.	
11820/2	(2) 60W Med.	10"	5"			3 lbs.	
11821/3	(3) 60W Med.	14"	5"			5 lbs.	

ITEM NO.	BULB	W	н	MAX. H	EXT.	WEIGHT	ADDITIONAL DETAILS
17248/1	(1) 75W Med.	12"	9"	-	-	3 lbs.	
17258/1	(1) 75W Med.	12"	9"			3 lbs.	

SIMPSON

Understated design attributes coupled with function and versatility give these flushes range to fit within a variety of style themes. Frosted white diffuser beautifully contrasts with the metalwork finished in Brushed Nickel or Oil Rubbed Bronze.

LED option LED option available. When ordering include -LED after item number.

A N Z A

This semi flush has a low profile opal white glass and a complimenting mechanical frame in either Brushed Nickel or Oil Rubbed Bronze.



M U R P H Y

Industrial style mini pendant in Oil Rubbed Bronze.

Н	MAX. H	EXT.	WEIGHT	ADDITIONAL DETAILS
11"	- A-	6"	2 lbs.	
10"	54"	-	3 lbs.	(1) 6" & (3) 12" extension rods w/hang straight included
12"	56"		6 lbs.	(1) 6" & (3) 12" extension rods w/hang straight included
12"	56"	10"	12 lbs.	(1) 6", (1) 12" & (1) 24" extension rods w/hang straight included

BRISBANE

The Brisbane collection exhibits weaved wire formed into a drum shape and accented with stepped socket hardware. This series is finished in Polished Chrome with vintage Edison bulbs available as an option.





PARAMETERS-NICKEL

This series showcases a minimalist angular design with a modern-traditionalist edge. Polished Nickel metal framework elegantly displays the clear glass panels while optional filament bulbs offer a decorative focal point to the functional aspects of the series.



ITEM NO.	BULB	W	Н	EXT.	WEIGHT	ADDITIONAL DETAILS
63020-1	(1) 60W Med.	7″	12"	4"	5 lbs.	ADA Compliant, Bulb #1092 optional
63021-2	(2) 60W Med.	12"	5"	-	7 lbs.	Bulb #1092 optional
63022-1	(1) 60W Med.	10"	39-57"	-	11 lbs.	Bulb #1092 optional
63023-4	(4) 60W Med.	47"	32-51"	8"	23 lbs.	Bulb #1092 optional

This series showcases a minimalist angular design with clear glass panels displayed by the Oiled Bronze metal framework. Optional filament bulbs offer a decorative focal point to the functional aspects of the series.



PARAMETERS-BRONZE



URBANO

This series features sleek curves, substantial metalwork and authentic halophane glass diffusers. Finishes include Polished Chrome, Brushed Nickel, and Oil Rubbed Bronze.



ITEM NO.	BULB	W	Н	MAX. H	EXT.	WEIGHT	ADDITIONAL DETAILS
17230/2	(2) 60W Med.	13"	5"	- 1	44 <u>-</u> 77	5 lbs.	Polished Chrome finish
17231/1*	(1) 60W Med.	10"	10"	47"	8"	5 lbs.	Polished Chrome finish
17232/1*	(1) 75W Med.	13"	8"	47"	- 1	6 lbs.	Polished Chrome finish
17240/2	(2) 60W Med.	13"	5"			5 lbs.	Brushed Nickel finish
17241/1*	(1) 60W Med.	10"	10"	47"	8"	5 lbs.	Brushed Nickel finish
17242/1*	(1) 75W Med.	13"	8"	47"	-	6 lbs.	Brushed Nickel finish
17250/2	(2) 60W Med.	13"	5"			5 lbs.	Oil Rubbed Bronze finish
17251/1*	(1) 60W Med.	10"	10"	47"	8"	5 lbs.	Oil Rubbed Bronze finish
17252/1*	(1) 75W Med.	13"	8"	47"		6 lbs.	Oil Rubbed Bronze finish

* (1) 6", (1) 12" & (1) 18" extension rods w/hang straight included



((HUHHH)





HALOPHANE

Halophane glass became popular at the turn of the 20th century when it was discovered that its refractive qualities cast a crisp, even light throughout the room. These characteristics reduced shadows and allowed for a brighter and safer environment. Over a century later, we still value those same attributes. The ribbed halophane glass with complimenting turned detailing in the framework pays homage to early period lighting.

ITEM NO.	BULB	W	Н	MAX. H	EXT.	WEIGHT	ADDITIONAL DETAILS
60004-1*	(1) 150W Med.	16"	13"		-	12 lbs.	Polished Chrome finish
60005-1*	(1) 100W Med.	6"	10"			4 lbs.	Polished Chrome finish
60014-1*	(1) 150W Med.	16"	13"	-	_	12 lbs.	Aged Bronze finish
60015-1*	(1) 100W Med.	6"	10"	-	_	4 lbs.	Aged Bronze finish
17235/1**	(1) 100W Med.	12"	12"	50"		7 lbs.	Polished Chrome finish
17245/1**	(1) 100W Med.	12"	12"	50"	-	7 lbs.	Satin Nickel finish
17255/1**	(1) 100W Med.	12"	12"	50"		7 lbs.	Oil Rubbed Bronze finish

* (1) 6" & (2) 12" extension rods w/hang straight included

** (1) 6", (1) 12" & (1) 18" extension rods w/hang straight included







66366/1

ITEM NO.	BULB	W
66345/1	(1) 60W Med.	6"
66346/1	(1) 60W Med.	8"
66355/1	(1) 60W Med.	6"
66356/1	(1) 60W Med.	8"
66365/1	(1) 60W Med.	6"
66366/1	(1) 60W Med.	8"
66375/1	(1) 60W Med.	6"
66376/1	(1) 60W Med.	8"

SEAPORT

This series depicts nautical design influences with a significant solid crosshatch patterned steel cage encircling the cylindrical clear glass. Finish options include Antique Brass, Polished Chrome, Satin Nickel, and Oil Rubbed Bronze. Our optional filament bulb will add a vintage flair.





Н	MAX. H	EXT.	WEIGHT	ADDITIONAL DETAILS
16"		7"	4 lbs.	Bulb #1092 optional, Polished Chrome finish
13"		9"	4 lbs.	Bulb #1092 optional, Polished Chrome finish
16"		7"	4 lbs.	Bulb #1092 optional, Satin Nickel finish
13"		9"	4 lbs.	Bulb #1092 optional, Satin Nickel finish
16"		7"	4 lbs.	Bulb #1092 optional, Oil Rubbed Bronze finish
13"		9"	4 lbs.	Bulb #1092 optional, Oil Rubbed Bronze finish
16"		7"	4 lbs.	Bulb #1092 optional, Antique Brass finish
13"		9"	4 lbs.	Bulb #1092 optional, Antique Brass finish



ITEM NO.	BULB	W	Н	MAX. H	EXT.	WEIGHT	ADDITIONAL DETAILS
67045/1	(1) 60W Med.	15"	13"	53"	- 0	4 lbs.	(1) 6" & (2) 12" extension rods w/hang straight included
67046/1	(1) 60W Med.	15"	13"	53"	_	4 lbs.	(1) 6" & (2) 12" extension rods w/hang straight included
67056/1	(1) 60W Med.	15"	13"	53"		4 lbs.	(1) 6" & (2) 12" extension rods w/hang straight included
67066/1	(1) 60W Med.	15"	13"	53"		4 lbs.	(1) 6" & (2) 12" extension rods w/hang straight included
* Dull #1000 am	tional						

* Bulb #1092 optional

WAREHOUSE PENDANT

To protect light bulbs, wire cages were used on simple metal diffusers during early factory illumination. This pendant captures the nostalgia of a by-gone era. Finished in Oil Rubbed Bronze/white, Oil Rubbed Bronze, Polished Nickel, or Satin Nickel.

ITEM NO.	BULB	W	н	MAX. H	EXT.	WEIGHT	ADDITIONAL DETAILS	
67040/1	(1) 60W Med.	10"	6"	80"		2 lbs.	Includes 6 feet of brown cord, Oil Rubbed Bronze finish	
67041/1	(1) 60W Med.	10"	6"	80"	-	2 lbs.	Includes 6 feet of brown cord, Oil Rubbed Bronze/White finish	
67042/1	(1) 60W Med.	10"	6"	80"	-	2 lbs.	Includes 6 feet of brown cord, Oil Rubbed Bronze/Chrome finish	
67051/1	(1) 60W Med.	10"	6"	80"		2 lbs.	Includes 6 feet of clear cord, Polished Chrome/White finish	
* Bulb #1092 optional								

The Corrine pendant has a scalloped metal shade and a cast metal socket for a quaint early 20th century flair. With a variety of finish combinations, you can tailor your selection to your specific design scheme. Finish combinations include Polished Chrome and White, Oil Rubbed Bronze and White, Oil Rubbed Bronze and Chrome, and Oil Rubbed Bronze.

C O R R I N E



D A R B Y

Heat syncs are used to cool the operating temperature by dissipating heat via thin metal fins. This series captures this industrial innovation, finished in Oil Rubbed Bronze or Oil Rubbed Bronze with a white shade.

ITEM NO.	BULB	W
66370/1	(1) 60W Med.	16″
66371/1	(1) 60W Med.	16"
67060/1	(1) 60W Med.	4″
67061/1	(1) 60W Med.	5″
67062/1	(1) 60W Med.	6"
67063/1	(1) 60W Med.	5″

Н	MAX. H	EXT.	WEIGHT	ADDITIONAL DETAILS
17"	57"	_	10 lbs.	Bulb #1099 optional
17"	57"	-	10 lbs.	Bulb #1099 optional
13"		4"	2 lbs.	Bulb #1102 optional
13"		5"	3 lbs.	Bulb #1102 optional
15"		7"	4 lbs.	Bulb #1102 optional
14"	51"		4 lbs.	Bulb #1102 optional



Polished Chrome



ITEM NO.	BULB
66800-1	(1) 60W Med.
66820-1	(1) 60W Med.
66822-1	(1) 60W Med.
66823-1	(1) 100W Med.
66825-1	(1) 100W Med.
66826-1	(1) 60W Med.
66827-1	(1) 60W Med.
66828-1	(1) 100W Med.
66833-1	(1) 60W Med.

INSULATOR GLASS

The Insulator Glass collection was inspired by the glass relics that adorned the top of telegraph lines at the turn of the 20th century. Acting as the centerpiece of this series is the recognizable shape of the glass insulator, made from thick clear glass that is complimented by solid cast hardware designed with an industrial aesthetic. Finishes include Polished Chrome, Oiled Bronze, and Weathered Zinc.

66826-1



Bulb #1092 optional on these fixtures

66828-1

W	Н	EXT.	WEIGHT	ADDITIONAL DETAILS
5"	8"	6"	1 lb.	Polished Chrome finish
5"	8"	6"	1 lb.	
9"	14"	14"	3 lbs.	
7"	13"	14"	3 lbs.	
7"	18"	33"	5 lbs.	Swingarm, Comes w/cord cover and plug that can be removed for direct wiring into junction box.
9"	18"	34"	5 lbs.	Swingarm, Comes w/cord cover and plug that can be removed for direct wiring into junction box.
9"	10"		3 lbs.	(1) 6" & (3) 12" extension rods w/hang straight included
7"	10"		3 lbs.	(1) 6" & (3) 12" extension rods w/hang straight included
9"	43-74"		6 lbs.	



66817-1

Bulb #1092 optional on these fixtures

66818-1

W	Н	EXT.	WEIGHT	ADDITIONAL DETAILS
5"	8"	6"	1 lb.	
9"	14"	14"	3 lbs.	
7"	13"	14"	3 lbs.	
7"	18"	33"	5 lbs.	Swingarm, Comes w/cord cover and plug that can be removed for direct wiring into junction box.
9"	18"	34"	5 lbs.	Swingarm, Comes w/cord cover and plug that can be removed for direct wiring into junction box.
9"	10"		3 lbs.	(1) 6" & (3) 12" extension rods w/hang straight included
7"	10"		3 lbs.	(1) 6" & (3) 12" extension rods w/hang straight included
9"	43-74"		6 lbs.	

LED option LED option available. When ordering include -LED after item number.



	Μ	Ε	Ν	L	Ο	W	Р	А	R	Κ
--	---	---	---	---	---	---	---	---	---	---

Industrial inventions of yesteryear are reclaimed and reinterpreted to deliver the style demands of today. The classic filament style bulb can be showcased within a clear or mercury blown glass shade or proudly shown alone. An Oiled Bronze finish with a cloth cord or a Polished Chrome finish with a clear cord offer versatility for any décor.

ITEM NO.	BULB
60042-1	(1) 60W Med.
60043-1	(1) 60W Med.
60044-1	(1) 60W Med.
60045-1	(1) 75W Med.
60046-1	(1) 60W Med. (included)
60047-1	(1) 60W Med.
60066-1	(1) 60W Med.

* Bulb #1092 optional







60044-1

60045-1

W	Н	MAX. H	WEIGHT	ADDITIONAL DETAILS
6"	10"	84″	2 lbs.	Includes 6 feet of brown cord, Oil Rubbed Bronze finish
6"	11"	85″	2 lbs.	Includes 6 feet of brown cord, Oil Rubbed Bronze finish
5"	12"	86″	2 lbs.	Includes 6 feet of brown cord, Oil Rubbed Bronze finish
8"	16"	90″	3 lbs.	Includes 6 feet of brown cord, Oil Rubbed Bronze finish
2"	3"	77″	1 lb.	Includes 6 feet of brown cord, Oil Rubbed Bronze finish
6"	9"	83″	2 lbs.	Includes 6 feet of brown cord, Oil Rubbed Bronze finish
6"	10"	84"	2 lbs.	Includes 6 feet of brown cord, Oil Rubbed Bronze finish





MENLOW PARK



(1) 60W Med.

(1) 75W Med.

(1) 60W Med.

(1) 75W Med.

(1) 60W Med. (included)

60054-1

60055-1

60056-1

60057-1 60064-1

60065-1



60065-1

W	Н	MAX. H	WEIGHT	ADDITIONAL DETAILS
6"	10"	84″	2 lbs.	Includes 6 feet of clear cord, Polished Chrome finish
6"	11"	85″	2 lbs.	Includes 6 feet of clear cord, Polished Chrome finish
5"	12"	86″	2 lbs.	Includes 6 feet of clear cord, Polished Chrome finish
8"	16"	90″	3 lbs.	Includes 6 feet of clear cord, Polished Chrome finish
2"	3"	77″	1 lb.	Includes 6 feet of clear cord, Polished Chrome finish
6"	9"	83″	2 lbs.	Includes 6 feet of clear cord, Polished Chrome finish
5"	12"	86″	2 lbs.	Includes 6 feet of clear cord, Polished Chrome finish
8"	16"	90″	3 lbs.	Includes 6 feet of clear cord, Polished Chrome finish



Y A R D L E Y

The Yardley collection features a turn of the century inspired cage design in Oil Rubbed Bronze. Optional filament bulbs will enhance its antique character.



ITEM NO.	BULB	W	Н	MAX. H	EXT.	WEIGHT	ADDITIONAL DETAILS
14190/1	(1) 60W Med.	7"	11"		9"	2 lbs.	Bulb #1092 optional
14191/1	(1) 60W Med.	7"	11"	85"		2 lbs.	Includes 6 ft. of cord, Bulb #1092 optional
14192/1	(1) 60W Med.	11"	15"	67"	-	3 lbs.	Bulb #1092 optional
14240/1	(1) 60W Med.	10"	7"	45"	-	2 lbs.	Includes 6 ft. of cord, Bulb #1102 optional
14241/1	(1) 60W Med.	10"	12"	50"		3 lbs.	Bulb #1092 optional
14242/1	(1) 60W Med.	9"	14"	52"	J/ -	3 lbs.	Bulb #1092 optional
14243/3	(3) 60W Cand.	16"	17"	55"	0 - -	5 lbs.	Bulb #1101 optional
14244/6	(6) 60W Cand.	23"	26"	64"		7 lbs.	Bulb #1101 optional



DANICA

This collection offers scalloped glass accentuated with finely crafted stepped details on the metalwork. Choose between mercury glass with metal finished in Oiled Bronze or clear glass with metal finished in Polished Chrome.



ITEM NO.	BOLB
46007/1	(1) 60W Med.
46008/1	(1) 60W Med.
46009/1	(1) 100W Med.
46014/1	(1) 100W Med.
46017/1	(1) 60W Med.
46018/1	(1) 60W Med.
46019/1	(1) 100W Med.
46023/1	(1) 50W Par 20
46024/1	(1) 100W Med.

W	Н	MAX. H	WEIGHT	ADDITIONAL DETAILS
6"	10"	84″	3 lbs.	Includes 6 feet of brown cord, Oil Rubbed Bronze finish
8"	9"	83″	3 lbs.	Includes 6 feet of brown cord, Oil Rubbed Bronze finish
5"	10"	84"	3 lbs.	Includes 6 feet of brown cord, Oil Rubbed Bronze finish
6"	10"	84"	2 lbs.	Includes 6 feet of clear cord, Polished Chrome finish
6"	10"	84″	3 lbs.	Includes 6 feet of clear cord, Polished Chrome finish
8"	9"	83″	3 lbs.	Includes 6 feet of clear cord, Polished Chrome finish
5"	10"	84"	3 lbs.	Includes 6 feet of clear cord, Polished Chrome finish
5"	6"	80"	2 lbs.	Includes 6 feet of brown cord, Oil Rubbed Bronze finish
6"	10"	84"	2 lbs.	Includes 6 feet of brown cord, Oil Rubbed Bronze finish



ITEM NO.	BULB	W	Н	MAX. H	EXT.	WEIGHT	ADDITIONAL DETAILS
46220/1	(1) 100W Med.	6"	16"	54"		3 lbs.	Bulb #1099 optional
46221/1	(1) 100W Med.	9"	15"	53"	-	4 lbs.	Bulb #1092 optional
46222/1	(1) 100W Med.	10"	14"	52"	-	4 lbs.	Bulb #1092 optional

31381/1AGS 31381/1OB (1) 60W Med.

31381/1AGS

BERGEN

The Bergen collection has an eclectic combination of large, clear glass with simple metalwork finished in Oil Rubbed Bronze.





Н	MAX. H	EXT.	WEIGHT	ADDITIONAL DETAILS
17"	55"	-	4 lbs.	(1) 6", (1) 12" & (1) 18" extension rods w/hang straight included
17"	55"		4 lbs.	(1) 6", (1) 12" & (1) 18" extension rods w/hang straight included

W A T E R S P H E R E

Blown water glass spheres are embellished with a spun center column. Finished in Aged Silver with Champagne glass or Oil Rubbed Bronze with Smoke glass.









ITEM NO.	BULB
10331/1HAMB	(1) 60W Med.
10331/1HAQ	(1) 60W Med.
10331/1HRD	(1) 60W Med.
10431/1CLR	(1) 60W Med.
10431/1HAQ	(1) 60W Med.
10431/1HAMP	(1) 60W Med.
10431/1HME	(1) 60W Med.

* Bulb #1092 optional

* Please see pages 622-627 for pendant hanging options. (Pendants shown here for example only) 🐁

HAMMERED GLASS

This hammered glass series exudes a textural, graceful silhouette.



10431/1HAQ



10431/1HAMP Hammered Amber Plated

10431/1HME Hammered Mercury

W	Н	MAX. H	WEIGHT	ADDITIONAL DETAILS
5″	10″	84″	2 lbs.	Includes 6 feet of cord, Oil Rubbed Bronze finish
5″	10″	84″	2 lbs.	Includes 6 feet of cord, Oil Rubbed Bronze finish
5″	10″	84″	2 lbs.	Includes 6 feet of cord, Oil Rubbed Bronze finish
5″	10″	84″	2 lbs.	Includes 6 feet of clear cord, Satin Nickel finish
5″	10″	84″	2 lbs.	Includes 6 feet of clear cord, Satin Nickel finish
5″	10″	84″	2 lbs.	Includes 6 feet of brown cord, Oil Rubbed Bronze finish
5″	10″	84″	2 lbs.	Includes 6 feet of brown cord, Oil Rubbed Bronze finish








66212-2



ITEM NO.	BULB	W	Н	EXT.	WEIGHT	ADDITIONAL DETAILS
66210-1	(1) 60W Med.	5"	12″	9″	2 lbs.	
66211-1	(1) 60W Med.	5"	12"	7″	2 lbs.	Lamp arm swivels to up or down position
66212-2	(2) 60W Med.	13"	12"	9″	4 lbs.	Lamp arm swivels to up or down position
66213-3	(3) 60W Med.	20"	12"	9″	5 lbs.	Lamp arm swivels to up or down position
66214-4	(4) 60W Med.	29"	12"	9″	7 lbs.	Lamp arm swivels to up or down position
66216-1	(1) 60W Med.	5"	25″		2 lbs.	Includes 3 ft. of chain
66217-1	(1) 75W Med.	11"	25″	6	5 lbs.	Includes 3 ft. of chain
66221-1	(1) 75W Med.	11"	11″		3 lbs.	

QUINTON PARLOR

Inspired by chandelier glass of the Victorian period, this collection features white hand-blown glass with beautiful flutes and a leaf motif. A simple Oiled Bronze finished frame compliments the white glass adding idyllic charm.















SCHOOLHOUSE PENDANTS

In the early 1900's, schoolhouses, banks, and other public institutions began using fully enclosed pendants that not only gave off an abundance of light, but were also easy to clean and maintain. The period authentic styling is reflected in the fluted or patterned white blown glass and matching hardware finished in Polished Chrome, Satin Nickel and Oiled Bronze. These exclusive pendants exemplify the uncompromising historic styling.

* 1-6" and 2-12" extension rods with hang straight included

(1) 150W Med.

(1) 75W Med.

(1) 150W Med.

(1) 75W Med.

(1) 75W Med.

69039-1

69040-1

69042-1

69043-1

69050-1

69052-1

69053-1



WEIGHT ADDITIONAL DETAILS 3 lbs. Satin Nickel 8" 12″ 3 lbs. Oiled Bronze 9 lbs. Satin Nickel 3 lbs. Satin Nickel 3 lbs. Satin Nickel 9 lbs. Oiled Bronze 8" Oiled Bronze 3 lbs. 3 lbs. Oiled Bronze





ITEM NO.	BULB	W	Н	MAX. H	EXT.	WEIGHT	ADDITIONAL DETAILS
69044/1	(1) 60W Med.	9"	10"		-	3 lbs.	
69045/1	(1) 60W Med.	12"	12"	_	-	4 lbs.	
69054/1	(1) 60W Med.	9"	10"			3 lbs.	
69055/1	(1) 60W Med.	12"	12"			4 lbs.	

S C H O O L H O U S E F L U S H E S

In the early 1900's, schoolhouses, banks, and other public institutions began using fully enclosed ceiling fixtures that not only gave off an abundance of light, but were also easy to clean and maintain. The period authentic styling is reflected white blown glass and matching hardware finished in Satin Nickel or Oiled Bronze. These exclusive ceiling fixtures exemplify the uncompromising historic styling.

ITEM	NO. BUL	8 W	н	EXT.	WEIGHT	ADDITIONAL DETAILS
66322-4	(3) 100W Me	d. 18"	24"		10 lbs.	Aged Bronze finish
66323-4	(4) 100W Me	d. 20"	25"	-	22 lbs.	Aged Bronze finish

RESTORATION PENDANTS

A grouping of ceiling lighting developed with a discriminating concern for preserving historic lighting and architectural designs. This offering of expert restoration and replication fixtures is offered in a wide variety of styles and sizes.

LED option LED option available. When ordering include -LED after item number.



RESTORATION FLUSHES

A grouping of ceiling lighting developed with a discriminating concern for preserving historic lighting and architectural designs. This offering of expert restoration and replication fixtures is offered in a wide variety of styles and sizes.

ITEM NO.	BULB	W	Н	EXT.	WEIGHT	ADDITIONAL DETAILS
08096-AGB	(3) 75W Med.	16"	12"	-	5 lbs.	Antique Golden Bronze with Amber Antique glass
08097-AGB*	(3) 75W Med.	10"	9"		4 lbs.	Antique Golden Bronze with Amber Antique glass
08099-AGB	(3) 75W Med.	19"	14"		7 lbs.	Antique Golden Bronze with Amber Antique glass
08100-AGB*	(3) 75W Med.	12"	13″		3 lbs.	Antique Golden Bronze with Amber Antique glass
08101-AGB	(3) 75W Med.	16"	11"		5 lbs.	Antique Golden Bronze with Amber Antique glass
08103-AGB*	(3) 75W Med.	10"	10"	- (- (- (- (- (- (- (- (- (- (3 lbs.	Antique Golden Bronze with Amber Antique glass

* Regular medium base torpedo bulb recommended



08100-AGB



RESTORATION FLUSHES

ITEM NO.	BULB	W	Н	EXT.	WEIGHT	ADDITIONAL DETAILS
08092-AGB*	(3) 75W Med.	12"	12"	10	3 lbs.	Antique Golden Bronze with Amber glass
08093-AGB	(4) 75W Med.	20"	13"		8 lbs.	Antique Golden Bronze with Amber glass
08094-AGB	(3) 75W Med.	15"	15"		6 lbs.	Antique Golden Bronze with Amber glass
08095-AGB	(4) 75W Med.	19"	14"		8 lbs.	Antique Golden Bronze with Amber glass
08098-AGB*	(3) 75W Med.	11"	10"		3 lbs.	Antique Golden Bronze with Frosted glass and clear highlights
66092-3*	(3) 75W Med.	12"	12"		3 lbs.	Dark Silver with White Antique glass
66093-4	(4) 75W Med.	20"	13"		10 lbs.	Dark Silver with White Antique glass
66335-3	(3) 75W Med.	12"	9"		3 lbs.	Oiled Bronze with Frosted glass and clear highlights

* Regular medium base torpedo bulb recommended







d







N O R W I C H

The amber restoration glass of the Norwich collection features a timeless motif that is warm and inviting. The turned center column and ironwork is complemented by an Oiled Bronze finish.

ITEM NO.	BULB	W	Н	EXT.	WEIGHT	ADDITIONAL DETAILS
66190-1	(1) 60W Med.	8"	8"	10"	2 lbs.	
66191-3	(3) 75W Med.	14"	10"		5 lbs.	
66194-1	(1) 60W Med.	8"	8"		3 lbs.	1-6" and 2-12" extension rods with hang straight included
66195-3	(3) 100W Med.	57"	14"	16"	19 lbs.	
66196-3	(3) 60W Med.	21"	21"		9 lbs.	
66197-5	(5) 60W Med.	28"	20"		13 lbs.	







GLENDORA

Resembling an antique fan, this classically inspired semi-flush is surrounded by a Wrought Iron Black finished metalwork. Optional filament bulbs enhance the period authentic attributes.



н	MAX. H	EXT.	WEIGHT	ADDITIONAL DETAILS
18"	/ ()	8″	3 lbs.	Bulb #1092 optional
13"	87"	-	3 lbs.	Bulb #1092 optional
18"	92"		4 lbs.	Bulb #1092 optional

10"

PURCELL

The Purcell collection features genuine leather straps that suspend a steel wire cage finished in Weathered Iron.







14312/3

ITEM NO.	BULB	W	Н	MAX. H	EXT.	WEIGHT	ADDITIONAL DETAILS
14300/1	(1) 60W Med.	10"	8"	82"	_	3 lbs.	
14301/3	(3) 40W Cand.	12"	11"	40"	-	5 lbs.	(1) 6" & (2) 12" extension rods w/hang straight included
14302/3	(3) 60W Med.	17"	13"	42"		8 lbs.	(1) 6" & (2) 12" extension rods w/hang straight included

ITEM NO.	BULB	W	Н	MAX. H	EXT.	WEIGHT	ADDITIONAL DETAILS
14310/1	(1) 40W Cand.	4"	9"	83"	-	2 lbs.	
14311/1	(1) 60W Med.	7"	11"	85"	-	5 lbs.	
14312/3	(3) 40W Cand.	12"	11"	49"		11 lbs.	

E P H R A T A

The Ephrata series offers a tapered metal drum finished in Weathered Iron with solid brass fasteners and charming handle accents.

This collection features solid metal pendants that feature streetside café expressions precisely cut into a shade finished in Matte Black with gold accents. An eclectic addition to a breakfast nook or above a kitchen island.



14311/1

CAFÉ





ITEM NO.	BULB	W	Н	MAX. H	EXT.	WEIGHT	ADDITIONAL DETAILS
14290/1	(1) 60W Med.	8"	12"	50"	_	3 lbs.	
14291/1	(1) 60W Med.	12"	16"	54"	-	4 lbs.	
14292/3	(3) 60W Med.	16"	20"	58"		7 lbs.	

STRASBURG

This collection features conically shaped metal shades finished in Weathered Iron on the outside and antique gold on the inside. Each shade has authentic riveted brass patches and a hook accent on top.
 ITEM NO.
 BULB
 W

 66945/1
 (1) 60W Med.
 10"

 66955/1
 (1) 60W Med.
 10"

Inspired by traditional sconce designs, these sconces update classic styles with subtle, contemporary detailing allowing greater decorating flexibility. Offered in a Weathered Bronze or Oil Rubbed Bronze finish shown with optional filament bulb.

Н	MAX. H	EXT.	WEIGHT	ADDITIONAL DETAILS
10"	_	14″	2 lbs.	Bulb #1092 optional
10"		14"	2 lbs.	Bulb #1092 optional

U R B A N L O D G E



EARLY AMERICAN

The combination of wood and iron is a historic pairing of materials inspired by the early days of colonial America. Solid wood is either turned or milled to provide an understated hand-made character. The colonial maple finish compliments the Vintage Rust metalwork while the included Wheat linen shades cast a warm glow of light.



W	Н	EXT.	WEIGHT	ADDITIONAL DETAILS
12"	16"	18″	7 lbs.	
12"	18"	_	7 lbs.	
45"	25"		90 lbs.	

CHAPMAN

This series is reminiscent of the hurricane oil lanterns predominantly used in railroad and nautical applications in the late 1800's. Although powered by electric, the essence of this old world inspired collection remains. The Matte Black finish of the heavy ironwork cleverly contrasts the acid etched blown glass to complete the historic appeal.



This series features cast metal sockets, pipes, valve wheels, and a wood accented backplate (bath only) creating a vintage industrial expression with a multi-tone weathered finish.







ITEM NO.	BULB	W
14280/1	(1) 60W Med.	5"
14281/2	(2) 60W Med.	12"
14282/3	(3) 60W Med.	19"
14283/4	(4) 60W Med.	26"
14284/1	(1) 60W Med.	8"
14285/1	(1) 60W Med.	2"
14286/2	(2) 60W Med.	15"





14281/2



14280/1

Н	MAX. H	EXT.	WEIGHT	ADDITIONAL DETAILS
7"	-	7"	2 lbs.	Bulb #1092 optional
8"		6"	4 lbs.	Bulb #1092 optional
8"		6"	6 lbs.	Bulb #1092 optional
8"	-	6"	7 lbs.	Bulb #1092 optional
18"	-	8"	4 lbs.	Bulb #1092 optional
9"	41"	8"	3 lbs.	Bulb #1092 optional (1) 6" & (2) 12" extension rods w/hang straight included
7"	39"	2"	4 lbs.	Bulb #1092 optional (1) 6″ & (2) 12″ extension rods w/hang straight included



COGAND CHAIN

Bring back the industrial age with this nostalgic pendant that features an actual chain and cogs that resemble components used on machines at the turn of the century. Finish is Vintage Rust with antique amber glass.

VINTAGE

		<image/>	
BULB	W	н	
60W Med. (240 lumens)	2.5"	5"	
60W Med. (240 lumens)	1.25"	7"	
40W Cand. (160 lumens)]"	3.5"	
60W Med. (240 lumens)	1.75"	4.25"	
60W Med. (240 lumens)	1.25"	12"	

FILAMENT BULBS

These nostalgic light bulbs will enhance the look of any fixture especially those with visible bulbs.



CLASSICS Timeless Centerpieces









ITEM NO. (1) 60W Cand. 31095/1 31096/4 (4) 60W Cand. (6) 60W Cand. 31098/6 (6) 60W Cand.

A R M A N D

This collection reveals an intricate laser cut pattern adorned with amber teak crystals. The crystals are designed to mimic the shape of the openings in the Weathered Bronze finished metalwork, refining the balance of the contrasting materials.

Н	MAX. H	EXT.	WEIGHT	ADDITIONAL DETAILS
9"		4"	2 lbs.	ADA Compliant
22"	60"	_	12 lbs.	
24"	62"	-	17 lbs.	
18"	61"	12"	20 lbs.	



VIVA NATURA

Brilliant arrays of crystal spears highlight the design of the Viva Natura collection. Overlapping steel wires, finished in Aged Silver, form various shapes while crystals sparkle when illuminated yet still fascinate when unlit. The combination of these elements transforms this design into a sculpture of textured light.



ITEM NO.	BULB	W
31772/1	(1) 60W Med.	8"
31773/3	(3) 60W Cand.	12"
31774/5	(5) 60W Cand.	20"
31778/6	(6) 60W Cand.	23"
31779/6+3	(9) 60W Cand.	30"



Shown as semi-flush 14" H


31774/5 31772/1

H	MAX. H	EXI.	WEIGHT	ADDITIONAL DETAILS
8"	46"	-	3 lbs.	(1) 6", (1) 12" & (1) 18" extension rods w/hang straight included
22"	60"		8 lbs.	
9"	44"		13 lbs.	(1) 6", (1) 12" & (1) 18" extension rods w/hang straight included
29"	67"	1920	21 lbs.	요즘 아이가 가 손에서 비가 들어가 봐야?
27"	65"		28 lbs.	



VIVA NATURA

ITEM NO.	BULB	W	Н	MAX. H	EXT.	WEIGHT	ADDITIONAL DETAILS
31770/2	(2) 60W Cand.	15"	8"		8"	4 lbs.	Pocket Sconce
31771/6	(6) 60W Cand.	18"	11"	52"	_	13 lbs.	(1) 6", (1) 12" & (1) 24" extension rods w/hang straight included
31776/6	(6) 60W Cand.	18"	31"	73"		19 lbs.	(1) 6", (1) 12" & (1) 24" extension rods w/hang straight included
31777/8	(8) 60W Cand.	25"	41"	83"	-	36 lbs.	(1) 6", (1) 12" & (1) 24" extension rods w/hang straight included
31780/6	(6) 60W Cand.	18"	24"	68"		23 lbs.	(1) 6", (1) 12" & (1) 24" extension rods w/hang straight included
31781/8	(8) 60W Cand.	25"	32"	74"		52 lbs.	(1) 6", (1) 12" & (1) 24" extension rods w/hang straight included



VIVA NATURA

ITEM NO.	BULB	W
31430/1	(1) 60W Cand.	8"
31431/3	(3) 60W Cand.	23"
31432/6	(6) 60W Cand.	26"
31433/8	(8) 60W Cand.	37"

Н	MAX. H	EXT.	WEIGHT	ADDITIONAL DETAILS
15"		6"	3 lbs.	
11"		-	9 lbs.	
27"	65"		20 lbs.	
31"	69"	-	29 lbs.	







JAUSTEN

The Jausten collection infuses mission styling with its crystal filigree design, which is woven throughout the metalwork of the arms and basket. An Antique Bronze finish contrasts the clear crystals and highlights the unique angular design.



11/65/5+5

ITEM NO.	BULB	W
11780/2	(2) 60W Cand.	14"
11781/4	(4) 60W Cand.	16"
11782/5	(5) 60W Cand.	21"
11783/5	(5) 60W Cand.	20"
11784/7	(7) 60W Cand.	30"
11785/5+5	(10) 60W Cand.	30"

Н	MAX. H	EXT.	WEIGHT	ADDITIONAL DETAILS
10"		7"	4 lbs.	Pocket Sconce
14"			7 lbs.	
17"			10 lbs.	
34"	73"	-	16 lbs.	
43"	82"		29 lbs.	
33"	72"		20 lbs.	



EMPIRE

The Empire collection captures the regal beauty of French Empire design with it's classic shape and extravagant crystal. Tapered crystal combinations gracefully flow from top to bottom via a glass bead-lined frame finished in Mocha. Unique curved crystals encircle the mid-section of the fixture creating a unique transition between the bowl and center column of each fixture.

ITEM NO.	BULB	W	Н	MAX. H	EXT.	WEIGHT	ADDITIONAL DETAILS
46040/2	(2) 60W Cand.	12"	18″		5"	4 lbs.	
46044/4	(4) 60W Cand.	16"	11"		-	10 lbs.	
46045/6	(6) 60W Cand.	22"	23"			17 lbs.	
46046/3	(3) 60W Cand.	11"	23"	61"	-	10 lbs.	
46047/6	(6) 60W Cand.	16"	32"	70"	() - ()	17 lbs.	- ~ 24 (M) /의 상동값(M=m_ = 2)
46048/6+3	(9) 60W Cand.	23"	42"	80"	-	31 lbs.	
46049/8+6	(14) 60W Cand.	35"	32"	70"		24 lbs.	




ITEM NO.	BULB	W	Н	EXT.	WEIGHT	ADDITIONAL DETAILS
11284/2	(2) 60W Cand.	11″	11″	6″	4 lbs.	Sconce
11285/1	(1) 60W Cand.	6″	9″		4 lbs.	(1) 6" & (2) 12" extension rods w/ hang straight included
11286/4	(4) 60W Cand.	13″	10″		7 lbs.	
11287/6	(6) 60W Cand.	17″	8″		13 lbs.	(1) 6" & (2) 12" extension rods w/ hang straight included
11288/6	(6) 60W Cand.	20″	29″	_	21 lbs.	
11584/1	(1) 60W Cand.	6″	9″	4″	3 lbs.	ADA Compliant
11585/2	(2) 60W Cand.	14″	5″	5″	5 lbs.	
11586/4	(4) 60W Cand.	24″	5″	5″	8 lbs.	
11587/6	(6) 60W Cand.	34″	5″	5″	11 lbs.	

AMHERST

This collection showcases sparkling polished crystal weaved into an intricate wrought iron frame. The modern drum shape updates an otherwise traditional style while a rich, Antique Bronze finished frame provides the necessary contrast to allow the crystal elements to be fully recognized.





VILLEGOSA

The Villegosa series features our filigree crystal in a tapered hexagonal design. Oversized rectangular crystals at each corner and metal filigree accents on top enhance this collection's elegance. Finished in Aged Silver or Spanish Bronze, these items can be hung as a pendant or mounted as a semi flush.



 ITEM NO.
 BULB
 W

 11710/6
 (6) 60W Cand.
 13

 11711/8
 (8) 60W Cand.
 17

 11720/6
 (6) 60W Cand.
 13

 11721/8
 (8) 60W Cand.
 17



own as semi-flush





Н	MAX. H	EXT.	WEIGHT	ADDITIONAL DETAILS
20"	59"	-	10 lbs.	Aged Silver finish
23"	62"	-	13 lbs.	Aged Silver finish
20"	59"	-	10 lbs.	Spanish Bronze finish
23"	62"		13 lbs.	Spanish Bronze finish







ELIZABETHAN

This new-age Renaissance collection graces the home with accents inspired by a moon-lit stroll along St Paul's Cathedral. The extraordinary cohesiveness of this collection captures the grandeur and grace of an era when art and architecture were as one. The captivating lines of the Dark Bronze finish accented by brilliant 32% lead crystal may adorn the grandest of settings.



ITEM NO.	BULB
5960/1	(1) 60W Cand.
5962/3	(3) 60W Cand.
5963/6	(6) 60W Cand.
5964/3	(3) 60W Cand.
5967/6+4	(10) 60W Cand.
5970/2	(2) 60W Cand.



SKKKI.

00

99996 9999999



W	Н	EXT.	WEIGHT	ADDITIONAL DETAILS
5″	12″	9″	3 lbs.	Fabric shade # 1023 optional
13″	7″	- //	6 lbs.	
17″	10″		10 lbs.	
13″	14″		8 lbs.	
26″	29″	— — · · ·	21 lbs.	Fabric shade # 1023 optional
13″	7″	6″	4 lbs.	Pocket Sconce





ITEM NO.	BULB	W
5965/4	(4) 60W Cand.	17″
5972/1	(1) 60W Cand.	5″
5973/4+1	(5) 60W Cand.	12″
15974/5	(5) 60W Cand.	13"
15975/8	(8) 60W Cand.	17"
15976/1	(1) 60W Cand.	6"
15986/1	(1) 60W Cand.	6"

ELIZABETHAN

Н	MAX. H	EXT.	WEIGHT	ADDITIONAL DETAILS
27″	-	-	14 lbs.	
8″	-	-	3 lbs.	(1) 6" & (2) 12" extension rods with hang straight included
17″	-	-	9 lbs.	Chain hung or semi-flush mount adaptable
13"	56"		11 lbs.	
17"	60"	(). <u>–</u> V()	16 lbs.	Aged Silver finish
9"	83"		2 lbs.	
9"	83"		2 lbs.	







CHRISTINA

This collection displays a glamorous arrangement of filigree crystal that is carefully woven into a victorian inspired Mocha finished frame. Each line of crystal is graduated from the center to the outer edge, ending with a scalloped banding of large round faceted crystals.



ITEM NO.	BULB	W	Н	EXT.	WEIGHT	ADDITIONAL DETAILS
12023/2	(2) 60W Cand.	14"	8"	8"	7 lbs.	
12024/5	(5) 60W Cand.	20"	26"		18 lbs.	
12025/6	(6) 60W Cand.	26"	30"		26 lbs.	



R E N A I S S A N C E

Experience the re-birth of crystal! Adorned with 32% lead polished crystal, the Renaissance collection vigorously captures your spirit with an array of graceful and unexpected movements, exuding an aura of energy that radiates from a single point. The intricately carved details and our Sunset Silver finish contributes to the mystical beauty of this collection.

ITEM NO.	BULB	W
16239/5	(5) 60W Cand.	13"
16240/8	(8) 60W Cand.	17"
16241/2	(2) 60W Cand.	11″
16242/1	(1) 100W Med.	6″
16243/4	(4) 60W Cand.	15"
16244/6	(6) 60W Cand.	21"



Shown as semi-flush 13" H



16243/4



Н	MAX. H	EXT.	WEIGHT	ADDITIONAL DETAILS
17"	56"	-	12 lbs.	
21"	60"	_	17 lbs.	
8″		5″	3 lbs.	Pocket Sconce
9″	48″		4 lbs.	(1) 6", (1) 12" & (1) 18" extension rods w/hang straight included
6"	43"		11 lbs.	(1) 6", (1) 12" & (1) 18" extension rods w/hang straight included
31"	70"		23 lbs.	





R E N A I S S A N C E

ITEM NO.	BULB	W
6230/2	(2) 60W Cand.	14″
6236/6	(6) 60W Cand.	28″
6237/6+3	(9) 60W Cand.	34″

Н	MAX. H	EXT.	WEIGHT	ADDITIONAL DETAILS
13″		9″	4 lbs.	Fabric shade # 1058 included
29″			14 lbs.	Fabric shade #1058 included
33″			18 lbs.	Fabric shade #1058 included



RENAISSANCE

ITEM NO.	BULB	W
6231/1	(1) 3-Way 100W Med.	15″
6232/4	(4) 60W Cand.	16″
6233/6	(6) 60W Cand.	20″
6234/6	(6) 60W Cand.	20″
6235/4	(4) 60W Cand.	19″
6238/2	(2) 60W Cand.	14″
16245/6	(6) 60W Cand.	24"

Н	MAX. H	EXT.	WEIGHT	ADDITIONAL DETAILS
32″			7 lbs.	Shade included
11″		-	11 lbs.	
21″		2.) <u>-</u> 1.0	19 lbs.	
30″			21 lbs.	
22″		_	9 lbs.	Fabric shade #1058 included
6″	-	6″	5 lbs.	Pocket Sconce
12"			23 lbs.	





SENECAL

Senecal reflects European elegance with Spanish motifs and vibrant Egyptian crystal. The graceful ironwork, crystal spheres and Spanish Bronze finish makes for a stunning collection.

ITEM NO.	BULB
2400/2	(2) 60W Cand.
2402/6	(6) 60W Cand.
2404/6+6	(12) 60W Cand
11001/1	(1) 60W Cand.
11000/2	(2) 60W Cand.



W	Н	EXT.	WEIGHT	ADDITIONAL DETAILS
14″	8″	6″	7 lbs.	Pocket sconce
20″	14″	-	12 lbs.	
26″	31″		28 lbs.	Fabric shade #1081 optional
6″	22″		5 lbs.	(1) 6" & (2) 12" extension rods w/hang straight included
15″	22″	7″	8 lbs.	Fabric shade #1081 optional









A N D A L U S I A

The luxuriousness of filigree crystal is unmistakable. The Andalusia collection features our glass bead-lined scrolled iron frame enhanced with shimmering crystals and an Aged Silver finish to blend with a multitude of design themes.



11690/2

ITEM NO.	BULB	W
11690/2	(2) 60W Cand.	12"
11691/4	(4) 60W Cand.	24"
11692/3	(3) 60W Cand.	14"
11693/2	(2) 60W Cand.	13"
11694/4	(4) 60W Cand.	17"
11695/8	(8) 60W Cand.	24"
11696/6+3	(9) 60W Cand.	28"





Н	MAX. H	EXT.	WEIGHT	ADDITIONAL DETAILS
6"		5"	4 lbs.	
6"		5"	7 lbs.	
31"	70"	80-07	8 lbs.	
6"			6 lbs.	
6"			10 lbs.	
9"		_	21 lbs.	
25"	71"	<u> - 1</u>	19 lbs.	



S A S H A

(1) 100W Med.

The Sasha pendant invokes the Victorian period with a scalloped fringe and an abundance of interlaced crystal. Choose between Aged Silver or Spanish Bronze.

4 lbs. Spanish Bronze finish

Inspired by the beauty and grace of a flower, this series features a multi-tiered flower shaped crystal basket with crystal accoutrements. The crystal bobeches, crystal ball topped center column, and draped crystal beading are interconnected amongst the Sunset Silver finished framework.

W	Н	EXT.	WEIGHT	ADDITIONAL DETAILS
19"	11"		10 lbs.	
26"	22"	-	16 lbs.	

FLOR LA







R O C H E L L E

Rochelle is a magnificent collection featuring elegant amber crystal highlights, scrolling Weathered Mahogany finished ironwork and intricate castings. Incorporating elements of Renaissance design with graceful proportions, Rochelle reflects regal design and classic appeal.

ITEM NO.	BULB
3341/2	(2) 60W Cand.
3343/3	(3) 60W Cand.
3344/6	(6) 60W Cand.
3345/8+4	(12) 60W Cand.

W	Н	EXT.	WEIGHT	ADDITIONAL DETAILS
12″	18″	11″	3 lbs.	
18″	24″		10 lbs.	
28″	31″		16 lbs.	
42″	43″		52 lbs.	







2164/6+3

2165/8+4 2166/10+5

R E G E N C Y

Inspired by the scrolling design of the Trump family crest, Regency creates a rich and regal ambiance. The solid cast iron scrolls and Burnt Bronze finish compliments the delicate weathered gold leaf accents and caramel amber glass to create a dramatic and stunning collection.



(6) 60W Med. (6) 60W Med.

(9) 60W Med. (12) 60W Med.

(15) 60W Med.



W	Н	EXT.	WEIGHT	ADDITIONAL DETAILS
39″	31″	22″	40 lbs.	
28″	33″		43 lbs.	
28″	36″	-	50 lbs.	
36″	40″		76 lbs.	
41″	48″		110 lbs.	



R E G E N C Y

(1) 75W Med.

(2) 75W Med.

(3) 75W Med.

(4) 75W Med.

(2) 60W Med.

(2) 60W Med. (3) 60W Med.

2150/1

2151/2 2152/3

2153/4

2154/1 2155/2

2156/2

W	Н	EXT.	WEIGHT	ADDITIONAL DETAILS
6″	18″	7″	5 lbs.	
20″	11″	8″	7 lbs.	
30″	11″	8″	10 lbs.	
39″	11″	8″	12 lbs.	
6″	13″	10″	3 lbs.	
16″	24″	9″	11 lbs.	
16″	10″	-	9 lbs.	
19″	20″		16 lbs.	





MILLWOOD

Millwood reflects formal elegance and upscale design. Delicate leaf motifs and detailed ironwork compliment the distinct crystal pieces. The Antique Bronze finish with gold highlights accent the intricate detail and classic appeal of the collection.



2490/1



	W	Н	EXT.	WEIGHT	ADDITIONAL DETAILS
2.22	7″	11″	5″	4 lbs.	Pocket sconce
	15″	10″	-	11 lbs.	
	18″	21″	- //	18 lbs.	
	19″	31″	_	28 lbs.	
	25″	29″		23 lbs.	Fabric shade #1080 optional
	29″	39″		35 lbs.	Fabric shade #1080 optional









GEORGIAN COURT

During the mid-eighteenth century, the Georgian style became immensely popular, not only in England, but also in Colonial America. The "Colonial" home was influenced by the Georgian style, characterized by a sense of proportion, balance, and carefully thought out details. Furniture and objects of the time were of a larger scale, yet with a lighter feeling than earlier periods. This lighter feeling transmitted grace, elegance, and prominence, and allowed details to become more of the focal point, rather than the principle elements of the structure. The Georgian Court Collection reflects those earlier influences with well-balanced proportions, attractive brace finished details, and ember alars with a marbelized finish and desertive ring. proportions, attractive brass finished details, and amber glass with a marbelized finish and decorative ring.

	W	Н	EXT.	WEIGHT	ADDITIONAL DETAILS
1	6″	15″	8″	4 lbs.	
	18″	12″		13 lbs.	
	21″	19″	_	15 lbs.	
	6″	16″	- 0	3 lbs.	
	31″	39″		29 lbs.	
	48″	62″		70 lbs.	



CHELSEA

Chelsea integrates intricate harlequin detailing with a crystal embedded empire style tramework. The clean, flowing lines, Aged Silver finish and elegant glass accents create an attractive and unique collection.



ITEM NO.	BULB
3820/2	(2) 60W Cand.
3821/3	(3) 60W Cand.
3822/4	(4) 60W Cand.
3823/1	(1) 60W Cand.
3824/2	(2) 60W Cand.
3825/3	(3) 60W Cand.
3826/5	(5) 60W Cand.

W	Н	EXT.	WEIGHT	ADDITIONAL DETAILS
20″	11″	8″	5 lbs.	
30″	11″	8″	7 lbs.	
39″	11″	8″	10 lbs.	
5″	19″	8″	3 lbs.	
15″	22″	10″	6 lbs.	
17″	14″	-	4 lbs.	
26″	30″		16 lbs.	





14006/8+4+4

C A M B R I D G E

The Cambridge collection combines heavy forged iron with genuine stone candle covers. When lit, the stone gives off a subtle warm glow while discreetly placed halogen lights provide the benefit of clean, functional down lighting. Finished in Moonlit Rust, this series will create a bold and historic presence.

ITEM NO.	BULB	W	Н	EXT.	WEIGHT	ADDITIONAL DETAILS
14000/1+1	(1) 60W Cand. (1) 50W GU10	7″	12″	7″	6 lbs.	Downlight Switch included
14003/1	(1) 60W Cand.	5″	36″	7″	6 lbs.	
14004/1+1	(1) 60W Cand. (1) 50W GU10	10″	23″	5″	4 lbs.	Downlight Switch included, (1) 6" & (2) 12" extensions rods with hang straight included
14005/5+5	(5) 60W Cand. (5) 50W GU10	33″	34″		43 lbs.	Downlight Switch included
14006/8+4+4	(12) 60W Cand. (4) 50W GU10	42″	44″		93 lbs.	Downlight Switch included



14005/5+5





EMILION

Drawing inspiration from the creative spirit of the French Renaissance, Emilion incorporates styles indicative of the era, blending natural influences with elegant charm. The Burnt Bronze finished metalwork allows the crystal embellishments to radiate. The distinctive attributes meld together to form a compelling statement of originality.

ITEM NO.	BULB
2180/2	(2) 60W Cand.
2181/3	(3) 60W Med.
2183/6	(6) 60W Cand.
2184/6+3	(9) 60W Cand.

W	Н	EXT.	WEIGHT	ADDITIONAL DETAILS
11″	17″	8″	4 lbs.	Fabric shade #1081 optional
19″	15″	_	12 lbs.	
23″	28″		13 lbs.	Fabric shade #1081 optional
32″	40″	-	19 lbs.	Fabric shade #1081 optional



ALLESANDRIA

18″

58"

The Allesandria collection features majestic open work detailing in the French Baroque style. The frame has a multi-step finish of Burnt Bronze with weathered gold leaf accents. The scalloped glass displays an elegant tapered shape with an antique amber finish.

4 lbs. (1) 6", (1) 12" & (1) 18" extension rods w/hang straight included

(6) 40W G9 (included)

(12) 40W G9 (included

7958/6

7959/8+4

(1) 60W Cand.

11554/1

W	Н	EXT.	WEIGHT	ADDITIONAL DETAILS
13″	18″	6″	4 lbs.	
27″	13″	7″	8 lbs.	Can be mounted as a flush or sconce
22″	19″	-	10 lbs.	
29″	24″		22 lbs.	

FIORITURA

This botanical bouquet with Italian inspiration is roped neatly to provide rustic tranquility. This collection embodies juxtaposed diversity; forged iron workings in an Aged Bronze finish, offset by soft tulips that are hand-blown and hand tooled.





CIRCEO

The magnetic influences of this winter garden collection are the intertwined branches accented by delicately cradled crystals that resemble frozen water droplets. This collection is featured in an Antique White or Deep Rust finish.

ITEM NO.	BULB
8050/3	(3) 60W Cand.
8053/5	(5) 60W Cand.
8054/5	(5) 60W Cand.
8055/8+4	(12) 60W Cand
8056/10+5	(15) 60W Cand
8058/3	(3) 60W Cand.

W	Н	EXT.	WEIGHT	ADDITIONAL DETAILS
17″	24″	9″	5 lbs.	
21″	17″	-)	7 lbs.	
27″	28″		9 lbs.	
42″	38″		19 lbs.	
54″	46″		26 lbs.	
16″	13″		5 lbs.	




CIRCEO

ITEM NO.	BULB	W	Н	MAX. H	EXT.	WEIGHT	ADDITIONAL DETAILS
8059/2	(2) 60W Med.	24″	12″		_	8 lbs.	
8069/2	(2) 60W Med.	24″	12″		_	8 lbs.	Russet Beige finish
18130/2	(2) 60W Cand.	12"	9"	-	7"	3 lbs.	Pocket sconce
18132/3	(3) 60W Med.	20"	18″			10 lbs.	
18133/1	(1) 100W Med.	10"	10"	48"	15 <u>-</u> M	3 lbs.	
18134/4	(4) 60W Cand.	19"	19"	57"	-	7 lbs.	
18135/5	(5) 60W Cand.	24"	24"	63"		11 lbs.	









ITEM NO.	BULB	W
18111/2	(2) 60W Med.	17"
18112/3	(3) 60W Cand.	11"
18113/5	(5) 60W Cand.	21"
18123/1	(1) 100W Med.	10"
18124/4	(4) 60W Cand.	19"
18125/5	(5) 60W Cand.	24"

Н	MAX. H	EXT.	WEIGHT	ADDITIONAL DETAILS
11"		- 1	7 lbs.	
12"		_	4 lbs.	
18"		- 1	6 lbs.	
10"	48"	- 1	3 lbs.	
19"	57"	_	7 lbs.	
24"	63"		11 lbs.	







SAGEMORE

Inspired by the beauty of a wild cluster of vines, the Sagemore collection features crystal accented vines formed into an elegantly adaptable shape. A Bronze Rust finish offers the perfect compliment to the ample array of crystal that adorns this series.

18143/5

ITEM NO.	BULB	W
18140/2	(2) 60W Cand.	12"
18141/1	(1) 100W Med.	8"
18142/3	(3) 60W Cand.	13"
18143/5	(5) 60W Cand.	22"
18144/3	(3) 60W Cand.	15"
18145/5	(5) 60W Cand.	21"
18147/8+4	(12) 60W Cand.	37"

Н	MAX. H	EXT.	WEIGHT	ADDITIONAL DETAILS
16"		6"	3 lbs.	
9"	49"		2 lbs.	Bulb #1092 optional
17"	55"		4 lbs.	
26"	65"		9 lbs.	
16"	56"		6 lbs.	
22"	62"		10 lbs.	
40"	114"		24 lbs.	



11775/5

This collection blends organic forms and textures with a neutral finish for versatility in a wide range of room settings. An abundance of large crystal leaves are enhanced by the nature inspired branches that are finished in Burnt Bronze.





ITEM NO.	BULB	W
11773/8	(8) 60W Cand.	30"
11775/5	(5) 60W Cand.	25"
11777/8+4	(12) 60W Cand.	52"

11773/8

Н	MAX. H	EXT.	WEIGHT	ADDITIONAL DETAILS
30"	68"	-	15 lbs.	
17"	55"		7 lbs.	
31"	105"		24 lbs.	



C R Y S T A L B R A N C H E S



ITEM NO.	BULB	W
11770/2	(2) 60W Cand.	12"
11771/3	(3) 60W Cand.	15"
11772/6	(6) 60W Cand.	24"
11774/3	(3) 60W Cand.	18"
11776/6+3	(9) 60W Cand.	33"

Н	MAX. H	EXT.	WEIGHT	ADDITIONAL DETAILS
19"	-	6"	3 lbs.	
37"		7"	4 lbs.	
8"			6 lbs.	아이는 것 같은 것은 나는 것은 것을 하는 것이다.
18"	56"		5 lbs.	
23"	61"		11 lbs.	



HERITAGE

This series is a tribute to England's first porcelain manufacturers dating back to the mid-18th century. Factories of the time developed product for the aristocratic market. Although many are no longer in operation, the techniques used then still apply today of hand-working molds and patterns. The strength and non-porous nature of porcelain allow intricate details and shapes as evidenced in the exquisite flowers accenting this series. This collection has crystal accents and intertwined branches finished in Cream.

ITEM NO.	BULB
8090/2	(2) 60W Cand.
8091/3	(3) 60W Cand.
8092/6	(6) 60W Cand.
18093/1	(1) 60W Cand.
18094/3	(3) 60W Cand.
18096/3	(3) 60W Cand.



	W	Н	EXT.	WEIGHT	ADDITIONAL DETAILS
2.2	15″	18″	6″	3 lbs.	Pink porcelain roses and crystal
	18″	18″	_	7 lbs.	Pink porcelain roses and crystal
	22″	20″	- //	10 lbs.	Pink porcelain roses and crystal
	7″	12″	6″	2 lbs.	Pink porcelain roses and crystal
	27″	11″	6″	4 lbs.	Pink porcelain roses and crystal
	17″	8″		6 lbs.	Pink porcelain roses and crystal





85004


ITEM NO.	BULB	W	Н	WEIGHT	ADDITIONAL DETAILS
7044/3	(3) 60W Cand.	19″	13″	8 lbs.	
85001	(3) 60W Cand.	17″	18″	6 lbs.	
85002	(6) 60W Cand.	29″	26″	14 lbs.	
85003	(9) 60W Cand.	33″	31″	20 lbs.	
85004	(18) 60W Cand.	56″	81″	66 lbs.	

CRISTALLO FIORE

The Deep Rust finish of the Cristallo Flore collection sets the backdrop for an elegant array of hand-blown glass florets. The neatly wrapped bouquet with drops of amber and clear crystal, add distinguishing design elements, indicative of Italian creativity.







C R I S T A L L O F I O R E







	W	Н	EXT.	WEIGHT	ADDITIONAL DETAILS
	18″	11″	9″	7 lbs.	
	26″	11″	9″	10 lbs.	
	14″	24″	8″	5 lbs.	
	27″	12″		7 lbs.	
	38″	13″		17 lbs.	
	6″	14″	9″	3 lbs.	
e Ales	30″	8″	6″	4 lbs.	







HUARCO

The true source of the Amazon was discovered in 1953 to be a small stream, The Huarco, in the Andes Mountains of Peru. The thick canopy of foliage that surrounds this meandering waterway was the inspiration for the collection. The refreshing green leaves invoke a feeling of a tropical rain forest. Complimenting the hand-blown amber glass, the base of each blossom is adorned with chestnut hues clasping clear crystal droplets.

ITEM NO.	BULB	W	Н	EXT.	WEIGHT	ADDITIONAL DETAILS
16050	(2) 40W G9 (included)	16″	12″	10″	3 lbs.	
86051	(3) 40W G9 (included)	16″	19″	- 1	5 lbs.	
86052	(3) 40W G9 (included)	23″	16″	16 <u>–</u> M	6 lbs.	
86053	(6) 40W G9 (included)	28″	24″		12 lbs.	
86054	(8) 40W G9 (included)	28″	24″		13 lbs.	









_	ITEM NO.	BULB	W	Н	EXT.	WEIGHT	ADDITIONAL DETAILS
	20058/2	(2) 60W Med.	14″	22"	7"	5 lbs.	Sconce
	20059/4	(4) 60W Med.	22"	37"	_	19 lbs.	
	20089/3	(3) 60W Med.	16"	15"		3 lbs.	Semi Flush

BRILLARÉ

An arrangement of multi-colored crystal florets sets a lovely theme for any décor. This collection is set apart from others with its bold, rich colors throughout, as well as vines that seem to grow naturally in various directions. Notice the crystal tips on the ends of the vines that resemble a drop of freshly fallen rain.

The Winterberry collection offers a multitude of clear glass balls accenting the Antique Darkwood finished branches. This series has the appearance of branches covered with frozen water droplets that seemingly grow through its cream fabric shade and transluscent diffuser.



WINTERBERRY

mary-kateandashley



4050/2





4051/1


R O S A V I T A

The pink rose has long been associated with poetic romance and gracefulness, but it also means light-heartedness and fun. The Rosavita collection will appeal to your love of passion and romance, as well as your playful side. Deep pink roses are complemented by light pink crystal accents and an Antique White finish.

BULB
(2) 60W Cand.
(1) 60W Med.
(3) 60W Cand.
(3) 60W Cand.
(5) 60W Cand.



W	Н	EXT.	WEIGHT	ADDITIONAL DETAILS
11″	15″	7″	2 lbs.	
13″	28″		6 lbs.	
19″	10″		4 lbs.	
15″	18″	_	4 lbs.	
18″	21″		7 lbs.	



O P U L E N C E

Gorgeous collection with five crystal color options and two finishes.





ITEM NO.	BULB	W	Н	EXT.	WEIGHT	ADDITIONAL DETAILS
4000/2	(2) 60W Cand.	12″	15″	7″	3 lbs.	Antique White finish, shown with Rose Crystal
4001/3	(3) 60W Cand.	17″	22″		6 lbs.	Antique White finish, shown with Rose Crystal
4002/5	(5) 60W Cand.	20″	25″		9 lbs.	Antique White finish, shown with Rose Crystal
4003/6+3	(9) 60W Cand.	25″	28″		12 lbs.	Antique White finish, shown with Rose Crystal
4010/2	(2) 60W Cand.	12″	15″	7″	3 lbs.	Rust finish, shown with Amber Crystal
4011/3	(3) 60W Cand.	17″	22″		6 lbs.	Rust finish, shown with Amber Crystal
4012/5	(5) 60W Cand.	20″	25″	_	9 lbs.	Rust finish, shown with Amber Crystal
4013/6+3	(9) 60W Cand.	25″	28″		12 lbs.	Rust finish, shown with Amber Crystal



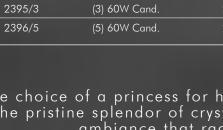
* Please indicate crystal color at end of item number [AMB] for Amber, [AQ] for Aqua, [CL] for Clear, [LM] for Lime, and [RS] for Rose



ITEM NO.	BULB	W	н	WEIGHT	ADDITIONAL DETAILS
413-AS	(3) 60W Cand.	15"	18"	14 lbs.	Antique Silver finish, clear crystal
4021/1	(1) 60W Med.	12″	16″	5 lbs.	Rust finish, clear crystal
4040/3	(3) 60W Cand.	13″	18″	3 lbs.	Antique White finish, clear and pink crystal
4041/3	(3) 60W Cand.	13″	15″	3 lbs.	Antique White finish, clear and pink crystal
12002/1	(1) 100W Med.	10″	17″	5 lbs.	Rust finish, clear crystal
12008/1	(1) 60W Cand.	10″	16″	4 lbs.	Antique White finish, pink crystal
12017/1	(1) 60W Med.	10″	15″	3 lbs.	Antique White finish, clear crystal

ELISE

These petite chandeliers offer a waterfall of crystal accents to add a touch of class to intimate spaces.



(1) 60W Cand.

(2) 60W Cand.

2392/2



	2396/5		
ITEM NO. BULB	ITEM NO.	BULB	







W	н	EXT.	WEIGHT	ADDITIONAL DETAILS
6″	14″	10″	4 lbs.	Shades included
17″	14″	9″	4 lbs.	Shades included
20″	24″		8 lbs.	Shades included
23″	24″		12 lbs.	Shades included

PRINCESS

The choice of a princess for her palace, this collection exudes graceful elegance with the pristine splendor of crystal. Silk string shades and iced glass add to the palatial ambiance that radiates from this collection. Finished in Polished Chrome.





O. BULB W H EXT. WEIGHT ADDITIONAL DETAILS	ITEM NO.
BULB W H EXT. WEIGHT ADDITIONAL DETAILS	44005/6
(9) 60W Cand. 25" 20" – 12 lbs.	D1812
	DIOIZ

RENEE

This elegant Empire style collection features strips of crystal beads embedded into openings in the metalwork. This creates a striking patterned effect as light passes through the lines of crystal and impart contrast to the Aged Silver metal surface. Sheer white fabric shades included.

This collection boasts a substantial solid clear crystal center column that is cut and polished to perfection. Hand-formed blown glass arms taper outward to hold cut crystal bobeches which is carefully complimented by metal accents finished in Polished Chrome.



 W
 H
 EXT.
 WEIGHT
 ADDITIONAL DETAILS

 24"
 27"
 33 lbs.
 Fabric shade #1091 optional

 17"
 32"
 11 lbs.
 Pure white faux silk shade and fabric liner

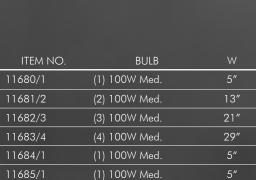
D O N A L D S O N



JAYDEN

Characterized by modern elegance, this collection features solid steel ball accents which are set among contrasting frosted reeded glass and Polished Chrome hardware.





(6) 100W Med.

11686/6

28″



Н	MAX. H	EXT.	WEIGHT	ADDITIONAL DETAILS
9″		6″	4 lbs.	
10″		6″	6 lbs.	
10″	-	6″	9 lbs.	
10″	-	6″	11 lbs.	
22"		6″	4 lbs.	
9"	48"	-	4 lbs.	(1) 6", (1) 12" & (1) 18" extension rods w/hang straight included
26"	65"		22 lbs.	





AUBREE

This collection offers highly polished K9 crystal beads and rectangle crystals that capture the light in an unimaginable array of sparkling beauty. The machined aluminum candle covers capture light while the Polished Nickel finish bounces the shimmering light textures among the sweeping lines.

ITEM NO.	BULB	W
31500/2	(2) 60W Cand.	15"
31501/6	(6) 60W Cand.	23"
31502/3+3	(6) 60W Cand.	14"
31503/3	(3) 60W Cand.	11"
31504/3	(3) 60W Cand.	11"
31515/3	(3) 60W Cand.	13"







Н	MAX. H	EXT.	WEIGHT	ADDITIONAL DETAILS
11″		-	10 lbs.	
26"	67"		10 lbs.	
27"	68"		17 lbs.	
19"	57"		4 lbs.	
16"	54"		7 lbs.	
02"	<i>4</i> 1 <i>″</i>		10 lbs	



HAMMOND

Clear crystals are delicately set inside individual metal rings to form a collective display of shimmering light. Finished in Polished Chrome.



ITEM NO.	BULB	W
10480/1	(1) 60W Med.	7"
10481/3	(3) 60W Cand.	16"
10482/4	(4) 60W Cand.	16"
10483/5	(5) 60W Cand.	24"



10482/4

Н	MAX. H	EXT.	WEIGHT	ADDITIONAL DETAILS
8"	46"	- 1	2 lbs.	(1) 6", (1) 12" & (1) 18" extension rods w/hang straight included
8"		-	4 lbs.	
11"			6 lbs.	
25"	63"		9 lbs.	



		2
l d	1	ġ.
52.40	Stark	
AVC.		Ý
	Sec.	



ITEM NO.	BULB	W	Н	MAX. H	EXT.	WEIGHT	ADDITIONAL DETAILS								
11805/12+6	(6) 60W Cand.	20"	21"	60"	_	14 lbs.	3500K, 85 CRI	ITEM NO.	BULB	W	Н	MAX. H	EXT.	WEIGHT	ADDITIONAL DETAILS
	(12) 2W-1920 Lumen LED (included)							66460/1	(1) 60W Med.	13"	11"	51"		5 lbs	Bulb #1092 optional
11806/20+6+3	(9) 60W Cand. (20) 2W-3360 Lumen LED (included)	28"	30"	69"		25 lbs.	3500K, 85 CRI		(.)					0 1201	

MANNING

A double ring of crystals are vividly highlighted by integrated LED lights which consistently illuminate the impeccable Polished Chrome metalwork, creating an exhibit of light textures.



ZUELLA

This pendant features a detailed frame in Matte Black that holds unique jewel-enhanced French-cut crystals.





CHANDETTE

These mini chandeliers provide versatility in small settings or grouped together for a dramatic presentation above dining tables, islands and workspaces. Each posses their own charming design pattern formed from curving metalwork. Available in an Aged Silver or Oil Rubbed Bronze finished.

ITEM NO.	BULB	W
31801/3	(3) 60W Cand.	14"
31802/4	(4) 60W Cand.	14"
31803/6	(6) 60W Cand.	12"
31804/5	(5) 60W Cand.	16"
31805/5	(5) 60W Cand.	15"



Н	MAX. H	EXT.	WEIGHT	ADDITIONAL DETAILS
14"	52"	-	5 lbs.	
18"	56"		3 lbs.	
19"	57"		4 lbs.	
24"	62"		5 lbs.	
14"	52"		6 lbs.	







CHANDETTE

IEM NO.	BOLB	VV
31811/3	(3) 60W Cand.	14″
31812/4	(4) 60W Cand.	14″
31813/6	(6) 60W Cand.	12″
31814/5	(5) 60W Cand.	16"
31815/5	(5) 60W Cand.	15"

Н	MAX. H	EXT.	WEIGHT	ADDITIONAL DETAILS
14"	52"	- 1	5 lbs.	
18"	56"	-	3 lbs.	
19"	57"		4 lbs.	
24"	62"		5 lbs.	
14"	52"		6 lbs.	







ITEM NO.	BULB	W	Н	EXT.	WEIGHT	ADDITIONAL DETAILS
15081/3	(3) 60W Med.	15"	16"	-	7 lbs.	(1) 6", (1) 12" & (1) 18" extension rods w/hang straight included
15083/5	(5) 60W Cand.	23"	23"		9 lbs.	Shade #1093 optional

VERONICA

With a touch of Hollywood glamour, this series blends antique mercury glass with classic design elements for a dramatic display. The contrast of the frame's Vintage Rust finish and the antique mercury glass evokes a sense of romance and charm. Optional tan linen shades add a rustic touch.

BULB

(5) 75W Med.

(3) 75W Med.

245-BK


247-BK

251-BK

W	Н	EXT.	WEIGHT	ADDITIONAL DETAILS
26"	24″	_	23 lbs.	
40"	20″	12″	19 lbs.	
10"	25″		7 lbs.	48″ Chain

BUCKINGHAM

The Buckingham family of transitional fixtures is scaled for impact. The hand-forged iron frames have square cut arms with a Matte Black finish and white-faux marble glass shades.





GLOUCESTER

The Gloucester collection reflects the romance of old world Europe. Finished in Weathered Bronze, this series features graceful wrought iron metalwork, candlestick styled bobeches, and a twisted center column.

ITEM NO.	BULB	
15040/2	(2) 60W Cand.	
15041/3	(3) 60W Cand.	
15042/5	(5) 60W Cand.	
15043/6+3	(9) 60W Cand.	
15044/12+6	(18) 60W Cand.	(





Shown as semi-flush



15041/3

 H
 EXT.
 WEIGHT
 ADDITIONAL DETAILS

 "
 18"
 6"
 2 lbs.

 "
 17"
 3 lbs.

 "
 27"
 7 lbs.

 "
 38"
 11 lbs.

 "
 77"
 46 lbs.







ITEM NO.	BULB	W	Н	EXT.	WEIGHT	ADDITIONAL DETAILS
9319/2	(2) 60W Med.	16″	9″	-	5 lbs.	
9320/1	(1) 75W Med.	6″	13″	7″	1 lb.	
9321/2	(2) 75W Med.	16″	10″	7″	3 lbs.	
9322/3	(3) 75W Med.	24″	10″	7″	6 lbs.	
9325/1	(1) 60W Med.	6″	19″	in - Al	3 lbs.	
9326/3	(3) 60W Med.	17″	17″		7 lbs.	
9327/5	(5) 60W Med.	24″	19″		11 lbs.	
9328/5	(5) 60W Med.	26″	24″		13 lbs.	
9329/6+3	(9) 60W Med.	32″	29″		20 lbs.	
9330/6+6+3	(15) 60W Med.	44″	40″		36 lbs.	

LAWRENCEVILLE

With a casual elegance and a touch of classic styling, the Lawrenceville Collection will enhance and bring warmth to any room setting. Relaxed proportions, antique amber glass, and Mocha finish will make for an attractive, yet understated ambiance.





LED option LED option available. When ordering include -LED after item number.

www.elklighting.com * ELK 277



TIFFANY BUCKINGHAM

The Tiffany Buckingham Collection sports our popular iron hardware and has a new stained glass design for a fashion-forward aesthetic.

ITEM NO. BULB 348-VA (3) 100W Med. 362-VA

363-VA (3) 75W Med. 366-VA (6) 75W Med. 369-VA (1) 75W Med. 70021-1 (1) 75W Med.

Due to its hand-made nature, each piece of tiffany glass will vary slightly in color and pattern.



W	Н	EXT.	WEIGHT	ADDITIONAL DETAILS
54"	24"	16"	31 lbs.	
16"	21"		12 lbs.	
21"	20"		14 lbs.	
28"	26"		29 lbs.	
10"	25"		10 lbs.	48″ Chain
8″	11"		2 lbs.	



078-TB-07 079-TB-07 080-TB-07

081-TB-07

997-AW-07

931-VA

999-7

(1) 60W Cand.

(1) 60W Med.

(3) 75W Med.

(3) 75W Med.

(1) 75W Med.

ITEM NO.	BULB	W	Н	EXT.	WEIGHT	ADDITIONAL DETAILS
361-VA	(1) 75W Med.	8"	9"	9"	4 lbs.	Can be mounted up or down
70023-4	(4) 100W Med.	44"	18"	14"	28 lbs.	Tiffany Bronze
941-TB	(3) 75W Med.	16"	8"		10 lbs.	White Tiffany Glass
990-D	(2) 60W Med.	12"	5"	-	7 lbs.	Fan Kit/Ceiling Mount, White Tiffany Glass

TIFFANY BUCKINGHAM

Due to its hand-made nature, each piece of tiffany glass will vary slightly in color and pattern.

Exclusive honey dune Glass is used for these traditional windowpane-style stained glass shades. "Grape" accents add color and dimension. The exclusive Vintage Antique finish has an aged patina look.

Due to its hand-made nature, each piece of tiffany glass will vary slightly in color and pattern.

LED option LED option available. When ordering include -LED after item number.

W	Н	EXT.	WEIGHT	ADDITIONAL DETAILS
6"	10"	7"	5 lbs.	Tiffany Bronze finish
6"	24"		5 lbs.	Tiffany Bronze finish, 18" Stem 36" Chain
7"	12"	24"	5 lbs.	Swingarm Sconce, Tiffany Bronze finish
6"	13"		5 lbs.	Tiffany Bronze finish
8"	40-71"		5 lbs.	Pulldown, Tiffany Bronze finish
16″	8"	-	10 lbs.	Vintage Antique finish
14″	16"		13 lbs.	Aged Walnut finish , 18" of chain per socket included
6"			3 lbs.	Fan Glass with 2 1/4" fitter neck

G R A P E V I N E









ITEM NO.	BULB	W	Н	EXT.	WEIGHT	ADDITIONAL DETAILS
08014-TBH	(1) 75W Med.	7"	11"	9″	4 lbs.	
08015-TBH	(3) 75W Med.	16"	15"		7 lbs.	
08016-TBH	(3) 60W Cand.	21"	19"		11 lbs.	
08018-TBH	(1) 75W Med.	7"	27"		5 lbs.	18" Stem 36" Chain
70098-2	(2) 60W Med.	16"	8"	8"	3 lbs.	
70114-1	(1) 75W Med.	8"	11"		2 lbs.	

Due to its hand-made nature, each piece of tiffany glass will vary slightly in color and pattern.

LATHAM

Inspired by an unconventional approach, this collection is noted for its high level of acceptance. Neutral colors accented by the clear water glass add to the contrast of light. Each shade is trimmed with solid brass beading and finished with Tiffany Bronze hardware with highlights.









ITEM NO.	BULB	W	Н	EXT.	WEIGHT	ADDITIONAL DETAILS
035-IA	(5) 75W Med.	28"	18″		23 lbs.	Iron Antique finish
071-TB-03	(1) 75W Med.	6"	10"	7"	5 lbs.	Tiffany Bronze finish
078-TB-03	(1) 75W Med.	6"	24"	-	5 lbs.	Tiffany Bronze finish, 18" Stem 36" Chain
079-TB-03	(1) 75W Med.	7"	12"	24"	5 lbs.	Swingarm Sconce, Tiffany Bronze finish
080-TB-03	(1) 60W Cand.	6"	13"		5 lbs.	Tiffany Bronze finish
081-TB-03	(1) 60W Med.	8"	40-71"		5 lbs.	Pulldown, Tiffany Bronze finish
997-AW-03	(3) 75W Med.	14"	16"		13 lbs.	Aged Walnut finish , 18" of chain per socket included
999-3	(1) 75W Med.	8"			3 lbs.	Fan Glass with 2 1/4" fitter neck

Due to its hand-made nature, each piece of tiffany glass will vary slightly in color and pattern.

G R A P E T R E L L I S

Paneled honey-dune colored Tiffany shades are edged with a border of plump "grape" jewels. The handcrafted wrought iron frames have delicate scrolls and gilded leaves. An Iron Antique finish completes the look.

LED option LED option available. When ordering include -LED after item number.



FΙ	L	I G	R	E	Ε

Making a grand statement the Filigree series offers lacey ornamental openwork composed of intertwined wire threads of brass. Each panel is hand-soldered over the glass panel to add dimensional beauty to each shade. The hardware is finished in a classic Aged Bronze to complete the majestic presentation.

ITEM NO.	BULB	W	Н	EXT.	WEIGHT	ADDITIONAL DETAILS
08030-AB	(2) 60W Med.	14"	8″	4″	2 lbs.	Pocket Sconce ADA Compliant
621-AB	(3) 75W Med.	14"	13″		12 lbs.	
622-AB	(3) 100W Med.	22"	35″		20 lbs.	
629-AB	(1) 75W Med.	7"	39″		6 lbs.	18" Stem 36" Chain
70113-4	(4) 100W Med.	44"	18″	14″	28 lbs.	Tiffany Bronze
D1852	(2) 60W Med.	16"	22″		8 lbs.	

Due to its hand-made nature, each piece of tiffany glass will vary slightly in color and pattern.







DIAMOND RING

This forever lasting collection fits perfectly in just about every décor. The diamond ring pattern features oven-bent panels in hues of honey and amber which are enhanced by an exquisite blend of neutral toned stones and finished in a stately Burnished Copper.

ITEM NO.	BULB	W	Н	EXT.	WEIGHT	ADDITIONAL DETAILS
08032-BC	(2) 60W Med.	14"	7"	4"	2 lbs.	Pocket Sconce ADA Complaint
640-BC	(3) 75W Med.	20"	15"		15 lbs.	
641-BC	(3) 75W Med.	16"	11"		10 lbs.	
648-BC	(1) 75W Med.	8"	30"		6 lbs.	18" Stem 36" Chain
70089-1	(1) 75W Med.	8"	11"		2 lbs.	
70165-2	(2) 60W Med.	16"	23"		9 lbs.	
990-J	(2) 60W Med.	14"	5"		8 lbs.	Fan Kit/Ceiling Mount

Due to its hand-made nature, each piece of tiffany glass will vary slightly in color and pattern.







ENGLISH IVY

Nothing conjures an Old World feel more than English Ivy. The muted color palette of this Tiffany collection showcases an understated charm. The hardware has a Tiffany Bronze finish.

ITEM NO.	BULB	W	н	EXT.	WEIGHT	ADDITIONAL DETAILS
071-TB-13	(1) 75W Med.	6"	10"	7"	5 lbs.	Tiffany Bronze finish
078-TB-13	(1) 75W Med.	6"	24"		5 lbs.	Tiffany Bronze finish, 18" Stem 36" Chain
079-TB-13	(1) 75W Med.	7"	12"	24"	5 lbs.	Swingarm Sconce, Tiffany Bronze finish
080-TB-13	(1) 60W Cand.	6"	13"		5 lbs.	Tiffany Bronze finish
081-TB-13	(1) 60W Med.	8"	40-71"		5 lbs.	Pulldown, Tiffany Bronze finish
715-TB	(6) 60W Cand.	20"	18"		21 lbs.	(1) R20 Downlight, Tiffany Bronze finish
933-TB	(3) 75W Med.	16"	8"		10 lbs.	Tiffany Bronze finish
997-AW-13	(3) 75W Med.	14"	16"		13 lbs.	Aged Walnut finish , 18" of chain per socket included
999-13	(1) 75W Med.	6"			3 lbs.	Fan Glass with 2 1/4" fitter neck

Due to its hand-made nature, each piece of tiffany glass will vary slightly in color and pattern.



LED option LED option available. When ordering include -LED after item number.



JEWELSTONE

The Tiffany shades of the Jewelstone Collection display attractively arrayed glass in a rainbow of colors. Assembled using hundreds of vibrantly hued half-circle, square, and rectangular stained glass pieces, these portables and fixtures are true eye-catchers. Čomplemented in our Classic Bronze finish.

071-TB-10 (1) 75W Med. 078-TB-10 079-TB-10 (1) 75W Med. 080-TB-10 (1) 60W Cand. 081-TB-10 (1) 60W Med. 611-CB (3) 75W Med. 614-CB (3) 75W Med. 934-CB (3) 75W Med. 997-AW-10 (3) 75W Med. 999-10 (1) 75W Med.

Due to its hand-made nature, each piece of tiffany glass will vary slightly in color and pattern.

W	Н	EXT.	WEIGHT	ADDITIONAL DETAILS
6"	10"	7"	5 lbs.	Tiffany Bronze finish
6"	24"		5 lbs.	Tiffany Bronze finish, 18" Stem 36" Chain
7"	12"	24"	5 lbs.	Swingarm Sconce, Tiffany Bronze finish
6"	13"		5 lbs.	Tiffany Bronze finish
8"	40-71"	- 1	5 lbs.	Pulldown, Tiffany Bronze finish
20"	16"		18 lbs.	Classic Bronze finish
16"	14"	- 7	11 lbs.	Classic Bronze finish
16"	8"		10 lbs.	Classic Bronze finish
14"	16"		13 lbs.	Aged Walnut finish , 18" of chain per socket included
6"			3 lbs.	Fan Glass with 2 1/4" fitter neck

LED option LED option available. When ordering include -LED after item number.

 \cap



Size: W: 5 1/2" Lamp: (1) 75W Med. Weight: 3 lbs.



Size: W: 6" Lamp: (1) 75W Med. Weight: 3 lbs.



Size: W: 5 1/2″ Lamp: (1) 75W Med. Weight: 3 lbs.



Size: W: 5 1/4" Lamp: (1) 75W Med. Weight: 3 lbs.

294 ♦ ELK www.elklighting.com



Size: W: 7 1/2" Lamp: (1) 75W Med. Weight: 3 lbs.



Size: W: 5 1/2" Lamp: (1) 75W Med. Weight: 3 lbs.



Size: W: 6″ Lamp: (1) 75W Med. Weight: 3 lbs.



Size: W: 5 1/4″ Lamp: (1) 75W Med. Weight: 3 lbs.

999-28

> Size: W: 6″ Lamp: (1) 75W Med. Weight: 3 lbs.

All shades have a 2 1/4" fitter neck and fit most common ceiling fans

X - N - M A T C Μ Η S S

Due to its hand-made nature, each piece of tiffany glass will vary slightly in color and pattern

LED option LED option available. When ordering include -LED after item number.







Lamp: (1) 75W Med. Weight: 3 lbs.



Size: W: 5 1/4' Lamp: (1) 75W Med. Weight: 3 lbs.







071-TB-07



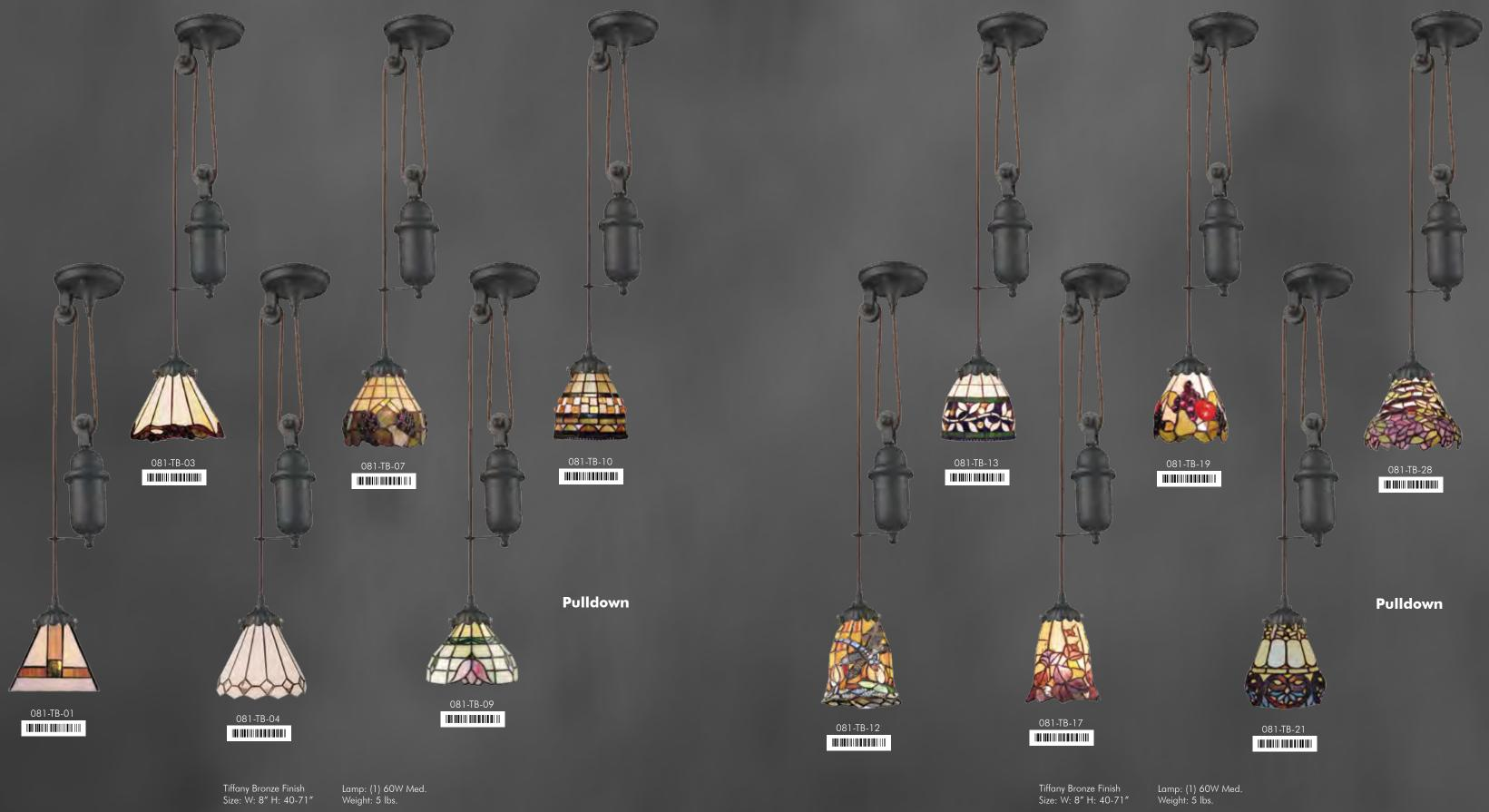






LED option LED option available. When ordering include -LED after item number.

www.elklighting.com * ELK 295



MIX-N-MATCH S H А ΕS D Due to its hand-made nature, each piece of tiffany glass will vary slightly in color and pattern.

LED option LED option available. When ordering include -LED after item number.

MIX-N-MATCH

Due to its hand-made nature, each piece of tiffany glass will vary slightly in color and pattern. LED option LED option available. When ordering include -LED after item number.

www.elklighting.com * ELK 297

SHADES

 \cap



ITEM NO.	BULB	W	Н	MAX. H	EXT.	WEIGHT	ADDITIONAL DETAILS	72077-1
72080-1	(1) 60W Med.	16"	22"			8 lbs.	Zinc cast base, tiffany shade	72078-1
72081-1	(1) 60W Med.	16"	22"		_	7 lbs.	Zinc cast base, tiffany shade	72079-3

(2) 60W Med. (1) 60 Cand.

(1) 60W Med.

(1) 60W Med.

This classic tiffany series uses a dragonfly pattern as its motif. There are multi-hued beads interlaced within the tiffany glass shade. Each lamp has a cast zinc base.



Н	MAX. H	EXT.	WEIGHT		ADDITIONAL DETAILS
6"		7"	3 lbs.	Pocket Sconce	
19"			6 lbs.		
26"			14 lbs.		

D R A G O N F L Y



The Barringer collection emulates simplicity of form and clean lines inspired by the Mission period. This was a time for craftsmen to purify over-excessive ornamentation revealing the forms that lie beneath. The warmth of tan mica shades and an Aged Bronze finish adds to its character.

15030/2 (2) 60W Med. (3) 60W Med. 15032/4 (4) 60W Med. 15033/1 (1) 60W Med. 15034/6 (6) 60W Med. (5) 60W Med. 15036/8+4 (12) 60W Med. 15037/8+8+4 (20) 60W Med.

15034/6

BARRINGER



W	Н	EXT.	WEIGHT	ADDITIONAL DETAILS
14″	22″	8″	4 lbs.	
13″	7″		4 lbs.	
19″	11″		6 lbs.	(1) 6" and (2) 12" extension rods with hang straight included
6″	19″		3 lbs.	(1) 6" and (2) 12" extension rods with hang straight included
24″	31″	_	8 lbs.	
29″	31″		11 lbs.	
36″	40″		24 lbs.	
50″	59″		50 lbs.	









MICA FILIGREE

The natural beauty of genuine mica enhances decors with a rich, warm light. The Mica Filigree collection has a tan mica drum highlighted with filigree rings backed by cream tiffany glass. Finished in Tiffany Bronze, this series can coordinate nicely with classic or modern décor.

70061-3 (3) 100W Med. 70064-2 (2) 60W Med. 70065-2 (2) 60W Med. (1) 60W Med. 70066-1 70067-3 (3) 60W Med. D1849 (1) 60W Med.

Due to its hand-made nature, each piece of tiffany glass will vary slightly in color and pattern.

W	Н	EXT.	WEIGHT	ADDITIONAL DETAILS
60"	14"	14"	19 lbs.	
10"	6"	5"	2 lbs.	Pocket Sconce
14"	9"		5 lbs.	
6"	9"		2 lbs.	Includes 6 feet of cord
18″	31"		9 lbs.	
14″	23"		8 lbs.	





							ITEM NO.	BULB	W	Н	EXT.	WEIGHT	ADDITIONAL DETAILS
ITEM NO.	BULB				WEIGHT	ADDITIONAL DETAILS	11218/3	(3) 60W Med.	24″	40"	_	12 lbs.	Antique Brass finish
66920/2	(2) 60W Cand.						11237/1	(1) 60W Cand.	10"	10"	5"	2 lbs.	Pocket Sconce, Antique Brass finish
66921/8	(8) 60W Cand.	26"	33"	74"	10 lbs.								

MICA

Floral print Mica panels are set within complimenting frame designs that enhance their beauty. Finished in Weathered Bronze.

The "pendelier" combines the attributes of a drum pendant and a chandelier. Abington was designed with classic details integrated into a transitional drum form, making it suitable for either décor.

A B I N G T O N








Shown as semi-flush

C R Y S T A L S P R I N G

The Crystal Spring collection is graced by a fountain-like arrangement of crystals spouting from the bottom of each fixture. A cream fabric shade inside a beige organza shade diffuses a soft light, while the bottom crystal diffuser emits light that dances among the crystal. A Spanish Bronze finish on the metalwork is a luxurious compliment yet unlocks unforeseen versatility.

ITEM NO.	BULB	W
11700/3	(3) 60W Med.	13"
11701/4	(4) 60W Med.	23"
11702/4	(4) 60W Med.	24"





Н	MAX. H	EXT.	WEIGHT	ADDITIONAL DETAILS
12"	47"		7 lbs.	(1) 2.5", (1) 6" & (2) 12" extension rods w/hang straight included
19"	49"		13 lbs.	(1) 2.5", (1) 6" & (2) 12" extension rods w/hang straight included
31"	70"		15 lbs.	



ITEM NO.	BULB	W	Н	EXT.	WEIGHT	ADDITIONAL DETAILS
31030/1	(1) 60W Cand.	10″	10″	4″	3 lbs.	Pocket Sconce, ADA Compliant
31031/3	(3) 60W Med.	16″	13″		8 lbs.	
31032/1	(1) 60W Med.	7″	8″		3 lbs.	(1) 6" & (2) 12" extension rods w/ hang straight included
31033/4	(4) 60W Med.	21″	19″	-	12 lbs.	(1) 6" & (2) 12" extension rods w/ hang straight included

CHESTER

The distinguished metal lace pattern, finished in brushed Antique Brass, is the principle design feature which envelopes a rich cream fabric shade. A frosted amber glass diffuser completes the design while masking the direct light for a warm, ambient radiance.

ITEM NO.	BULB	W	Н	EXT.	WEIGHT	ADDITIONAL DETAILS
46020/1	(1) 60W Med.	6"	10"	- 1	2 lbs.	(1) 6" & (3) 12" extension rods w/hang straight included
46021/3	(3) 60W Cand.	14"	21"		3 lbs.	
46022/4	(4) 60W Cand.	19"	28″		5 lbs.	

The allure of the Cheltham collection is the design of the champagne plated glass which has a symmetrical ripple pattern that exudes a brillant array of light. Further accentuating the appeal is a band of alternating champagne and clear crystals that adom the top of the glass. The metalwork is finished in Mocha which complements the hue of the glass.

CHELTHAM



ITEM NO.	BULB	W	Н	EXT.	WEIGHT	ADDITIONAL DETAILS	ITEM NO.	BULB	W
66310-3	(3) 60W Cand.	9"	23"	-	6 lbs.		31396/3	(3) 60W Cand.	11"
66311-3	(3) 60W Cand.	14"	28"	-	11 lbs.		31398/6	(6) 60W Cand.	16"

YORKVILLE

This charming Colonial style lantern collection features clear water glass with hardware finished in Oiled Bronze.

A classic lantern design is modernized with the use of slender frame rails in Oil Rubbed Bronze combined with a light amber glass.

		398/6		
H19"	MAX. H 57"	EXT.	WEIGHT 7 lbs.	ADDITIONAL DETAILS
23"	61"		13 lbs.	

FENTON





ITEM NO.

(3) 60W Cand.

14"

ITEM NO.	BULB	W	Н	MAX. H	EXT.	WEIGHT	ADDITIONAL DETAILS	ITEM NC
31108/3	(3) 60W Cand.	13"	9"	-	-	5 lbs.		22025/1
31109/3	(3) 60W Cand.	13"	9"			4 lbs.		22026/3

HELENE

The carefully strung beads dress the patterned frames of these designer flush mounts. Available in faux pearls with an Aged Silver finish or natural wood beads with an Oil Rubbed Bronze finish.

The Lavery pendant showcases solid Brushed Brass construction with bound clear glass panels and attractive geometric lines.



н	MAX. H	EXT.	WEIGHT	ADDITIONAL DETAILS
15"	54"	1 -	5 lbs.	
18"	57"		12 lbs.	

LAVERY



ITEM NO.	BULB	W	Н	MAX. H	EXT.	WEIGHT	ADDITIONAL DETAILS
22011/3	(3) 60W Cand.	21"	6"		—	8 lbs.	
22012/4	(4) 60W Med.	25"	22"	61"	_	11 lbs.	
22013/8	(8) 60W Med.	43"	23"	98"		18 lbs.	

DECOSTAR

This series emanates an exciting star-shaped pattern with a timeless art deco flair. The design features sharp, dramatic angles made of frosted glass held by a solid Brushed Brass frame.

ITEM NO.	BULB	W
22005/2	(2) 60W Cand.	14"
22006/3	(3) 60W Med.	16"
22007/4	(4) 60W Med.	24"

Constructed of solid brass channeling and intricate banding in a Brushed Brass frame, this collection reveals curved glass with a beautiful damask pattern etched into each panel. The light emitted through the glass allows the pattern to become softly illuminated while casting a warm glow of light throughout the room.



FRENCH DAMASK







PRESTON

This English inspired design has solid Brushed Brass construction with curved frosted glass panels elegantly arranged around the perimeter. Each panel has a cast brass medallion at the center of each curved glass for a regal enhancement.

ITEM NO.	BULB	W
22000/2	(2) 60W Cand.	12″
22001/6	(6) 60W Med.	23″
22002/2	(2) 60W Med.	14"
22003/2	(2) 60W Med.	14"
22004/4	(4) 60W Med.	18"



Н	MAX. H	EXT.	WEIGHT	ADDITIONAL DETAILS
7″		7″	3 lbs.	Pocket Sconce
26″		_	15 lbs.	
6"			5 lbs.	
10"	49"	1	7 lbs.	
17"	55"		9 lbs.	





		100
- 392	2-00	- BU
		NV.

ITEM NO.	BULB	W	Н	MAX. H	EXT.	WEIGHT	ADDITIONAL DETAILS	ITEM NO.	BULB	W	Н	MAX. H	EXT.	WEIGHT	ADDITIONAL DETAILS
22016/2	(2) 60W Med.	17"	7"	-	-	6 lbs.	Brushed Brass finish	22040/2	(2) 60W Med.	12"	5"	- 1- 1- 1- 1- 1- 1- 1- 1- 1- 1- 1- 1- 1-	-	6 lbs.	
								22041/8	(8) 60W Cand.	32"	17"	54"	16"	17 lbs.	

LINOKA

This elegant flush mount is made from solid Brushed Brass with frosted glass.

22041/8

C O N L E Y

The Conley collection is made of beautifully detailed solid Brushed Brass with satin etched glass panels.



TRANSITIONAL Understated Sophistication







MORRISON

The Morrison collection features a warm, transitional style with an Oil Rubbed Bronze finish and wheat linen shades. The matching semi-flush offers opal white glass for ample light while highlighting the striking architectural character of the framework.

ITEM NO.	BULB	W
63070/1	(1) 60W Cand.	6"
63071/2	(2) 60W Med.	20"
63073/3	(3) 60W Cand.	18"
63074/5	(5) 60W Cand.	26"
63075/12	(12) 60W Cand.	50"

Н	MAX. H	EXT.	WEIGHT	ADDITIONAL DETAILS
14"		7"	1 lb.	Shade included
13"			6 lbs.	
20"	58"		4 lbs.	Shades included
26"	64"		9 lbs.	Shades included
38"	112"		27 lbs.	Shades included





31	186/	3

DELANEY

The Delaney collection displays a geometric frame surrounding a single decorative bulb (sold separately) or a combination of amber glass shades. Finished in Oil Rubbed Bronze.

ITEM NO.	BULB	W
31185/1	(1) 60W Med.	8"
31186/3	(3) 60W Cand.	17"
31187/4	(4) 60W Cand.	22"
31188/5	(5) 60W Cand.	23"

Н	MAX. H	EXT.	WEIGHT	ADDITIONAL DETAILS
9"	83"	_	2 lbs.	Bulb #1092 optional
18"	56"	_	7 lbs.	
22"	60"		10 lbs.	
26"	64"		11 lbs.	







(1) 60W Cand.

(3) 60W Cand.

(6) 60W Cand.

(8) 60W Cand.

46061/3

46062/6

46063/8

15"

V E N T O U X

The Ventoux collection defines modern elegance by combining the charming characteristics of a lantern with the smooth curves of fashion forward design. Accented with crystal beads and glass candle covers, the central light cluster becomes the focal point from which crystal-lined arms are elegantly draped around. A Satin Silver finish softens the crystal for just the right balance of warmth and cutting edge style.



Н	MAX. H	EXT.	WEIGHT	ADDITIONAL DETAILS
20"		5"	2 lbs.	
22"	60"	-	6 lbs.	
40"	80"		13 lbs.	
61"	136"		39 lbs.	



M A D E R A

This series was designed to showcase its dramatic angles, unencumbered lines and a rich combination of a Polished Nickel frame softened with taupe finished tapered wood slats. Hanging options include all chain, or a combination of chain and rods for added sophistication.



* Includes extension rods and chain





Н	MAX. H	EXT.	WEIGHT	ADDITIONAL DETAILS
16"	-	4"	3 lbs.	ADA Compliant
18"	89"		4 lbs.	(1) 6" & (2) 12" extension rods w/hang straight included
18"	89"		4 lbs.	(1) 6" & (2) 12" extension rods w/hang straight included
27"	98"		6 lbs.	(1) 6" & (2) 12" extension rods w/hang straight included
28"	100"		7 lbs.	(1) 6" & (2) 12" extension rods w/hang straight included
50"	98"		27 lbs.	(1) 6", (1) 12" & (1) 24" extension rods w/hang straight included
20"		12-25"	3 lbs.	Comes w/cord cover and plug that can be removed for direct wiring into junction box.







JORGENSON

The Jorgenson collection stylishly bridges the gap between mid-century modern furniture design and lighting. This collection was designed using solid wood that emulates the tapered angle of fine furniture legs and angular metalwork that compliments its sleek style. Finished in taupe wood with Polished Nickel metalwork and champagne fabric shades.

ITEM NO.	BULB	W	Н	EXT.	WEIGHT	ADDITIONAL DETAILS
31330/1	(1) 60W Cand.	6"	11"	8"	2 lbs.	
31331/1	(1) 60W Cand.	7"	24"	4"	2 lbs.	ADA Compliant
31332/1	(1) 100W Med.	10"	16"	27"	4 lbs.	Swingarm, Comes w/cord cover and plug that can be removed for direct wiring into junction box.
31333/1	(1) 75W Med.	7"	23"		3 lbs.	(1) 6", (1) 12" & (1) 18" extension rods w/hang straight included
31334/3	(3) 60W Med.	14"	7"		7 lbs.	(1) 6", (1) 12" & (1) 18" extension rods w/hang straight included
31335/4	(4) 60W Cand.	22"	11"		8 lbs.	(1) 6", (1) 12" & (1) 24" extension rods w/hang straight included
31336/4	(4) 75W Med.	40"	11"	24"	11 lbs.	(1) 6", (1) 12" & (1) 24" extension rods w/hang straight included
31337/5	(5) 60W Cand.	28"	11"		10 lbs.	(1) 6", (1) 12" & (1) 24" extension rods w/hang straight included





Shown as semi-flush









BENICIA

This collection showcases sleek laser cut panels formed into a hexagon shape. Each panel was designed to form openings at each corner to reveal the inner hardware as well as create an interplay of outer and inner surfaces. Designer finishes include Polished Nickel and Antique Gold Leaf, both with lined glass that exude a translucent satin appearance.

ITEM NO.	BULB	W
31455/1	(1) 60W Cand.	7"
31456/3	(3) 60W Cand.	12"
31457/3+3	(6) 60W Cand.	16"
31465/1	(1) 60W Cand.	7"
31466/3	(3) 60W Cand.	12"
31467/3+3	(6) 60W Cand.	16"



Shown as semi-flush



31456/3



Н	MAX. H	EXT.	WEIGHT	ADDITIONAL DETAILS			
18"		4"	2 lbs.	Polished Nickel finish, ADA compliant			
12"	50"		6 lbs.	Polished Nickel finish			
24"	63"		14 lbs.	Polished Nickel finish			
18"		4"	2 lbs.	Antique Gold Leaf finish, ADA compliant			
12"	50"		6 lbs.	Antique Gold Leaf finish			
24"	63"		14 lbs.	Antique Gold Leaf finish			





NEW YORK

Taking styling cues from the Art Deco period, the Trump Home® New York collection features clean lines and unique design elements. The lights are supported by rings that gracefully "float" around a larger double ring. Finished in Renaissance Silver Leaf with cream fabric shades, this series is versatile and contemporary. Shades are optional on items with crystal.

ITEM NO.	BULB	W	Н	EXT.	WEIGHT	ADDITIONAL DETAILS
31006/5	(5) 60W Cand.	24″	24″		10 lbs.	Shades included
31007/3	(3) 60W Med.	16″	7″		10 lbs.	
31010/1	(1) 60W Cand.	6″	13″	6″	2 lbs.	Shades included
31013/3	(3) 60W Cand.	18″	20″	- 1	8 lbs.	Shade #1087 optional
31014/6	(6) 60W Cand.	27″	27″		14 lbs.	Shade #1087 optional





INTERSECTIO<u>NS</u>

The Intersections collection is constructed of overlapping pieces of iron finished in Oil Rubbed Bronze. Seedy glass panels are clasped and offset, allowing reveals at the edges and enhancing its geometric style.

ITEM NO.	BULB	W
14200/1	(1) 60W Cand.**	10"
14201/1	(1) 60W Med.*	10"
14202/2	(2) 60W Cand.**	11″
14203/5	(5) 60W Med.*	25"
14204/4+4	(8) 60W Cand.**	17"
14205/4+4	(8) 60W Med.*	22"

* Bulb #1100 optional ** Bulb #1101 optional





14201/1



н	MAX. H	EXI.	WEIGHT	ADDITIONAL DETAILS
16"		6"	7 lbs.	
11"	43"		6 lbs.	(1) 6" & (2) 12" extension rods w/hang straight included
17"	48"		12 lbs.	(1) 6" & (2) 12" extension rods w/hang straight included
16"	49"		25 lbs.	(1) 6" & (2) 12" extension rods w/hang straight included
23"	62"		21 lbs.	(1) 6", (1) 12" & (1) 18" extension rods w/hang straight included
30"	63"		35 lbs.	(1) 6" & (2) 12" extension rods w/hang straight included



	ITEM NO.	BULB	W	н	MAX. H	EXT.	WEIGHT	ADDITIONAL DETAILS
PARALLAX	14250/1	(1) 60W Med.	5"	21"		4"	2 lbs.	Bulb #1102 optional
	14251/3	(3) 60W Med.	8"	21"		4"	2 lbs.	Bulb #1102 optional
Parallel and perpendicular lines intersect to create an architectural form with designer appeal. Finished in Oil Rubbed Bronze with optional filament bulbs.	14252/4+4	(8) 60W Med.	34"	6"	48"	9"	5 lbs.	Bulb #1102 optional, (1) 6", (1) 12" & (1) 24" extension rods w/hang straight included
	14253/6+5	(11) 60W Med.	47"	8"	48"	10"	10 lbs.	Bulb #1102 optional, (2) 6", (2) 12" & (2) 24" extension rods w/hang straight included





SERENITY

Oil Rubbed Bronze finish with tan cubic glass.

Н	MAX. H	EXT.	WEIGHT	ADDITIONAL DETAILS
16"	- 01	-	5 lbs.	
10"	57"		9 lbs.	(1) 6", (1) 12" & (1) 18" extension rods w/hang straight included

SELMA

The Selma drum fixtures have a white fabric drum shade complimented with Polished Nickel hardware and a glass diffuser recessed into the shade.



B A X T E R

This series offers subtle sophistication through its unique frame design and quality details such as turned candle holders and decorative oval shaped links. Beige fabric shades combined with a Brushed Antique Brass finish to acknowledge the collection's historic attributes.

ITEM NO.	BULB	W	Н	EXT.	WEIGHT	ADDITIONAL DETAILS
31260/1	(1) 60W Cand.	5"	11"	7"	2 lbs.	Shade included
31261/2	(2) 60W Cand.	12"	11"	7"	4 lbs.	Shades included
31262/3	(3) 60W Med.	16"	14"		7 lbs.	Shade included
31264/3	(3) 60W Cand.	15"	24"		6 lbs.	Shade included
31265/3	(3) 60W Cand.	15"	20"		5 lbs.	Shades included
31266/6	(6) 60W Cand.	29"	22"		11 lbs.	Shades included











ITEM NO.	BULB	W	Н	MAX. H	EXT.	WEIGHT	ADDITIONAL DETAILS
31519/3	(3) 60W Med.	16"	9"		-	6 lbs.	
31529/3	(3) 60W Med.	16"	9"			6 lbs.	

CLARKTON

These semi flushes offer a clean, refined design in Oil Rubbed Bronze with a beige fabric drum shade or Aged Silver with a white fabric shade.

344 ⊕ ELK www.elklighting.com

W	н	EXT.	WEIGHT	ADDITIONAL DETAILS
8"	18″	-	2 lbs.	Polished Nickel finish
8"	18"		2 lbs.	Mocha finish

DALTON

The Dalton pendant's narrow body allows for ultimate functionality as an island pendant or in any area that can be accentuated by a slim design. The clear glass designer elements, above and below the fabric shade, enhance the fashionability. Choose between a white fabric shade with Polished Nickel hardware or a tan fabric shade with a Mocha finish.



EMBROKE Ρ

Unique in form, the Pembroke collection features a concave arm design for a distinct appearance. Choose from a Polished Nickel finish with light silver drum shades or Brushed Antique Brass with light tan shades.





ITEM NO.	BULB	W	Н	EXT.	WEIGHT	ADDITIONAL DETAILS
10122/2	(2) 60W Cand.	19″	12″	11″	3 lbs.	Shades included, Polished Nickel finish
10123/6	(6) 60W Cand.	31″	31″		11 lbs.	Shades included, Polished Nickel finish
10160/1	(1) 60W Med.	10″	14″	10-26″	4 lbs.	Swingarm, Shade included, Polished Nickel finish
10162/6	(6) 60W Cand.	24″	30″		8 lbs.	Shade included, Polished Nickel finish
10260/1	(1) 60W Med.	10"	14"	10-26"	4 lbs.	Swingarm, Shade included, Brushed Antique Brass finish
10261/2	(2) 60W Cand.	19"	12"	11"	3 lbs.	Shades included, Brushed Antique Brass finish
10263/6	(6) 60W Cand.	31"	31"		11 lbs.	Shades included, Brushed Antique Brass finish




LILLIANA

The Lilliana collection features fluted ceramic with a gently curving silhouette and a refined frame that will add a light and airy feel to any décor. This series is offered in two finishes including Aged Silver, seafoam ceramic and white textured linen shades, or Aged Bronze with cream ceramic and beige textured linen shades.

ITEM NO.	BULB	W	Н	EXT.	WEIGHT	ADDITIONAL DETAILS
31360/1	(1) 60W Cand.	6"	17"	4"	2 lbs.	ADA Compliant, shade included
31361/2	(2) 60W Med.	14"	9"	—	6 lbs.	Shade included
31362/3	(3) 60W Med.	18"	23"		10 lbs.	Shades included
31363/3	(3) 60W Cand.	18"	22"	-	5 lbs.	Shades included
31364/5	(5) 60W Cand.	26"	22"		7 lbs.	Shades included
31370/1	(1) 60W Cand.	6"	17"	4"	2 lbs.	ADA Compliant, shade included
31371/2	(2) 60W Med.	14"	9"	-	6 lbs.	Shade included
31372/3	(3) 60W Med.	18"	23"		10 lbs.	Shades included
31373/3	(3) 60W Cand.	18"	22"		5 lbs.	Shades included
31374/5	(5) 60W Cand.	26"	22"		7 lbs.	Shades included



31374/5



MEDFORD

(5) 60W Cand.

Graceful lines and stylish symmetry are captured by the Medford collection. The character of each piece evolves with distinctively crafted wrought iron in an Oiled Bronze finish.

9 lbs.

26"

The striking characteristic of this chandelier is the seamless ring that is fabricated using separate sheets of stainless steel and polished for a sleek and clean profile. Decorative spun bobeches and a Satin Nickel finish add to the understated attributes of the piece.

61032-5







10121/6

DIONE 10113/2 (2) 60W Cand. 10119/3 (3) 60W Cand. The Dione collection utilizes sleek lines with laser cut oval accents to achieve a perfect balance. Finished in Polished Nickel. 10120/3 (3) 60W Cand (6) 60W Cana 10159/6+3 (9) 60W Cand



	W	н	EXT.	WEIGHT		ADDITIONAL DETAILS
. 200	15″	23″	5″	4 lbs.	Sconce	
	9″	17″	_	3 lbs.		
	12″	26″		5 lbs.		
	25″	31″		9 lbs.		
	32″	40″		14 lbs.		



SCULPTIVE

This series features curvilinear Polished Chrome metal forms that compliment thick frosted textured glass.

ITEM NO.	BULB	W
11595/1	(1) 60W G9 (included)	5″
11596/2	(2) 60W G9 (included)	15″
11597/3	(3) 60W G9 (included)	22″
11598/4	(4) 60W G9 (included)	29″
11760/2	(2) 60W G9 (included)	14"
11761/3	(3) 60W G9 (included)	13"
11762/1	(1) 60W G9 (included)	6"
11763/3	(3) 60W G9 (included)	20"
11764/6+3	(9) 60W G9 (included)	26"

н	MAX. H	EXT.	WEIGHT	ADDITIONAL DETAILS
7″		6″	2 lbs.	
5″		6″	4 lbs.	
5″		6″	6 lbs.	
5″		6″	7 lbs.	
17"		7"	5 lbs.	Sconce
13"	_	J-1 _	7 lbs.	
12"	51"		3 lbs.	(1) 6", (1) 12" & (1) 18" extension rods w/hang straight included
20"	65"		12 lbs.	(1) 6", (1) 12" & (1) 18" extension rods w/hang straight included
21"	67"	-	18 lbs.	(1) 6", (1) 12" & (1) 18" extension rods w/hang straight included





ELYSBURG

The geometric lines of this collection offer harmonious symmetry with a sophisticated contemporary appeal. This series is a perfect complement for kitchens, billiard parlors or any area that requires direct lighting. Featured in Satin Nickel with White Marbelized glass or Aged Bronze finish with Tea Stained Brown Swirl glass or white glass. Vanity also available in Polished Chrome.

ITEM NO.	
7635/3	(3) 6
7636/5	(5) 6
7637/5	(5) 6
7638/6+3	(9) 60

BULB	W	Н	WEIGHT	ADDITIONAL DETAILS
0W Med.	20″	18″	6 lbs.	G16 1/2 bulbs recommended
0W Med.	25″	24″	10 lbs.	G16 1/2 bulbs recommended
0W Med.	28″	23″	9 lbs.	G16 1/2 bulbs recommended
0W Med.	34″	27″	17 lbs.	G16 1/2 bulbs recommended



ITEM NO.	BULB	W	Н	EXT.	WEIGHT	ADDITIONAL DETAILS
6500/1	(1) 75W Med.	16″	34-45″	-	9 lbs.	
6501/2	(2) 75W Med.	31″	26-38″	12″	9 lbs.	
6502/3	(3) 75W Med.	43″	26-38″	12″	11 lbs.	
7634/1	(1) 60W Med.	7″	15″	_	2 lbs.	G16 1/2 bulbs recommended
17016/1	(1) 3 Way 150W Med.	12″	17″	24″	2 lbs.	Comes w/ cord cover that can be removed for direct wiring into junction box, for use with smaller wirebox
17047/1	(1) 3-Way 150W Med.	14″	56″	22″	11 lbs.	





(1) 60W Med. 7631/2 (2) 60W Med. 7632/3 (3) 60W Med. (2) 60W Med. 7645/3 (3) 60W Med. (5) 60W Med. 7646/5 7647/5 (5) 60W Med. 7648/6+3 (9) 60W Med. 17019/4 (4) 60W Med.

	W	Н	EXT.	WEIGHT	ADDITIONAL DETAILS
7	7″	12″	8″	2 lbs.	G16 1/2 bulbs recommended
	18″	8″	9″	4 lbs.	G16 1/2 bulbs recommended
	25″	10″	9″	5 lbs.	G16 1/2 bulbs recommended
	16″	15″	_	6 lbs.	G16 1/2 bulbs recommended
	20″	18″		6 lbs.	G16 1/2 bulbs recommended
	25″	24″	_	10 lbs.	G16 1/2 bulbs recommended
	28″	23″		9 lbs.	G16 1/2 bulbs recommended
	34″	27″	_	17 lbs.	G16 1/2 bulbs recommended
	36″	9″	9″	7 lbs.	G16 1/2 bulbs recommended



ITEM NO.	BULB	W	н	EXT.	WEIGHT	ADDITIONAL DETAILS
6550/1	(1) 75W Med.	16″	34-45″	-	9 lbs.	
6551/2	(2) 75W Med.	31″	26-38″	12″	9 lbs.	
6552/3	(3) 75W Med.	43″	26-38″	12″	11 lbs.	
7644/1	(1) 60W Med.	7″	15″	_	2 lbs.	G16 1/2 bulbs recommended
17026/1	(1) 3 Way 150W Med.	12″	17″	24″	2 lbs.	Comes w/ cord cover that can be removed for direct wiring into junction box, for use with smaller wirebox
17027/1	(1) 3-Way 150W Med.	14″	56″	22″	11 lbs.	











17024/4

ITEM NO.	BULB
7640/1	(1) 60W Med.
7641/2	(2) 60W Med.
7642/3	(3) 60W Med.
7643/2	(2) 60W Med.
17020/1	(1) 60W Med.
17021/2	(2) 60W Med.
17023/3	(3) 60W Med.
17024/4	(4) 60W Med.
17029/4	(4) 60W Med.

W	′ Н	EXT.	WEIGHT	ADDITIONAL DETAILS
7′	' 12″	8″	2 lbs.	G16 1/2 bulbs recommended, Dark Rust finish
18	" 8"	9″	4 lbs.	G16 1/2 bulbs recommended, Dark Rust finish
25	″ 10″	9″	5 lbs.	G16 1/2 bulbs recommended, Dark Rust finish
16	″ 15″		6 lbs.	G16 1/2 bulbs recommended, Dark Rust finish
7′	' 12″	8″	2 lbs.	G16 1/2 bulbs recommended, Polished Chrome finish
18	" 8"	9″	3 lbs.	G16 1/2 bulbs recommended, Polished Chrome finish
25	″ 10″	9″	5 lbs.	G16 1/2 bulbs recommended, Polished Chrome finish
36	" 9"	9″	7 lbs.	G16 1/2 bulbs recommended, Polished Chrome finish
36	" 9"	9″	7 lbs.	G16 1/2 bulbs recommended, Dark Rust finish



ITEM NO.	BULB	W
17645/3	(3) 60W Med.	20″
17646/5	(5) 60W Med.	25″
17647/5	(5) 60W Med.	28″
17648/6+3	(9) 60W Med.	34″

Н	MAX. H	EXT.	WEIGHT	ADDITIONAL DETAILS
18″	92″	-	6 lbs.	G16 1/2 bulbs recommended
24″	98″	-	10 lbs.	G16 1/2 bulbs recommended
23″	97″		9 lbs.	G16 1/2 bulbs recommended
27″	101″	-	17 lbs.	G16 1/2 bulbs recommended



Н	MAX. H	EXT.	WEIGHT	ADDITIONAL DETAILS
15″		<u> </u>	6 lbs.	G16 1/2 bulbs recommended
34-45″			9 lbs.	
26-38″		12″	9 lbs.	
26-38″		12″	11 lbs.	
12″		8″	2 lbs.	G16 1/2 bulbs recommended
8″		9″	4 lbs.	G16 1/2 bulbs recommended
10″		9″	5 lbs.	G16 1/2 bulbs recommended
9″		9″	7 lbs.	G16 1/2 bulbs recommended
15″	89″		2 lbs.	G16 1/2 bulbs recommended



S	F	V	F	N	S	Ρ	R	Ν	G	S
0		V		1 1	0				$\mathbf{\bigcirc}$	0

28″

(6) 60W Cand.

(6) 60W Cand.

From the Trump Home® Central Park collection, Seven Springs displays fine workmanship throughout with its seamlessly crafted L-shaped arms, solid metal turnings, and a Satin Nickel finish. Cream fabric drum shades are included.

12 lbs.

10 lbs. Shades included

Tribeca creates a sophisticated, modern appeal with a Polished Nickel finish, cream colored glass and cream hardback fabric shades. Inspired by the Manhattan lifestyle, Tribeca combines downtown chic with timeless elegance.

20154/6

20155/6



TRIBECA



C H A N D L E R

This series features a crosshatch patterned glass that exudes dazzling light textures. The glass is held by a heavy metal frame with stepped rings to further enrich the distinction of the design. Choose between Polished Nickel with clear glass or Oil Rubbed Bronze with champagne glass.

ITEM NO.	BULB	W
31450/1	(1) 60W Cand.	6″
31451/3	(3) 60W Cand.	11"
31452/4	(4) 60W Cand.	18″
31453/8	(8) 60W Cand.	18″
31460/1	(1) 60W Cand.	6″
31461/3	(3) 60W Cand.	11"
31462/4	(4) 60W Cand.	18″
31463/8	(8) 60W Cand.	18"



31461/3

Shown as semi-flush

31460/1



31462/4

Н	MAX. H	EXT.	WEIGHT	ADDITIONAL DETAILS
14"		5"	4 lbs.	Oil Rubbed Bronze finish
8"	51"		8 lbs.	Oil Rubbed Bronze finish
12"	56"		14 lbs.	Oil Rubbed Bronze finish
24"	69"		28 lbs.	Oil Rubbed Bronze finish
14"		5"	4 lbs.	Polished Nickel finish
8"	51"		8 lbs.	Polished Nickel finish
12"	56"		14 lbs.	Polished Nickel finish
24"	69"		28 lbs.	Polished Nickel finish



A L E X I S

With a bold, metropolitan style, the Alexis collection exudes glamour and sophistication. Blown crackled glass spheres are highlighted by a soft light that passes through the translucent silver shades, while an Antique Silver frame enhances its graceful allure.

ITEM NO.	BULB	W	Н	EXT.	WEIGHT	ADDITIONAL DETAILS
20005/1	(1) 60W Cand.	7″	15″	4″	2 lbs.	Sconce ADA Compliant
20006/5	(5) 60W Med.	23″	12″	_	11 lbs.	
20007/3	(3) 60W Med.	18″	28″	-	9 lbs.	
20008/3	(3) 60W Med.	25″	26″		8 lbs.	
20009/5	(5) 60W Med.	32″	27″		17 lbs.	





ITEM NO.	BULB	W	Н	MAX. H	EXT.	WEIGHT	ADDITIONAL DETAILS
57025/2	(2) 60W Med.	13"	6"		_	5 lbs.	
57026/1	(1) 100W Med.	6"	8″	52"	_	3 lbs.	(1) 6" & (2) 12" extension rods w/hang straight included
57027/4	(4) 100W Med.	24"	25"	63"		10 lbs.	

DIFF<u>USION</u>

The centerpiece of this collection is the antique charm of mercury glass that is modernized through a softly diffusing beige organza drum shade. The clean and simplistic Oil Rubbed Bronze finished metalwork supplies a striking contrast to the lighter colored shades.

Inspired from a historic architectural design motif, the overlapping pattern is used in a variety of ways to properly balance each piece in the collection. The series has a rich Aged Silver finish and beige fabric shades for a quintessential modern-traditionalist style.

(2) 60W Cand.

(3) 60W Med. (1) 60W Med.

(5) 60W Med.

31121/2

31127/5







W	Н	EXT.	WEIGHT	ADDITIONAL DETAILS
5"	19"	4"	2 lbs.	ADA Compliant, shade included
20"	18"	4"	3 lbs.	ADA Compliant, shade included
16"	13"		11 lbs.	
6"	11"		4 lbs.	
25"	22"		7 lbs.	Shades included

ESTONIA





SANTA MONICA

The Santa Monica collection features classic design elements demonstrated by the fleur de lis accented chain and laser cut metalwork. Conversely, a champagne fabric shade with a frosted glass diffuser and Aged Silver finish contribute to a more updated sensibility.

ITEM NO.	BULB	W
31426/1	(1) 60W G9 (included)	6″
31427/2	(2) 60W G9 (included)	16″
31428/3	(3) 60W G9 (included)	23″
31429/4	(4) 60W G9 (included)	30″
31523/3	(3) 60W Med.	18"
31524/5	(5) 60W Med.	24"
31525/4	(4) 60W Med.	32"



31429/4

Н	MAX. H	EXT.	WEIGHT	ADDITIONAL DETAILS
9″		4″	2 lbs.	ADA compliant
6″		4″	4 lbs.	
6″		4″	5 lbs.	가지 같아요. 것은 집에서 있는 것이 같아요.
6″		4″	6 lbs.	
6"	50"	66 - 577	10 lbs.	(1) 6", (1) 12" & (1) 24" extension rods w/hang straight included
28"	51"	b11 - 11	15 lbs.	
7"	65"	9″	15 lbs.	



ITEM NO.	BULB	W	Н	EXT.	WEIGHT	ADDITIONAL DETAILS
72000-2	(2) 60W Cand.	10"	6"	5"	3 lbs.	Pocket Sconce
72001-1	(1) 60W Med.	7"	10"		3 lbs.	Includes 6 Feet of Cord
72003-3	(3) 60W Med.	16"	11"		7 lbs.	
		fff 1				

Due to its hand-made nature, each piece of tiffany glass will vary slightly in color and pattern

C I R Q U E

The Cirque collection features an updated style using round tiffany glass pieces arranged into drum shapes. Finished in Matte Black, this series combines modern functionality with the warmth and beauty of tiffany.

Warm yet contemporary, this collection boasts gracefully sculptured metalwork. The Antique Bronze finish is paired with Amber Scavo glass for a soft effect, while the Tarnished Silver finish is complemented by white faux-alabaster glass.

W	н	EXT.	WEIGHT	ADDITIONAL DETAILS
16"	18"	8"	9 lbs.	Antique Bronze finish
16"	18"	8"	9 lbs.	Tarnished Silver finish
16"	38"	8"	12 lbs.	Antique Bronze finish, includes portable plug kit
16"	38"	8"	12 lbs.	Tarnished Silver finish, includes portable plug kit

A U R O R A







10412/1 Multi Shells 10415/1 Multi Bunched Shells



ITEM NO.	BULB	W
10370/1	(1) 60W Med.	12"
10380/1	(1) 60W Med.	12"
10411/3	(3) 60W Med.	16"
10412/1	(1) 60W Med.	5″
10413/4	(4) 60W Med.	20"
10414/1	(1) 60W Med.	6″
10415/1	(1) 60W Med.	6″
10416/1	(1) 60W Med.	6"

* Please see pages 622-627 for pendant hanging options. (Pendants shown here for example only)



SHELLS

This naturally inspired shell collection will bring a sense of tranquility with its naturally toned shells that artfully capture the light. Hardware is finished in Satin Nickel.

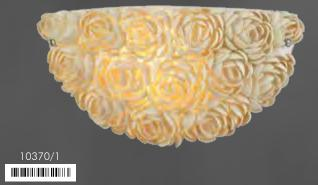




10416/1 Multi Bunched Shells







н	MAX. H	EXT.	WEIGHT	ADDITIONAL DETAILS
6"		3"	3 lbs.	Pocket Sconce, ADA Compliant
6"		3"	2 lbs.	Pocket Sconce, ADA Compliant
8"			6 lbs.	
7″	81″	-	2 lbs.	Includes 6 feet of clear cord, Satin Nickel finish
18"	56"	-	11 lbs.	
8″	82″		3 lbs.	Includes 6 feet of clear cord, Satin Nickel finish
8″	82″		3 lbs.	Includes 6 feet of clear cord, Satin Nickel finish
8"	82"		3 lbs.	Includes 6 feet of white cord, Matte White finish





L U M I N E S E

The sparkling effect of the glass in this series is captivating. The process to achieve this desired result starts with making a clear, hand-formed glass bowl. Then, a coating of either clear or amber mini glass fragments are melted to the inside surface, giving it a crystallized appearance, while the outside surface remains smooth. Choose between a Satin Nickel frame with clear glass or Aged Bronze frame with amber glass.



ITEM NO.	BULB	W	Н	EXT.	WEIGHT	ADDITIONAL DETAILS
10270/2	(2) 40W G9 (included)	7"	14"	3"	4 lbs.	Pocket Sconce, ADA Compliant
10271/3	(3) 60W Med.	16"	8"		9 lbs.	
10272/4	(4) 60W Med.	24"	25"		21 lbs.	
10280/2	(2) 40W G9 (included)	7"	14"	3"	4 lbs.	Pocket Sconce, ADA Compliant
10281/3	(3) 60W Med.	16"	8"		9 lbs.	
10282/4	(4) 60W Med.	24"	25"		21 lbs.	

10282	2/4







GLASS MOSAIC

Pieces of thick glass are assembled into a unique mosaic that exude a soft, rich light. Fuschia or Multi colored glass combines with a Satin Nickel finish for an updated look.

ITEM NO.	BULB	W	н	MAX. H	EXT.	WEIGHT	ADDITIONAL DETAILS
10371/1	(1) 60W Med.	12"	6"		3"	3 lbs.	Pocket Sconce, ADA Compliant
10418/3	(3) 60W Med.	16"	8"			11 lbs.	
10419/1	(1) 60W Med.	5″	7″	81″		3 lbs.	Includes 6 feet of clear cord, Polished Chrome finish
10420/4	(4) 60W Med.	20"	18"	56"	-	17 lbs.	
10429/1	(1) 60W Med.	5″	7″	81″	_	3 lbs.	Includes 6 feet of clear cord, Polished Chrome finish


Please see pages 622-627 for pendant hanging options. (Pendants shown here for example only)







Multi





10429/1 Fuschia



LED option LED option available. When ordering include -LED after item number.



AVALON

This series showcases hand-painted crackled glass with colorful textured patterns and hardware finished in Satin Nickel.

ITEM NO.	BULB	W	Н	EXT.	WEIGHT	ADDITIONAL DETAILS
73011-1	(1) 60W Med.	5"	8"	-	2 lbs.	Includes 6 feet of clear cord
73020-2	(2) 60W Cand.	7″	15"	3"	3 lbs.	Sconce, ADA Compliant
73021-1	(1) 60W Med.	5"	8″		2 lbs.	Includes 6 feet of clear cord
73022-3	(3) 60W Med.	16"	11"	-	6 lbs.	
73023-5	(5) 60W Med.	24"	24"		7 lbs.	
73030-2	(2) 60W Cand.	7"	15"	3"	3 lbs.	Sconce, ADA Compliant
73031-1	(1) 60W Med.	5"	8"		2 lbs.	Includes 6 feet of clear cord
73032-3	(3) 60W Med.	16"	11"	- 11	6 lbs.	
73033-5	(5) 60W Med.	24"	24"		7 lbs.	
73041-1	(1) 60W Med.	5"	8″		2 lbs.	Includes 6 feet of clear cord



LED option LED option available. When ordering include -LED after item number.

www.elklighting.com * ELK 389

R





ITEM NO.	BULB
19000/1	(1) 60W Med.
19003/6	(6) 60W Med.

Old world meets transitional styling in the Spanish Mosaic collection. Genuine alabaster is hand-cut and carefully pieced together. The mosaic pattern created by the intersection of the alabaster pieces contribute to the design and character.

DIMENSIONS

The Dimensions collection incorporates modern lines with bold proportions. Panels of glass are slumped and arranged into a unique three-dimensional geometric pattern. Finished in Burnished Copper, this collection comes with tea stained glass.



W	Н	EXT.	WEIGHT	ADDITIONAL DETAILS
9″	16″		13 lbs.	Aged Bronze finish
26″	25″		28 lbs.	Aged Bronze finish

S P A N I S H M O S A I C



MARBLED STONE

Give your room an upscale look with this genuine stone pendant. This fixture is carved into a solid piece of stone with a beautiful texture and veining that only nature can provide. This pendant features a rose tea leaf hue set on a Matte Nickel frame.

Translucent quartz stone is carved and pieced together to form attractive mosaics. Each stone comes to life when illuminated. Dark Antique Brass suspensions cradle the mosaic bowls for a refined elegance.

W	Н	EXT.	WEIGHT	ADDITIONAL DETAILS
24″	18″	_	15 lbs.	Chain hung or semi-flush mount adaptable

STONE MOSAIC



ITEM NO.	BULB	W	Н	EXT.	WEIGHT	ADDITIONAL DETAILS
8884/2	(2) 60W Cand.	12″	6″	6″	5 lbs.	Pocket sconce
8887/6	(6) 60W Med.	24″	23″		20 lbs.	
8888/8	(8) 60W Med.	32″	27″		34 lbs.	
8889/2	(2) 60W Med.	12″	6″		5 lbs.	Semi flush

STONYBROOK

Weathered by time and the graceful ebb of a tranquil stream, the Stonybrook collection gathers these stones together to form handsome, lens-shaped bowls in pearl-hued stone with a Satin Nickel frame.

BULB (2) 60W Cand. 9003/2 9010/9 (9) 60W Med.

Enhance the beauty of your home with the timeless beauty of genuine stone. These stunningly spectacular fixtures feature stone with signature random veining and casts a warm and natural hue of light. Each fixture is supported by a solid Antique Brass frame that will stand the test of time.

W	Н	EXT.	WEIGHT	ADDITIONAL DETAILS
17″	10″	6″	6 lbs.	Pocket sconce
39″	38″		60 lbs.	(1) $6'' \&$ (2) $12''$ extension rods w/ hang straight included

IMPERIAL GRANITE



MODERN Leading Edge Designs

3				31		<image/> <image/> <text></text>	
ITEM NO.		W	H MAX. H		ADDITIONAL DETAILS	ITEM NO. BULB	
31570/8	(8) 50W GU10	21"	44" 129"	– 25 lbs.		31018/6 (6) 60W Cand.	W 24"

LINKS

This collection uses laser cut Polished Stainless Steel to form spectacular angular links that suspend from an oversized custom chain. This suspended work of art has strategically placed recessed MR16 bulbs that highlight the impeccable surfaces of the sculpture.





C R E S T W O O D

A dynamic combination of solid wood and metal form the unified outer rings of the Crestwood fixture. At its core, a champagne fabric drum shade provides a soft glow against the Polished Nickel finished metalwork and the Chestnut wood finish.



JANETTE

The Janette collection has an updated mid-century style that combines clean lines with warm wood tones. Chestnut finished wood slats add a natural element and soft contrast to the Polished Nickel finished hardware.

ITEM NO.	BULB	W
31550/1	(1) 60W Med.	7"
31551/3	(3) 60W Med.	19"
31554/1	(1) 60W Med.	7"
31555/3	(3) 60W Med.	14"
31556/6	(6) 60W Med.	19"

* Bulb #1092 optional



Н	MAX. H	EXT.	WEIGHT	ADDITIONAL DETAILS
29-53"	-	10"	3 lbs.	(1) 6", (1) 12" & (1) 18" extension rods w/hang straight included
8"	_	_	8 lbs.	
16"	61"	_	3 lbs.	(1) 6", (1) 12" & (1) 24" extension rods w/hang straight included
31"	76"		7 lbs.	(1) 6", (1) 12" & (1) 24" extension rods w/hang straight included
43"	88"		16 lbs.	(1) 6", (1) 12" & (1) 24" extension rods w/hang straight included






(25" Corner to Corne

	ITEM NO.	BULB	W	н	MAX. H	EXT.	WEIGHT	ADDITIONAL DETAILS
MICA	66930/1	(1) 60W Cand.	8"	11"		5"	2 lbs.	
	66931/4	(4) 60W Cand.	18"	25"	64"		9 lbs.	(1) 6", (1) 12" & (1) 18" extension rods w/hang straight included
Mica panels are set within complimenting frame designs that enhance their beauty. Finished in Oil Rubbed Bronze.	66940/1	(1) 60W Cand.	8"	11"		5"	2 lbs.	
beauty. Finishea in Oli Rubbea bronze.	66941/4	(4) 60W Cand.	18"	25"	64"		9 lbs.	(1) 6", (1) 12" & (1) 18" extension rods w/hang straight included



Marble Printed Mica







14050/1

ITEM NO.	BULB	W	Н	EXT.	WEIGHT	ADDITIONAL DETAILS
14050/1	(1) 60W Med.	14″	16″	9″	7 lbs.	Pocket Sconce
14051/3	(3) 60W Med.	19″	17″	_	12 lbs.	
14052/6	(6) 60W Med.	26″	22″		19 lbs.	

An outer drum made of criss-crossing iron finished in Classic Bronze encloses a light amber organza diffuser. An additional layering element is the matching finished mini- chandelier, within the fixture, that is properly accented with frosted blown glass shades.

ITEM NO.	BULB	W	Н	MAX. H	EXT.	WEIGHT	ADDITIONAL DETAILS
66950/1	(1) 60W Cand.	7"	9"		4"	2 lbs.	ADA Compliant
66951/3	(3) 60W Med.	20"	32"	71"		9 lbs.	

M I C A

C U M B E R L A N D









No.





LINDHURST

The Lindhurst collection reveals a light, airy design augmented with mercury glass panels elegantly suspended from custom designed hooks. The slender lines are highlighted by the Oil Rubbed Bronze finish which, with its neutral attributes, can coordinate with a wide range of decors.

ITEM NO.	BULB	W
57090/1	(1) 60W Cand.	4"
57091/4	(4) 60W Cand.	21"
57092/4+4	(8) 60W Cand.	16"
57093/5	(5) 60W Cand.	33"
57094/8	(8) 60W Cand.	22″

* Bulb #1101 optional on all above



Н	MAX. H	EXT.	WEIGHT	ADDITIONAL DETAILS
13"		4"	3 lbs.	ADA Compliant
8"			8 lbs.	
22"	61"		18 lbs.	(1) 6", (1) 12" & (1) 18" extension rods w/hang straight included
11"	56"	8"	15 lbs.	(2) 6", (2) 12" & (2) 24" extension rods w/hang straight included
11"	56"		15 lbs.	(1) 6", (1) 12" & (1) 24" extension rods w/hang straight included



C U B I S T

Cubes of tiffany glass are assembled into a structure of offsetting staggered cubes, creating an innovative textural expression. With hardware finished in Brushed Nickel, this series comes with a choice of white or limited edition dusk sky tiffany glass.

ITEM NO.	BULB	W	Н	MAX. H	EXT.	WEIGHT	ADDITIONAL DETAILS
72060-2	(2) 60W Cand.	7"	10"		5"	3 lbs.	
72061-2	(2) 60W Med.	13"	11"	-	-	7 lbs.	
72062-1	(1) 60W Med.	6"	9"	41"	5"	4 lbs.	(1) 6" & (2) 12" extension rods w/hang straight included
72063-4	(4) 60W Med.	27"	9"	53"	8"	13 lbs.	(1) 6", (1) 12" & (1) 24" extension rods w/hang straight included
72070-2	(2) 60W Cand.	7"	10"	-	5"	3 lbs.	
72071-2	(2) 60W Med.	13"	11"		-	7 lbs.	
72072-1	(1) 60W Med.	6"	9"	41"	5"	4 lbs.	(1) 6" & (2) 12" extension rods w/hang straight included
72073-4	(4) 60W Med.	27"	9"	53"	8"	13 lbs.	(1) 6", (1) 12" & (1) 24" extension rods w/hang straight included

LED option LED option available. When ordering include -LED after item number.

www.elklighting.com * ELK 409









CUBIX

The Cubix collection features an exciting "cube in cube" design, with the outer cube suspending the inner cube of clear water glass panels that are the centerpiece of the design. The complimenting, Oiled Bronze finish is adaptable to a variety of style settings.





ITEM NO.	BULB	W	Н	EXT.	WEIGHT	ADDITIONAL DETAILS
72021-1	(1) 60W Med.	7"	11"	-	4 lbs.	Includes 6 feet of clear cord
72022-3	(3) 60W Med.	16"	10"		8 lbs.	1-6" and 2-12" extension rods with hang straight included
Due to its hand-made nature, each piece of tiffany glass will vary slightly in color and pattern.						


The Tetra collection represents a modern approach to tiffany. Using triangular cut pieces of white tiffany glass, each fixture is assembled using triangles, to create visually pleasing geometric shapes. Polished Chrome hardware enhances its updated appeal.



/2022-3	







ITEM NO. 17190/1	BULB (1) 100W Med.	W 12"	H MA	<u>к.н ехт.</u> 7" –	WEIGHT 2 Ibs.	ADDITIONAL DETAILS

GEOWEB

This series features layered geometric shapes to form an intricate webbed design. Finished in Urban Concrete and shown with an optional filament bulb.


Etched stainless steel mini pendant with Polished Chrome hardware.

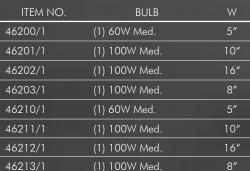




HAMMERSMITH

A free-form hammered surface gives the Polished Chrome or Copper finishes a textural metallic shimmer. This collection of pendants offers unique shapes for use within a wide range of decors.





Н	MAX. H	EXT.	WEIGHT	ADDITIONAL DETAILS
9″	82″	-	2 lbs.	Includes 6 feet of clear cord
10"	84"		2 lbs.	Includes 6 feet of clear cord
9"	83"		4 lbs.	Includes 6 feet of clear cord
18″	92″		3 lbs.	Includes 6 feet of clear cord
9″	82″		2 lbs.	Includes 6 feet of clear cord
10"	84") - -	2 lbs.	Includes 6 feet of clear cord
9"	83"	-	4 lbs.	Includes 6 feet of clear cord
18″	92″		3 lbs.	Includes 6 feet of clear cord

LED option LED option available. When ordering include -LED after item number.



The Reilly collection features adjustable LED technology that offers crisp illumination and versatility among sleek modern lines. The light holder is made of solid brushed aluminum while the framework is done in a complimentary Brushed Nickel finish.

416 ↔ ELK www.elklighting.com

54015/3

54014/1

54013/4

54014/1

54015/3

54016/4

54017/6

54018/1

(4) 5W-450 Lumen LED (integrated)

(1) 5W-450 Lumen LED (integrated)

(3) 5W-450 Lumen LED (integrated)

(4) 5W-450 Lumen LED (integrated)

(6) 5W-450 Lumen LED (integrated)

(1) 5W-450 Lumen LED (integrated)

W	Н	MAX. H	EXT.	WEIGHT	ADDITIONAL DETAILS
5"	7"	-	6"	1 lb.	3000K, 80 CRI
14"	5"		8"	1 lb.	3000K, 80 CRI
22"	5"		8"	2 lbs.	3000K, 80 CRI
8"	6"		8"	3 lbs.	3000K, 80 CRI, Dimmable
10"	56"		21"	7 lbs.	3000K, 80 CRI, Switch on tube
9"	63"	65-66		8 lbs.	3000K, 80 CRI
14"	4"	78"	11"	4 lbs.	3000K, 80 CRI, Dimmable
24"	4"	78"	11"	5 lbs.	3000K, 80 CRI, Dimmable
5"	5"		16-28"	3 lbs.	3000K, 80 CRI



LINO

Lino is a linear LED light fixture, finished in Matte Black, that will enhance an island or dining room table with its slim design and crisp, functional light.

W	Н	MAX. H	EXT.	WEIGHT	ADDITIONAL DETAILS
4"	9"	82"	-	1 lb.	3200K, 80 CRI
20"	9"	83"	3"	4 lbs.	3200K, 80 CRI

VASSO CHROMO

This unique wine glass inspired pendant has graceful curves, made of steel, and unencumbered lines which are accentuated with a Polished Chrome finish and integrated LED lighting.



L	N	D	S	Ε	Y

This mini pendant collection features a smooth flowing shape from the canopy to the teardrop body. The Brushed Nickel finish adds beautiful contrast to all of the curvaceous pendant bodies, including stylish wood prints.

ITEM NO.	BULB	W
31341/1BW	(1) 100W Med.	6"
31341/1OB	(1) 100W Med.	6"
31341/1SN	(1) 100W Med.	6"
31442/1BW	(1) 100W Med.	17"
31442/1DW	(1) 100W Med.	17"
31442/1MO	(1) 100W Med.	17"
31442/1SN	(1) 100W Med.	17"



31341/10B Oiled Bronze

Н	MAX. H	EXT.	WEIGHT	ADDITIONAL DETAILS
14"	-	-	2 lbs.	Includes 6 feet of clear cord
14"	_		2 lbs.	Includes 6 feet of clear cord
14"		9/200	2 lbs.	Includes 6 feet of clear cord
16"	95"	-	2 lbs.	Includes 6 feet of clear cord
16"	95"	_	2 lbs.	Includes 6 feet of clear cord
16"	95"	-	2 lbs.	Includes 6 feet of clear cord
16"	95"		2 lbs.	Includes 6 feet of clear cord

LINDSEY

ITEM NO.	BULB	W	н	EXT.	WEIGHT	ADDITIONAL DETAILS
31340/1BW	(1) 50W GU10 (included)	4"	10"	-	1 lb.	Includes 6 feet of clear cord
31340/1DW	(1) 50W GU10 (included)	4"	10"	-	1 lb.	Includes 6 feet of clear cord
31340/1MO	(1) 50W GU10 (included)	4"	10"		1 lb.	Includes 6 feet of clear cord
31340/1OB	(1) 50W GU10 (included)	4"	10"		1 lb.	Includes 6 feet of clear cord
31340/1SN	(1) 50W GU10 (included)	4"	10"		1 lb.	Includes 6 feet of clear cord

						17196/1		
		W			EV.T			
		VV	Н	MAX. H	EXT.	WEIGHT	ADDITIONAL DETAILS	
ITEM NO.	BULB (1) 75W Med.	10"	8"	82"		3 lbs.		

The Chapeau pendants offer a touch of whimsy with a dignified Matte Black finish. This European inspired design unleashes creative potential amid a variety of settings.

A Slaving A Slav	All	All	17195/1

CHAPEAU



S O R E N S O N

These sweeping curved-shaped pendants present a modern elegance with functional downlight. Finishes include Oil Rubbed Bronze, Gloss Black, and Gloss White.

ITEM NO.	BULB	W	Н	MAX. H	EXT.	WEIGHT	ADDITIONAL DETAILS
17200/1	(1) 75W Med.	10"	12"	86"	_	2 lbs.	Oil Rubbed Bronze finish
17201/1	(1) 75W Med.	14"	8"	82"		2 lbs.	Oil Rubbed Bronze finish
17210/1	(1) 75W Med.	10"	12"	86"		2 lbs.	Gloss Black finish
17211/1	(1) 75W Med.	14"	8"	82"	- 1	2 lbs.	Gloss Black finish
17220/1	(1) 75W Med.	10"	12"	86"		2 lbs.	Gloss White finish
17221/1	(1) 75W Med.	14"	8"	82"		2 lbs.	Gloss White finish





LED option LED option available. When ordering include -LED after item number.







C O R I S A N D E

The Corisande collection brings together various designer elements to create a stunning free-flowing presentation. Twisted arms radiate from a solid crystal center column which gracefully support clear crystal balls, frosted glass diffusers and silver organza drum shades. The shades are cleverly held by clear glass discs with no visible connecting hardware, giving the appearance that they are free floating. A Polished Nickel finish completes this bold statement.

ITEM NO.	BULB	W	Н	EXT.	WEIGHT	ADDITIONAL DETAILS
31290/1	(1) 40W G9 (included)	8"	17"	10"	3 lbs.	Shade included
31291/1	(1) 40W G9 (included)	12"	12"	8"	5 lbs.	Shade included (1) 6" & (3) 12" extension rods w/hang straight included
31292/5	(5) 40W G9 (included)	30"	24"		17 lbs.	
31293/5	(5) 40W G9 (included)	30"	24"		17 lbs.	Shades included



REFRACTION

A refraction is defined as a bending of a wave path of light. The Refraction collection captures this fascinating phenomenon with elements that seem to reflect off of a stationary object and bounce into various trajectories. Finished in Polished Chrome.

1470/1 (1) 40W G9 (included) 1471/2 (2) 40W G9 (included) (3) 40W G9 (included) 1472/3 1474/1 (1) 40W G9 (included) 1475/6 (6) 40W G9 (included) 1476/6+3 (9) 40W G9 (included) (1) 40W G9 (included) 1478/2 (2) 40W G9 (included)

W	Н	EXT.	WEIGHT	ADDITIONAL DETAILS
7″	5″	9″	1 lb.	
16″	7″	8″	3 lbs.	
25″	7″	8″	4 lbs.	
7″	9″	<u> </u>	2 lbs.	(1) 6" and (2) 12" extension rods with hang straight included
26″	13″	- 1	7 lbs.	(1) 6" and (2) 12" extension rods with hang straight included
31″	16″	_	10 lbs.	(1) 6" and (2) 12" extension rods with hang straight included
7″	4″		1 lb.	Includes 6 feet of clear cord
15″	18″	9″	4 lbs.	



R E F R A C T I O N








Width: 15″ Height: 18″ Ext.: 9″ Bulb: (2) 40W G9 (included) Weight: 4 lbs.



Height: 7″ Ext.: 8″ Bulb: (2) 40W G9 (included) Weight: 3 lbs.



* When ordering, please include glass color code after item number. On the 3 light Linear bar, please include the "L" as part of the item number. Otherwise, the 3 light Pan will be sent.



Width: 7″ Height: 4″ Bulb: (1) 40W G9 (included) Weight: 1 lb. Includes 6' of clear cord



Width: 7″ Height: 9″ Bulb: (1) 40W G9 (included) Weight: 2 Ibs.

Height: 7" Ext.: 8" Bulb: (3) 40W G9 (included) Weight: 4 lbs.





TWILIGHT

Bursting with energy, this collection features striated glass rods radiating from a central core. Its energy is "contained" inside a Polished Chrome sphere to complete the dazzling display.

ITEM NO.	BULB	W
11560/2	(2) 60W G9 (included)	9"
11561/6	(6) 60W G9 (included)	17"
11562/10	(10) 60W G9 (included)	22"
11563/15	(15) 60W G9 (included)	32"

Н	MAX. H	EXT.	WEIGHT	ADDITIONAL DETAILS
20"		7"	5 lbs.	
9"		_	7 lbs.	
22"	67"		12 lbs.	(1) 6", (1) 12" & (1) 24" extension rods w/hang straight included
32"	77"		21 lbs.	(1) 6", (1) 12" & (1) 24" extension rods w/hang straight included







ITEM NO.	BULB	W
11750/15	(15) 60W Cand.	20"
11751/19	(19) 60W Cand.	26"
11752/24	(24) 60W Cand.	36"
11753/29	(29) 60W Cand.	48"
11754/31	(31) 60W Cand.	72"

S T A R B U R S T

This collection has graced New York's Metropolitan Opera since its opening in 1964. It features miniature groupings of highly polished faceted crystal balls and larger metal offshoots which extend from the center orb emulating an exploding celestial body. An abundance of light "reacts" brilliantly with the Polished Chrome finish, captivating your senses while inspiring your imagination. This series can serve as an accent or a centerpiece in a wide range of decors.

20



ADDITIONAL DETAILS	WEIGHT	EXT.	MAX. H	Н
(1) 6", (1) 12" & (1) 24" extension rods w/hang straight included	13 lbs.	_	64"	18"
(1) 6", (1) 12" & (1) 24" extension rods w/hang straight included	19 lbs.		62"	17"
(1) 6", (1) 12" & (1) 24" extension rods w/hang straight included	22 lbs.		65"	19"
(1) 6", (1) 12" & (1) 24" extension rods w/hang straight included	37 lbs.		66"	20"
(1) 6", (1) 12" & (1) 24" extension rods w/hang straight included	62 lbs.		82"	36"

S T A R B U R S T

Т				

ITEM NO.	BULB	W
11545/9	(9) 40W G9 (included)	18"
11546/16	(16) 40W G9 (included)	27"
11547/19	(19) 40W G9 (included)	36"
11830/6	(6) 40W G9 (included)	19"





Н	MAX. H	EXT.	WEIGHT	ADDITIONAL DETAILS
21"	59"	-	14 lbs.	
30"	68"	-	18 lbs.	
40"	78"		32 lbs.	
10"			6 lbs.	





ZEBULA

A cosmic arrangement of steel wire and crystal form the Zebula collection. Interlaced beads of clear crystal exudes a sparkling radiance throughout the Polished Gold or White finished metalwork.

ITEM NO.	BULB	W
31545/12	(12) 40W G9 (included)	22"
31546/18	(18) 40W G9 (included)	28″
31547/16	(16) 40W G9 (included)	24"

Н	MAX. H	EXT.	WEIGHT	ADDITIONAL DETAILS
15"		-	9 lbs.	
28"	58"	- 1	25 lbs.	
24"	54"		17 lbs.	



ITEM NO.	BULB	W	Н	MAX. H	EXT.	WEIGHT	ADDITIONAL DETAILS
31660/3	(3) 40W G9 (included)	17"	17"	49"	-	8 lbs.	(1) 6" & (2) 12" extension rods w/hang straight included
31661/6	(6) 40W G9 (included)	24"	24"	56"		10 lbs.	(1) 6" & (2) 12" extension rods w/hang straight included

C R Y S T A L O R B S

This series features crystal lined rings that can be rotated to create a series of concentric circles for a myriad of patterns and light contrasts. An Oiled Rubbed Bronze finish defines each ring, distinguishing the metalwork from the clear crystal.



ITEM NO.	BULB	W	Н	MAX. H	EXT.	WEIGHT	ADDITIONAL DETAILS
11725/LED	16W-1458 Lumen LED (integrated)	16"	9"			4 lbs.	3000K, 70 CRI, Dimmable
11727/LED	36W-3402 Lumen LED (integrated)	16"	16"	60"		6 lbs.	3000K, 70 CRI, Dimmable
11728/LED	72W-6912 Lumen LED (integrated)	23"	23"	66"		12 lbs.	3000K, 70 CRI, Dimmable

This collection features Chrome plated glass balls which appear to "float" inside a laser cut stainless steel frame. Hundreds of LED lights mounted to the inside of the frame reflect the inner elements for added illusion and a captivating performance.





LIGHT SPHERES



C R Y S T A L SPHERE

25W-2400 Lumen LED (integrated)

These crystal spheres feature LED lights that emit a brilliant light that dances among the bands of tapered crystals. Available in Polished Chrome or Spanish Bronze finish.

54"

7 lbs.

3000K, 85 CRI

Contemporary design of significant celestial proportions. The Saturn fixture is a modern interpretation of the heavenly body featuring intersecting rings of square crystal and a Polished Chrome finish.

11731/LED

W	Н	EXT.	WEIGHT	ADDITIONAL DETAILS
24"	20"	_	9 lbs.	Polished Chrome finish (1) 6" & (2) 12" extension rods w/ hang straight included

SATURN



OW Cand.

ITEM NO.	BULB	W	Н	EXT.	WEIGHT	ADDITIONAL DETAILS			ITEM NO.	
30006/13	(13) 40W G9 (included)	22″	22″		16 lbs.	요즘 생각하는 아님들이?			11233/3	(3) 60\
30007/42	(42) 40W G9 (included)	36″	36″		62 lbs.					

O D Y S S E Y

Carefully faceted 32% leaded crystals are set within delicately formed chrome plated metal strips in the Odyssey collection. The merging of these two materials provides a mesmerizing experience for the senses. When illuminated, light reflects amongst the crystal and Polished Chrome finish displaying rich color spectrums and visual motion while inert. The Crystoria collection exhibits a new interpretation of the traditional lantern with its geometric crystal beaded motif. Finished in Polished Chrome, this lantern series blends traditional elegance with modern design elements.



W	Н	WEIGHT	ADDITIONAL DETAILS
10″	23″	9 lbs.	Chain hung or semi flush adaptable

CRYSTORIA





	ITEM NO.	BULB	W	Н	MAX. H	EXT.	WEIGHT	ADDITIONAL DETAILS
MARIANA	19100/4	(4) 60W Cand.	25"	25"	68"	- 1	9 lbs.	Speckled Silver finish
This series features fixtures that use mirror as the foremost design	19102/4	(4) 60W Cand.	24"	31"	70"		9 lbs.	Speckled Silver finish

This series features fixtures that use mirror as the foremost design element. Each item has a unique silhouette that blends old world elegance with modern allure.







MARIANA (4) 60W Cand. 19101/4 25" 19103/4 26" (4) 60W Cand.

Н	MAX. H	EXT.	WEIGHT	ADDITIONAL DETAILS
30"	70"		12 lbs.	Weathered Silver finish
32"	72"		8 lbs.	Blackened Silver finish



ALEA

The Polished Chrome plated structure of this mini-pendant presents a generous, precisely cut crystal which crisply diffuses an integrated LED light.

W	Н	EXT.	WEIGHT	ADDITIONAL DETAILS
16"	23"		18 lbs.	Clear Crystal, Polished Nickel finish
25"	29"		27 lbs.	Clear Crystal, Polished Nickel finish

LINDISFARNE

The Lindisfarne pendant fixture will add dramatic flair to your living space. A Polished Nickel finished sphere encircles ribbed crystal diffusers that refract a crisp, distinctive light.



ITEM NO.	BULB	W	Н	EXT.	WEIGHT	ADDITIONAL DETAILS
31240/2	(2) 60W Cand.	12"	7"		6 lbs.	Polished Chrome finish, clear crystal
31241/2	(2) 60W Cand.	12"	6"	_	6 lbs.	Polished Chrome finish, clear crystal
31242/3	(3) 60W Cand.	16"	7"	-	10 lbs.	Polished Chrome finish, clear crystal
31244/4	(4) 60W Cand.	12"	11"	-	16 lbs.	(1) 6" & (3) 12" extension rods w/hang straight included

ITEM NO.	BULB	W	Н	MAX. H	EXT.	WEIGHT		ADDITIC	NAL DE	TAILS		
46185/3	(3) 40W G9 (included)	13"	11"	-	-	8 lbs.						
						CL	EA	R	V	1	E	W

CRYSTAL FLUSHMOUNTS

These attractive designs are made of high quality crystal in a variety of patterns, shapes, and sizes. Finished in Polished Chrome with clear crystal.



This semi flush is fully dressed in cut crystal that refracts light against an elegant Polished Chrome finish.



R A D O S

(5) 20W G4 (included)

The Rados flush mount goes beyond functional with solid rings of high quality Polished Chrome. Clustered in the center, an abundance of faceted crystal balls hang from slender chrome rods. An additional ring of crystal balls encircle the inside of the frame.

The Cortina chandelier creates an architectural crosshatch pattern utilizing horizontal Polished Chrome framework with slender chrome rods arranged vertically for perfect symmetry. Its rectangular shape is especially suitable for kitchens and dining rooms or modern linear spaces.

30023/5

	W	Н	EXT.	WEIGHT	ADDITIONAL DETAILS
cluded)	30″	10″	11″	31 lbs.	

CORTINA



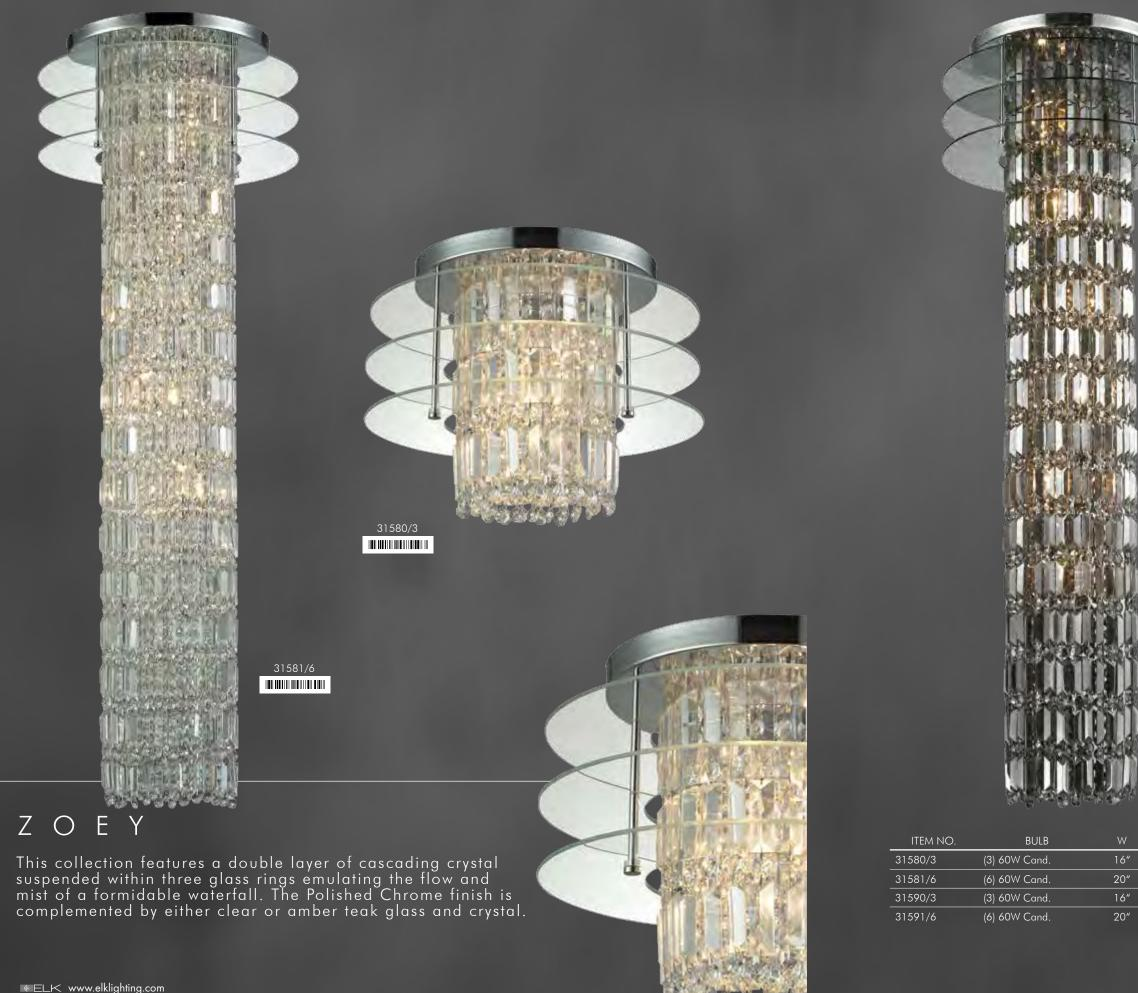


O P T I X

Vibrant and unique crystal collection with stunning 32% leaded crystal and a Polished Chrome finish.

ITEM NO.	BULB
1990/3	(3) 60W Cand.
1991/1	(1) 100W Med.
2595/1	(1) 60W Cand.
2993/3	(3) 60W Cand.
2997/1A	(1) 60W Cand.
11228/1	(1) 60W Cand.
11229/2	(2) 60W Cand.
11230/3	(3) 60W Cand.


W	Н	EXT.	WEIGHT	ADDITIONAL DETAILS
12″	7″	—	4 lbs.	
10″	13″	-	5 lbs.	
5″	11″	6″	2 lbs.	
23″	12″	13″	5 lbs.	
4″	6″		2 lbs.	Includes 6 feet of clear cord
5″	7″	4″	2 lbs.	ADA Compliant
14″	7″	4″	4 lbs.	
21″	7″	4″	6 lbs.	





31591/6

Н	MAX. H	EXT.	WEIGHT	ADDITIONAL DETAILS
12"	-	-	13 lbs.	
44-58"	58"		44 lbs.	Crystal rows can be removed from bottom for desired height
12"	-	b/ - 1 /	13 lbs.	
44-58"	58"		44 lbs.	Crystal rows can be removed from bottom for desired height







PARISIENNE

This high fashion collection features Silver Leaf finished metal ovals that surround crystal elements. This metal and crystal assembly cascades harmoniously from the top of the fixture through a translucent chrome shade that reflects light downward for added drama.

ITEM NO.	BULB
14060/1	(1) 60W Cand.
14061/2	(2) 60W Med.
14062/3	(3) 60W Med.
14063/6	(6) 60W Med.

W	Н	EXT.	WEIGHT	ADDITIONAL DETAILS
11″	18″	6″	3 lbs.	Sconce
12″	18″		3 lbs.	
22″	47″		20 lbs.	
26″	48″		44 lbs.	





With a fantastic design resembling the structure of a molecule, the Molecular collection exhibits groups of "atoms" made of iridescent blown glass. With a Chrome Plated finish, this collection has a continuous network of tapered metal extensions that seamlessly connect each light in a sculpture-like fashion.





ITEM NO.	BULB	W	Н	EXT.	WEIGHT	ADDITIONAL DETAILS
30008/3	(3) 20W G4 (included)	9″	9″	5″	2 lbs.	Comes with an electronic transformer
30014/7	(7) 20W G4 (included)	11″	17″	9″	5 lbs.	Comes with an electronic transformer
30024/9	(9) 20W G4 (included)	13″	18″		10 lbs.	Comes with an electronic transformer
30025/15	(15) 10W G4 (included)	25″	19″		20 lbs.	Comes with an electronic transformer
30026/18	(18) 10W G4 (included)	26″	16″		18 lbs.	Comes with an electronic transformer



True art and workmanship is realized in the Winter Forest collection, which shapes nature into a sleek form. Finished in Aged Silver, this series has an organic metal overlay of lovely branches and crystal accents with an organza diffuser that softens the light.

The Viviana collection is a modern interpretation of nature with branches of Polished Chrome and clear glass "buds" at their tips. Each fixture is lit by low voltage halogen bulbs nested inside of clear crystal florets.



ITEM NO.	BULB	W	Н	MAX. H	EXT.	WEIGHT	ADDITIONAL DETAILS
53000/1	(1) 60W Med.	7"	8"	82"	-	1 lb.	
53001/3	(3) 60W Med.	18"	8"	82"	_	3 lbs.	and the strength of the state of the second
53002/1	(1) 60W Cand.	9"	8"		5"	1 lb.	Pocket Sconce

AUTUMN BREEZE

This series captures the essence of nature with warm, earth-tone colors and a fresh design concept finished in Brushed Nickel. An abstract pattern, reminiscent of blowing leaves in the wind, is placed on clear material to give a light, airy feel while an inner beige fabric drum provides the backdrop for depth and a soft diffusion of light.

(3) 60W Med.

10313/3

W	Н	EXT.	WEIGHT	ADDITIONAL DETAILS
18"	9"		12 lbs.	(1) 6" & (2) 12" extension rods w/ hang straight included
18"	9"		12 lbs.	(1) 6" & (2) 12" extension rods w/ hang straight included

CRYSTALS

This series showcases an organza outer shade with a "floating" white fabric inner shade, providing a sleek three-dimensional effect. A clear glass diffuser holding hundreds of clear crystals provides contrast to the smooth drum shades and transforms down light into a shimmering work of art. Choose from a Polished Chrome finish with silver organza shade or Black Chrome with a black organza shade.



Shown in an extended configuration



FABRIC CYLINDERS

These large drum pendants offer unique design possibilities with various suspension configurations. Each textured beige fabric drum shade has a complete socket hardware assembly inside for added value and durability. Hardware finished in Satin Nickel with clear cord.

ITEM NO.
20160/4
20160/12L
20160/12R
20160/20R



BULB	W	Н	EXT.	WEIGHT	ADDITIONAL DETAILS
(4) 100W Med.	12″	36″		4 lbs.	Includes 6 feet of clear cord
(12) 100W Med.	43″	36″	12″	15 lbs.	Includes 6 feet of clear cord
(12) 100W Med.	28″	36″		17 lbs.	Includes 6 feet of clear cord
(20) 100W Med.	33″	36″		27 lbs.	Includes 6 feet of clear cord









ITEM NO.	BULB
19030/2	(2) 60W Med.
19031/1	(1) 60W Med.
19033/5	(5) 60W Med.
19060/2	(2) 60W Med.
19061/1	(1) 60W Med.
19063/5	(5) 60W Med.
19065/3	(3) 60W Med.

MODERN ORGANICS

The Modern Organics collection blends the beauty of nature with luxurious design. Displayed within each fixture, sustainable natural materials are embedded within clear panels for unparalleled quality and style. Offered in a wide range of organic materials complimented by uncluttered lines of Polished Chrome hardware.







W	Н	EXT.	WEIGHT	ADDITIONAL DETAILS
7″	11″	4″	3 lbs.	White Sawgrass, ADA Compliant
6″	7″	- (2 lbs.	White Sawgrass, Includes 6 feet of clear cord
24″	7″	-	16 lbs.	White Sawgrass, Includes 6 feet of cable
7″	11″	4″	3 lbs.	Bamboo Stems, ADA Compliant
6″	7″		2 lbs.	Bamboo Stems, Includes 6 feet of clear cord
24″	7″		16 lbs.	Bamboo Stems, Includes 6 feet of cable
14″	9″		7 lbs.	Bamboo Stems







31625/4






REGIS

Amber teak crystal encircles the outside and inside layers of the beige fabric drum shade.



ITEM NO.	BULB	W	Н	EXT.	WEIGHT	ADDITIONAL DETAILS
31035/2	(2) 60W Cand.	11″	8″	5″	2 lbs.	Pocket Sconce
31036/1	(1) 60W Med.	8″	20″		4 lbs.	
31037/1	(1) 60W Med.	8″	13″		2 lbs.	Includes 6 feet of clear cord
31038/3	(3) 60W Med.	16″	8″		2 lbs.	(1) 6" & (2) 12" extension rods w/ hang straight included
31039/5	(5) 60W Med.	24″	8″		5 lbs.	(1) 6" & (2) 12" extension rods w/ hang straight included

A city skyline is carefully etched into stainless steel. When illuminated, the energy of a bustling city awakens with buildings and skyscrapers taking on a three dimensional appearance. The series is finished in a skillfully Polished Stainless Steel with a sparkling white diffuser.









SKYLINE



ZARAH

The Zarah pendant offers modern design elements coupled with high quality craftsmanship. A fabric drum shade provides the backdrop for a Polished Nickel finished frame and laser cut ovals literally link together like a chain, this pendant combines cutting edge style and jewelry-like appeal. A frosted white glass diffuser emits a soft yet functional light.





Shown as semi-flush



W	Н	EXT.	WEIGHT	ADDITIONAL DETAILS
8″	8″		4 lbs.	(1) 6" & (2) 12" extension rods w/ hang straight included
18″	8″		8 lbs.	(1) 6" & (2) 12" extension rods w/ hang straight included
23″	8″		12 lbs.	(1) 6" & (2) 12" extension rods w/ hang straight included

A N A S T A S I A

Captivating arrays of ovals etched out of a single sheet of steel are silhouetted by a light silver fabric diffuser on the inside of this drum shaped series. Completed with an impeccable Polished Nickel finish.



Μ	F	D		N	А
1 \ 1			2 U - 1	I N	\frown

Etched curved corner rectangles are brilliantly enhanced by the diffused light within this drum shaped fixture. The appearance is further defined by the Polished Stainless Steel finish with a sparkling white diffuser or an Aged Bronze finish with an amber diffuser.

ITEM NO.	BULB	W	Н	EXT.	WEIGHT	ADDITIONAL DETAILS
31040/2	(2) 60W Cand.	11″	8″	5″	2 lbs.	Pocket sconce
31041/1	(1) 60W Med.	8″	13″		2 lbs.	Includes 6 feet of cord
31042/3	(3) 60W Med.	16″	8″		4 lbs.	(1) 6" & (2) 12" extension rods w/ hang straight included
31043/5	(5) 60W Med.	24″	8″		5 lbs.	(1) 6" & (2) 12" extension rods w/ hang straight included
31044/2	(2) 60W Cand.	11″	8″	5″	2 lbs.	Pocket sconce
31045/1	(1) 60W Med.	8″	13″		2 lbs.	Includes 6 feet of cord
31046/3	(3) 60W Med.	16″	8″		4 lbs.	(1) 6" & (2) 12" extension rods w/ hang straight included
31047/5	(5) 60W Med.	24″	8″		5 lbs.	(1) 6" & (2) 12" extension rods w/ hang straight included
31048/1	(1) 100W Med.	10″	15″	11-24″	3 lbs.	Comes w/cord cover and plug that can be removed for direct wiring into junction box.



W O O D L A N D S U N R I S E

Etched into stainless steel, a serene tree-lined meadow is revealed with intricate branch detailing. An Aged Bronze finish with an amber diffuser maximizes the realism of the setting.

ITEM NO.	BULB	W	Н	MAX. H	EXT.	WEIGHT	ADDITIONAL DETAILS
31069/1	(1) 100W Med.	10"	15"	-	11-24"	3 lbs.	Comes w/cord cover and plug that can be removed for direct wiring into junction box.
31070/2	(2) 60W Cand.	11″	8″		5″	2 lbs.	Pocket Sconce
31072/1	(1) 60W Med.	8″	20″			4 lbs.	
31073/1	(1) 60W Med.	8″	13″			2 lbs.	Includes 6 feet of cord
31074/3	(3) 60W Med.	16″	8″			4 lbs.	(1) 6" & (2) 12" extension rods w/ hang straight included
31075/5	(5) 60W Med.	24″	8″			5 lbs.	(1) 6" & (2) 12" extension rods w/ hang straight included











GENEVIEVE

This series offers a brilliant display of shimmering crystal with upscale aesthetics. High quality polished crystal is laced into a lattice patterned Polished Chrome metal band, creating a stunning interplay of light and texture. The design is further enriched by a frosted glass diffuser and crystal finial.

ITEM NO.	BULB	W	Н	EXT.	WEIGHT	ADDITIONAL DETAILS
31100/2	(2) 60W Cand.	10"	6"	4"	2 lbs.	Pocket Sconce, ADA Compliant
31101/3	(3) 100W Med.	16"	10"		8 lbs.	(1) 6" & (2) 12" extension rods w/ hang straight included
31102/1	(1) 100W Med.	10"	6"		4 lbs.	(1) 6" & (2) 12" extension rods w/ hang straight included
31103/1	(1) 100W Med.	8"	9"	-	5 lbs.	(1) 6" & (2) 12" extension rods w/ hang straight included
31104/4	(4) 100W Med.	31"	6"	11"	17 lbs.	(1) 6" & (2) 12" extension rods w/ hang straight included
31105/4	(4) 100W Med.	21"	8"	-	13 lbs.	(1) 6" & (2) 12" extension rods w/ hang straight included
31106/6	(6) 100W Med.	29"	11"		26 lbs.	(1) 6" & (2) 12" extension rods w/ hang straight included






RETROVIA

During the 1950s, there was a renewed sense of style and design from consumer products to fashion and beyond. This design movement coined the term "mid-century modern" which became a leading design movement. Finished in Polished Nickel, this collection embodies the excitement of the time period with laser cut circles, opal etched cylindrical glass, and a white diffuser that accents the drum and vanity fixtures.

ITEM NO.	BULB	W	Н	EXT.	WEIGHT	ADDITIONAL DETAILS
31020/2	(2) 60W Cand.	12″	6″	5″	4 lbs.	Pocket Sconce
31021/1	(1) 60W Med.	10″	5″	4″	2 lbs.	Pocket Sconce, ADA Compliant
31022/2	(2) 60W Med.	17″	5″	4″	4 lbs.	ADA Compliant
31023/4	(4) 60W Med.	28″	5″	4″	8 lbs.	ADA Compliant
31024/3	(3) 60W Med.	16″	7″		5 lbs.	Flush mount
31025/3	(3) 60W Med.	20″	6″		8 lbs.	(1) 6" & (2) 12" extension rods w/ hang straight included
31026/5	(5) 60W Cand.	24″	24″		11 lbs.	













CEILING

66131-2	(2) 60W Med.	13"	5"		6 lbs.	Oiled Bronze with Amber Glass
66141-2	(2) 60W Med.	13"	5"		6 lbs.	Antique Copper with White Glass
66421-2	(2) 60W Med.	13"	5"		6 lbs.	Satin Nickel with Cappa Shells
66431-2	(2) 60W Med.	13"	5"		6 lbs.	Oiled Bronze with Cappa Shells
66631-2	(2) 60W Med.	13"	5"	_	6 lbs.	Oiled Bronze finish with White Gl

15"

BULB

(3) 60W Cand.

(3) 60W Cand.

(2) 60W Med.

(2) 60W Med.



8 lbs.

8 lbs.

6 lbs.

6 lbs.





ITEM NO.	BULB
11825/3	(3) 60W Med.
11826/4	(4) 60W Med.
31421/2	(2) 60W Med.
31422/3	(3) 60W Med.
46122/2	(2) 60W Med.
66411-2	(2) 60W Med.
66418/2	(2) 60W Med.
66419/3	(3) 60W Med.
66441-2	(2) 60W Med.



66631-2

11453/3

11463/3

66111-2

66121-2



66121-2







ADDITIONAL DETAILS

Oiled Bronze finish, clear ribbed glass

tique Copper with White Glass tin Nickel with Cappa Shells iled Bronze with Cappa Shells led Bronze finish with White Glass

Polished Nickel with White Glass

Satin Nickel with White Glass

Brushed Nickel finish, clear ribbed glass













66441-2











W	Н	EXT.	WEIGHT	ADDITIONAL DETAILS
16"	9"		5 lbs.	Oil Rubbed Bronze finish
24"	13"		11 lbs.	Oil Rubbed Bronze finish
12"	5"		4 lbs.	Brushed Nickel finish, diamond tread aluminum
16"	5"		6 lbs.	Brushed Nickel finish, diamond tread aluminum
12"	5"		10 lbs.	Aged Brass finish
13"	5"		6 lbs.	Polished Nickel with Cappa Shells
13"	5"		7 lbs.	Oil Rubbed Bronze finish
17"	5"		10 lbs.	Oil Rubbed Bronze finish
13"	5"		6 lbs.	Antique Copper with Cappa Shells



46123/3











46103/3







46101/3





ITEM NO.	BULB	W	Н	EXT.	WEIGHT	ADDITIONAL DETAILS
46100/2	(2) 60W Med.	12"	5"	-	9 lbs.	Polished Nickel finish
46101/3	(3) 60W Med.	16"	5"		14 lbs.	Polished Nickel finish
46102/2	(2) 60W Med.	12"	5"		10 lbs.	Polished Nickel finish
46103/3	(3) 60W Med.	16"	5"	-	15 lbs.	Polished Nickel finish
46120/2	(2) 60W Med.	12"	5"		9 lbs.	Aged Brass finish
46121/3	(3) 60W Med.	16"	5"		14 lbs.	Aged Brass finish
46123/3	(3) 60W Med.	16"	5"		15 lbs.	Aged Brass finish
46132/2	(2) 60W Med.	12"	5"		10 lbs.	Oil Rubbed Bronze finish
46133/3	(3) 60W Med.	16"	5"	_	15 lbs.	Oil Rubbed Bronze finish



ITEM NO.	BULB
11465/3	(3) 60W Med.
31211/2	(2) 60W Med.
46110/2	(2) 60W Med.
46111/3	(3) 60W Med.
46112/2	(2) 60W Med.
46113/3	(3) 60W Med.
46130/2	(2) 60W Med.
46131/3	(3) 60W Med.
63021-2	(2) 60W Med.



46131/3





46110/2







31211/2

11465/3

W	Н	EXT.	WEIGHT	ADDITIONAL DETAILS
15"	5"	17 - - 17	7 lbs.	Brushed Nickel finish, opal white glass
12"	5"		7 lbs.	Polished Nickel finish, Bulb #1092 optional
12"	5"		9 lbs.	Brushed Nickel finish
16"	5"	-	14 lbs.	Brushed Nickel finish
12"	5"		10 lbs.	Brushed Nickel finish
16"	5"		15 lbs.	Brushed Nickel finish
12"	5"		9 lbs.	Oil Rubbed Bronze finish
16"	5"		14 lbs.	Oil Rubbed Bronze finish
12"	5"		7 lbs.	Oiled Bronze finish, Bulb #1092 optional

LED option LED option available. When ordering include -LED after item number.

www.elklighting.com * ELK 489







15015/2



15025/2



11445/3









ITEM NO.	BULB	W	Н	EXT.	WEIGHT	ADDITIONAL DETAILS
11440/2	(2) 60W Med.	13"	5"	-	4 lbs.	Brushed Nickel finish, opal white glass
11441/2	(2) 60W Med.	16"	5"		7 lbs.	Brushed Nickel finish, opal white glass
11445/3	(3) 60W Med.	17"	6"	-	9 lbs.	Polished Chrome finish, frosted glass
11450/2	(2) 60W Med.	13"	5"	_	4 lbs.	Oiled Bronze finish, opal white glass
15015/2	(2) 60W Med.	13″	6″	_	7 lbs.	Polished Chrome finish
15025/2	(2) 60W Med.	13″	6″		7 lbs.	Oiled Bronze finish
17230/2	(2) 60W Med.	13"	5"		5 lbs.	Polished Chrome finish
17240/2	(2) 60W Med.	13"	5"		5 lbs.	Brushed Nickel finish
17250/2	(2) 60W Med.	13"	5"	_	5 lbs.	Oil Rubbed Bronze finish



ITEM NO.	BULB	W	Н	EXT.	WEIGHT	ADDITIONAL DETAILS
11226/2	(2) 60W Med.	13"	6"		7 lbs.	Polished Chrome finish
11227/3	(3) 60W Med.	16"	7"		9 lbs.	Polished Chrome finish
11451/2	(2) 60W Med.	16"	5"		7 lbs.	Oiled Bronze finish, opal white glass
11464/2	(2) 60W Med.	13"	6"		8 lbs.	Brushed Nickel finish, opal white glass
20100/2	(2) 60W Med.	13"	6"		4 lbs.	Deep Rust finish
20101/3	(3) 60W Med.	16"	6"		7 lbs.	Deep Rust finish
20131/3	(3) 60W Med.	16"	6"		7 lbs.	Polished Chrome finish
46044/4	(4) 60W Cand.	16"	11"		10 lbs.	Mocha finish, curved crystal
66254-2	(2) 60W Med.	13"	5"		6 lbs.	Oiled Bronze with White glass



66254-2

11464/2




20101/3








11227/3









ITEM NO.	BULB	W	Н	EXT.	WEIGHT	ADDITIONAL DETAILS
1511/2	(2) 60W Med.	13″	6″		5 lbs.	Antique Silver finish
1513/2	(2) 60W Med.	15″	5″		8 lbs.	Antique Silver finish
1515/2	(2) 60W Med.	16″	7″		8 lbs.	Antique Silver finish
5962/3	(3) 60W Cand.	13″	7″		6 lbs.	Dark Bronze finish
5963/6	(6) 60W Cand.	17″	10″		10 lbs.	Dark Bronze finish
6232/4	(4) 60W Cand.	16″	11″		11 lbs.	Sunset Silver finish
11225/2	(2) 60W Med.	13"	8″		7 lbs.	Polished Chrome finish
11480/3	(3) 60W Cand.	12"	8″		6 lbs.	Sunset Silver finish, clear crystal
11481/4	(4) 60W Cand.	15"	9"	_	8 lbs.	Sunset Silver finish, clear crystal



ITEM NO.	BULB	W	Н	EXT.	WEIGHT	ADDITIONAL DETAILS
2156/2	(2) 60W Med.	16″	10″	N	9 lbs.	Burnt Bronze finish
2424/2	(2) 60W Med.	18"	12"		13 lbs.	Antique Gold finish
2493/4	(4) 60W Cand.	15″	10″		11 lbs.	Burnt Bronze finish
6242/4	(4) 60W Cand.	16″	11″	-	11 lbs.	Dark Bronze finish
9319/2	(2) 60W Med.	16"	9"		5 lbs.	Mocha finish
11693/2	(2) 60W Cand.	13"	6"		6 lbs.	Aged Silver finish, filigree crystal
11694/4	(4) 60W Cand.	17"	6"		10 lbs.	Aged Silver finish, filigree crystal
11695/8	(8) 60W Cand.	24"	9"		21 lbs.	Aged Silver finish, filigree crystal
16245/6	(6) 60W Cand.	24"	12"		23 lbs.	Sunset Silver finish







1. 1. 1. 1. 1. 1. 1. D OF DE REACT













11830/6

8889/2

22016/2

22040/2

57025/2

11830/6

31545/12

11725/LED








ITEM NO.	BULB	W	Н	EXT.	WEIGHT	ADDITIONAL DETAILS
990-D	(2) 60W Med.	12"	5"		7 lbs.	Fan Kit/Ceiling Mount, White Tiffany Glass
990-J	(2) 60W Med.	14"	5"	-	8 lbs.	Fan Kit/Ceiling Mount, Tiffany glass
22005/2	(2) 60W Cand.	14"	6"		4 lbs.	Solid Brass finish
22011/3	(3) 60W Cand.	21"	6"	_	8 lbs.	Brushed Brass finish
31108/3	(3) 60W Cand.	13"	9"		5 lbs.	Aged Silver finish
31109/3	(3) 60W Cand.	13"	9"	_	4 lbs.	Oil Rubbed Bronze finish
70007-2	(2) 60W Med.	14"	5"		7 lbs.	Matte Black with Cream art glass
70014-3	(3) 60W Med.	16"	6"	_	7 lbs.	Oiled Bronze with Cream glass
70027-2	(2) 60W Med.	13"	4"		5 lbs.	Oiled Bronze with Tea Stained glass

LED option LED option available. When ordering include -LED after item number.







(2) 60W Med.

(2) 60W Med.

(2) 60W Med. (3) 60W Med.

(2) 60W Med.

(integrated)

(6) 60W G9 (included)

16W-1458 Lumen LED

(6) 40W G9 (included)

(12) 40W G9 (included)





57025/2





11561/6





ADDITIONAL DETAILS

12"	6"		5 lbs.	White Stone finish
17"	9"		7 lbs.	Polished Chrome finish
17"	7"	-	6 lbs.	Brushed Brass finish
12"	5"	_	6 lbs.	Brushed Brass finish
19"	8"	-	8 lbs.	Polished Nickel finish, chestnut finish wood
13"	6"		5 lbs.	Oil Rubbed Bronze finish
16"	9"		4 lbs.	3000K, 70 CRI, Dimmable
19"	10"		6 lbs.	Polished Chrome finish
22"	15"	-	9 lbs.	White finish











30021/13















5088/3 (3) 60W Med. 11810/2 (2) 60W Med. (3) 60W Med. (2) 60W Med. (3) 60W Med. 31625/4 (4) 60W Cand. 31635/4 (4) 60W Cand.

496 ⊕ ELK www.elklighting.com





5088/3





11820/2





W	Н	EXT.	WEIGHT	ADDITIONAL DETAILS
16"	5"		5 lbs.	Satin White glass
10"	5"		3 lbs.	Oil Rubbed Bronze finish
14"	5"		5 lbs.	Oil Rubbed Bronze finish
10"	5"		3 lbs.	Brushed Nickel finish
14"	5"	-	5 lbs.	Brushed Nickel finish
15"	6"		8 lbs.	Polished Chrome finish, beige shade, crystal
15"	6"		8 lbs.	Polished Chrome finish, beige shade, amber teak crystal



81041/4



81040/3





81080/3



31481/2

ITEM NO.	BULB	W	Н	EXT.	WEIGHT	ADDITIONAL DETAILS
31481/2	(2) 60W Med.	13"	5"		4 lbs.	Aged Brass finish, Bulb #1092 optional
81040/3	(3) 60W Cand.	12"	6"	-	7 lbs.	Polished Chrome finish
81041/4	(4) 60W Cand.	16"	6"		10 lbs.	Polished Chrome finish
81080/3	(3) 60W Cand.	12"	5"		5 lbs.	Polished Chrome finish
81081/4	(4) 60W Cand.	16"	5"		7 lbs.	Polished Chrome finish







ITEM NO.	BULB	W	Н	EXT.	WEIGHT	ADDITIONAL DETAILS
57000/LED	23W-1460 Lumen LED (integrated)	14"	3"		3 lbs.	Brushed Nickel finish, 3000K, 83 CRI, Dimmable
57001/LED	31W-1910 Lumen LED (integrated)	17"	3"		5 lbs.	Brushed Nickel finish, 3000K, 83 CRI, Dimmable
57010/LED	23W-1460 Lumen LED (integrated)	14"	3"		3 lbs.	Polished Chrome finish, 3000K, 83 CRI, Dimmable
57011/LED	31W-1910 Lumen LED (integrated)	17"	3"		5 lbs.	Polished Chrome finish, 3000K, 83 CRI, Dimmable
57020/LED	23W-1460 Lumen LED (integrated)	14"	3"		3 lbs.	Oil Rubbed Bronze finish, 3000K, 83 CRI, Dimmable
57021/LED	31W-1910 Lumen LED (integrated)	17"	3"		5 lbs.	Oil Rubbed Bronze finish, 3000K, 83 CRI, Dimmable















11654/2







31506/4



31424/3

69054/1







* (1) 6", (1) 12" & (1) 24" extension rods w/hang straight included ** (1) 6" and (3) 12" extension rods with hang straight included







ITEM NO.	BULB
08096-AGB	(3) 75W Med.
08097-AGB*	(3) 75W Med.
08099-AGB	(3) 75W Med.
08100-AGB*	(3) 75W Med.
08101-AGB	(3) 75W Med.
08103-AGB*	(3) 75W Med.
66191-3	(3) 75W Med.
69045/1	(1) 60W Med.
69055/1	(1) 60W Med.

* Regular medium base torpedo bulb recommended

11654/2

31424/3**

31506/4

63011-2

63052-2

69044/1

69054/1



4 lbs. Oil Rubbed Bronze finish



LED option LED option available. When ordering include -LED after item number.







504	www.elklighting.com
304	

11782/5

46045/6

(8) 60W Cand.

(4) 60W Cand.

(5) 60W Cand.

(6) 60W Cand.

16″

13 lbs.

7 lbs.

17 lbs.

Spanish Bronze finish

Antique Bronze finish, crystal

Mocha finish, curved crystal

(6) 60W Cand.

(4) 60W Cand.

(3) 60W Med.

12025/6

16243/4*

31007/3

W	Н	EXT.	WEIGHT	ADDITIONAL DETAILS
20"	14″		12 lbs.	Spanish Bronze finish
20"	21"		19 lbs.	Sunset Silver finish
16"	8"	- 1	9 lbs.	Satin Nickel finish
16"	8"	_	9 lbs.	Aged Bronze finish
19"	11"	-	10 lbs.	Sunset Silver finish
20"	26"	_	18 lbs.	Mocha finish
26"	30"	-	26 lbs.	Mocha finish
15"	6"		11 lbs.	Sunset Silver finish
16"	7"		10 lbs.	Renaissance Silver Leaf finish

* (1) 6", (1) 12" & (1) 18" extension rods w/hang straight included





11772/6







11772/6

11773/8

18096/3

(6) 60W Cand.

(8) 60W Cand.

(3) 60W Cand.

(3) 60W Med.





W	Н	EXT.	WEIGHT	ADDITIONAL DETAILS
19"	10"	() - - ()	4 lbs.	Antique White finish
19"	13"		8 lbs.	Deep Rust finish
27"	12"		7 lbs.	Deep Rust finish
38"	13"	(199 7) 1997	17 lbs.	Deep Rust finish
36"	10"		19 lbs.	Bronze Rust finish
24″	8"	_	6 lbs.	Burnt Bronze finish
30"	30"		15 lbs.	Burnt Bronze finish
17"	8"		6 lbs.	Cream finish
16″	15"		3 lbs.	Darkwood finish

















08015-TBH

641-BC

933-TB

934-CB

936-CB

937-CB

70089-1







ITEM NO.	BULB	W	Н	EXT.	WEIGHT	ADDITIONAL DETAILS
931-VA	(3) 75W Med.	16"	8"	-	10 lbs.	Vintage Antique with Tiffany glass
941-TB	(3) 75W Med.	16"	8"		10 lbs.	Tiffany Bronze with White Tiffany Glass
10481/3	(3) 60W Cand.	16"	8"		4 lbs.	Polished Chrome finish, crystal
10482/4	(4) 60W Cand.	16"	11"		6 lbs.	Polished Chrome finish, crystal
11360/9	(9) 60W Cand.	25"	20"		12 lbs.	Aged Silver finish
15081/3*	(3) 60W Med.	15"	16"		7 lbs.	Vintage Rust finish
31500/2	(2) 60W Cand.	15"	11"		10 lbs.	Polished Nickel finish, K9 crystal beads
31504/3	(3) 60W Cand.]]"	16"		7 lbs.	Polished Nickel finish, K9 crystal beads
70021-1	(1) 75W Med.	8"	11"	_	2 lbs.	Matte Black with Tiffany glass

* (1) 6", (1) 12" & (1) 18" extension rods w/hang straight included Due to its hand-made nature, each piece of tiffany glass will vary slightly in color and pattern.



(3) 75W Med.

(3) 75W Med. (1) 75W Med.

(1) 75W Med.















W	Н	EXT.	WEIGHT	ADDITIONAL DETAILS
16"	15"	-	7 lbs.	Tiffany Bronze with Highlights and Tiffany glass
14"	13"		12 lbs.	Burnished Copper with Cream Tiffany glass
16"	11"		10 lbs.	Burnished Copper with Tiffany glass
16"	8"		10 lbs.	Tiffany Bronze finish with Tiffany glass
16"	8"		10 lbs.	Classic Bronze with Tiffay Glass
16"	8"	- 6	10 lbs.	Classic Bronze finish
16"	8"		10 lbs.	Classic Bronze finish
8"	11"		2 lbs.	Burnished Copper with Tiffany glass
8"	11"		2 lbs.	Tiffany Bronze with Highlights and Tiffany glass

Due to its hand-made nature, each piece of tiffany glass will vary slightly in color and pattern.









997-AW-12









997-AW-13



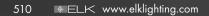
Aged Walnut Finish Size: W: 14″ H: 16″

Weight: 13 lbs.



Adjust chains to suit your needs. 18" of chain per socket included

Due to its hand-made nature, each piece of tiffany glass will vary slightly in color and pattern.



LED option LED option available. When ordering include -LED after item number.



997-AW-04





997-AW-17













ITEM NO.	BULB	W	Н	EXT.	WEIGHT	ADDITIONAL DETAILS
614-CB	(3) 75W Med.	16"	14″		11 lbs.	Classic Bronze with Tiffay Glass
11055/4	(4) 60W Med.	20"	14"	- 1	9 lbs.	Brushed Antique Brass finish
15031/3	(3) 60W Med.	13"	7"	- 1	4 lbs.	Aged Bronze finish
11700/3*	(3) 60W Med.	13"	12"		7 lbs.	Spanish Bronze finish, crystal
11701/4*	(4) 60W Med.	23"	19"	-	13 lbs.	Spanish Bronze finish, crystal
20061/2	(2) 60W Med.	15"	9"		9 lbs.	Polished Nickel finish
31031/3	(3) 60W Med.	16"	13"	_	8 lbs.	Brushed Antique Brass finish
66380/3	(3) 60W Med.	15"	11"	-	4 lbs.	Rust finish
70065-2	(2) 60W Med.	14"	9"		5 lbs.	Tiffany Bronze finish with Tan Mica

* (1) 2.5", (1) 6" & (2) 12" extension rods w/hang straight included Due to its hand-made nature, each piece of tiffany glass will vary slightly in color and pattern.









20061/2

































ADDITIONAL DETAILS BULB 22002/2 (2) 60W Med. 22004/4 (4) 60W Med. 18" Brushed Brass finish 9 lbs. (3) 60W Med. Solid Brass finish 22006/3 8 lbs. 22007/4 (4) 60W Med. 15 lbs. Solid Brass finish (4) 60W Med. 22013/8 (8) 60W Med. 18 lbs. Brushed Brass finish 14" Mocha finish 46021/3 (3) 60W Cand. 3 lbs. 46022/4 (4) 60W Cand. 5 lbs. Mocha finish Oil Rubbed Bronze finish 63071/2 (2) 60W Med. 6 lbs.



ITEM NO.	BULB	W	Н	EXT.	WEIGHT	ADDITIONAL DETAILS
31262/3	(3) 60W Med.	16"	14"		7 lbs.	Brushed Antique Brass finish
31334/3*	(3) 60W Med.	14"	7"		7 lbs.	Polished Nickel finish
31361/2	(2) 60W Med.	14"	9"		6 lbs.	Aged Silver finish
31371/2	(2) 60W Med.	14"	9"		6 lbs.	Aged Bronze finish
31456/3	(3) 60W Cand.	12"	12"	-	6 lbs.	Polished Nickel finish
31466/3	(3) 60W Cand.	12"	12"		6 lbs.	Antique Gold Leaf finish
31519/3	(3) 60W Med.	16"	9"		6 lbs.	Aged Silver finish
31529/3	(3) 60W Med.	16"	9"		6 lbs.	Oil Rubbed Bronze finish
31650/3	(3) 60W Med.	17"	16"		5 lbs.	Polished Nickel finish

* (1) 6", (1) 12" & (1) 18" extension rods w/hang straight included







31262/3



31519/3





514 ⊕ ELK www.elklighting.com















W	Н	EXT.	WEIGHT	ADDITIONAL DETAILS
12″	5″	- 7	4 lbs.	Silver glass, Satin Nickel and Dark Rust finials included
12″	5″		4 lbs.	White glass, Satin Nickel and Dark Rust finials included
12″	5″	-	4 lbs.	Cappa Shells, Satin Nickel finish
16"	8"		6 lbs.	Satin Nickel finish, shells
16"	8"	li di n eces	11 lbs.	Satin Nickel finish, mosaic glass
16"	13"		11 lbs.	Aged Silver finish
18"	6"		10 lbs.	Aged Silver finish
16"	11″		6 lbs.	Satin Nickel with Crackled glass
16"	11″		6 lbs.	Satin Nickel with Crackled glass

 * (1) 6", (1) 12" & (1) 24" extension rods w/hang straight included





Bulb #1101 optional



72071-2







72061-2



17248/1



17258/1













ITEM NO.	BULB	W	Н	EXT.	WEIGHT	ADDITIONAL DETAILS
1991/1	(1) 100W Med.	10"	13″	- 1	5 lbs.	Polished Chrome finish
14061/2	(2) 60W Med.	12"	18"	—	3 lbs.	Silver Leaf finish
17248/1	(1) 75W Med.	12"	9"		3 lbs.	Brushed Nickel finish
17258/1	(1) 75W Med.	12"	9"	_	3 lbs.	Oil Rubbed Bronze finish
46185/3	(3) 40W G9 (included)	13"	11"		8 lbs.	Polished Chrome finish, crystal
57091/4	(4) 60W Cand.	21"	8"		8 lbs.	Oil Rubbed Bronze finish
66921/8	(8) 60W Cand.	26"	33"		10 lbs.	Weathered Bronze finish
72061-2	(2) 60W Med.	13"	11"		7 lbs.	Brushed Nickel finish
72071-2	(2) 60W Med.	13"	11"	_	7 lbs.	Brushed Nickel finish



(3) 60W Med. (5) 60W Med. (3) 60W Med. 10174/5* (5) 60W Med. (3) 60W Med. 10328/3* (5) 60W Med. 16012/3** (3) 60W Med. 19065/3 (3) 60W Med. 53001/3 (3) 60W Med.

* 1-6" and 2-12" extension rods with hang straight included



53001/3





10173/3



10129/5






VV	H	EXI.	WEIGHT	ADDITIONAL DETAILS
16″	8"	- C/	11 lbs.	Polished Nickel finish
24"	8"	_	17 lbs.	Polished Nickel finish
18"	8") – j	8 lbs.	Polished Nickel finish
23″	8"		12 lbs.	Polished Nickel finish
16"	8"	-	11 lbs.	Aged Bronze finish
24"	8"	—	17 lbs.	Aged Bronze finish
21"	9"	-	10 lbs.	Aged Silver finish
14"	9"	- 11-07	7 lbs.	Polished Chrome finish
18″	8"		3 lbs.	Beige fabric inner drum
ll				





















ADDITIONAL DETAILS BULB 200-MN (3) 60W Med. Moonshine, Glows in the dark 6 lbs. 202-CL (3) 60W Med. 6 lbs. 205-WM (3) 60W Med. 6 lbs. 11761/3 Polished Chrome finish (3) 60W G9 (included) 21005/2 (2) 60W Med. White finish 4 lbs. 21007/2 (2) 60W Med. 4 lbs. White finish 21008/2 (2) 60W Med. 4 lbs. White finish 31101/3* (3) 100W Med. 8 lbs. Polished Chrome finish (1) 100W Med. Polished Chrome finish 4 lbs.














- mail



ITEM NO.	BULB
10152/1DR-*	(1) 60W Med.
10152/1PC-*	(1) 60W Med.

Due to its hand-made nature, each piece of blown glass will vary slightly in color and pattern.





LED option LED option available. When ordering include -LED after item number.


* Item numbers shown are for frame Please include glass color code after item #

ext. Weight

2 lbs. Dark Rust finish

2 lbs. Satin Nickel finish

ADDITIONAL DETAILS



BATH AND SPA Reflections of Your Style

Polished Chrome finish with thick corrugated clear glass

ITEM NO.	BULB	W	Н	EXT.	WEIGHT	ADDITIONAL DETAILS
11515/1	(1) 60W G9 (included)	5″	11″	4″	5 lbs.	ADA Compliant
11516/2	(2) 60W G9 (included)	20″	5″	4″	9 lbs.	
11517/3	(3) 60W G9 (included)	29″	5″	4″	13 lbs.	
11518/4	(4) 60W G9 (included)	38″	5″	4″	18 lbs.	

C O R R U G A T E D GLASS























ENCASED

Polished Chrome finish with encased crystals

ITEM NO.	BULB	W	Н	EXT.	WEIGHT	ADDITIONAL DETAILS
31180/1	(1) 60W Cand.	7"	6"	4"	3 lbs.	ADA Compliant
31181/2	(2) 60W Cand.	14"	5″	5"	5 lbs.	
31182/3	(3) 60W Cand.	24"	5"	5"	8 lbs.	
31183/4	(4) 60W Cand.	36"	5"	5"	12 lbs.	

C R Y S T A L S









CHISELED GLASS

Polished Chrome finish with clear frosted glass

ITEM NO.	BULB	W	Н	EXT.	WEIGHT	ADDITIONAL DETAILS
11620/1	(1) 60W G9 (included)	5″	5″	4″	3 lbs.	ADA compliant
11621/2	(2) 60W G9 (included)	12″	5″	4″	5 lbs.	
11622/3	(3) 60W G9 (included)	20″	5″	4″	7 lbs.	
11623/4	(4) 60W G9 (included)	27″	5″	4″	9 lbs.	

CHISELED

Brushed Nickel finish with clear frosted glass

ITEM NO.	BULB	W	Н	EXT.	WEIGHT	ADDITIONAL DETAILS
11630/1	(1) 60W G9 (included)	5″	5″	4″	3 lbs.	ADA compliant
11631/2	(2) 60W G9 (included)	12″	5″	4″	5 lbs.	
11632/3	(3) 60W G9 (included)	20″	5″	4″	7 lbs.	
11633/4	(4) 60W G9 (included)	27″	5″	4″	9 lbs.	

ED GLASS









BRAXTON

Aged Bronze finish with ribbed glass rods

ITEM NO.	BULB	W	Н	EXT.	WEIGHT	ADDITIONAL DETAILS
10326/2	(2) 100W Med.	14″	4″	4″	3 lbs.	ADA Compliant
10327/3	(3) 100W Med.	28″	4″	4″	5 lbs.	ADA Compliant
10328/3	(3) 60W Med.	16″	8″		11 lbs.	 6" & (2) 12" extension rods with hang straight included







10127/3

BRAXTON

Polished Nickel finish with ribbed glass rods

ITEM NO.	BULB	W	н	EXT.	WEIGHT	ADDITIONAL DETAILS
10126/2	(2) 100W Med.	14″	4″	4″	3 lbs.	ADA Compliant
10127/3	(3) 100W Med.	28″	4″	4″	5 lbs.	ADA Compliant
10128/3	(3) 60W Med.	16″	8″		11 lbs.	(1) 6" & (2) 12" extension rods with hang straight included
10360/1	(1) 60W Med.	6″	8″	4″	2 lbs.	ADA Compliant





17180/1







17183/4

V E N T O R

Polished Chrome finish backplate with etched stainless steel shades

ITEM NO.	BULB	W	Н	EXT.	WEIGHT	ADDITIONAL DETAILS
17180/1	(1) 40W G9 (included)	8″	6″	4″	1 lb.	ADA Compliant
17181/2	(2) 40W G9 (included)	16″	5″	4″	2 lbs.	
17182/3	(3) 40W G9 (included)	24″	5″	4″	3 lbs.	
17183/4	(4) 40W G9 (included)	33″	5″	4″	4 lbs.	



11431/2



11432/3

WILLOW BEND

Polished Chrome finish with laser cut shade and frosted glass

ITEM NO.	BULB	W	Н	EXT.	WEIGHT	ADDITIONAL DETAILS
11430/1	(1) 60W Cand.	8″	10″	4″	2 lbs.	ADA compliant
11431/2	(2) 60W Cand.	17″	7″	7″	4 lbs.	
11432/3	(3) 60W Cand.	25″	7″	7″	6 lbs.	



11430/1








11286/4







11586/4







AMHERST

Antique Bronze finish with polished crystal

ITEA	1 NO. BULE	W	Н	EXT.	WEIGHT	ADDITIONAL DETAILS
11286/4	(4) 60W Canc	. 13″	10″	-	7 lbs.	
11584/1	(1) 60W Canc	. 6″	9″	4″	3 lbs.	ADA Compliant
11585/2	(2) 60W Canc	. 14″	5″	5″	5 lbs.	
11586/4	(4) 60W Canc	. 24″	5″	5″	8 lbs.	
11587/6	(6) 60W Canc	. 34″	5″	5″	11 lbs.	

A N D A L U S I A

Aged Silver finish with filigree cry

ITEM NO.	BULB	W	н	EXT.	WEIGHT	ADDITIONAL DETAILS
11690/2	(2) 60W Cand.	12"	6"	5"	4 lbs.	
11691/4	(4) 60W Cand.	24"	6"	5"	7 lbs.	
11693/2	(2) 60W Cand.	13"	6"		6 lbs.	
11694/4	(4) 60W Cand.	17"	6"	- 00	10 lbs.	
11695/8	(8) 60W Cand.	24"	9"	or a lle	21 lbs.	















31428/3



31429/4

SANTA MONICA

Aged Silver finish with half round frosted white glass

ITEM NO.	BULB	W	Н	EXT.	WEIGHT	ADDITIONAL DETAILS
31426/1	(1) 60W G9 (included)	6″	9″	4″	2 lbs.	ADA compliant
31427/2	(2) 60W G9 (included)	16″	6″	4″	4 lbs.	
31428/3	(3) 60W G9 (included)	23″	6″	4″	5 lbs.	e dine se restator trè es
31429/4	(4) 60W G9 (included)	30″	6″	4″	6 lbs.	



31438/3

31437/2





SANTA

Weathered Bronze finish with gold highlights and half round frosted amber glass


ITEM NO.	BULB	W	Н	EXT.	WEIGHT	ADDITIONAL DETAILS
31436/1	(1) 60W G9 (included)	6″	9″	4″	2 lbs.	ADA compliant
31437/2	(2) 60W G9 (included)	16″	6″	4″	4 lbs.	
31438/3	(3) 60W G9 (included)	23″	6″	4″	5 lbs.	언니 사람은 감독 가지 않는 것이 같아요.
31439/4	(4) 60W G9 (included)	30″	6″	4″	6 lbs.	







MONICA





31416/3







TALMAGE

Polished Chrome finish with diamond patterned frosted glass

ITEM NO.	BULB	W	Н	EXT.	WEIGHT	ADDITIONAL DETAILS
31415/1	(1) 60W G9 (included)	7″	5″	5″	2 lbs.	
31416/3	(3) 60W G9 (included)	21″	5″	6″	6 lbs.	

BRISTON

Satin Nickel finish with curved frosted glass

ITEM NO.	BULB	W	Н	EXT.	WEIGHT	ADDITIONAL DETAILS
11280/1	(1) 40W G9 (included)	7″	8″	4″	2 lbs.	ADA Compliant
11281/2	(2) 40W G9 (included)	19″	6″	5″	4 lbs.	
11282/3	(3) 40W G9 (included)	27″	6″	5″	5 lbs.	
11283/4	(4) 40W G9 (included)	36″	6″	5″	7 lbs.	









31021/1









RETROVIA

Polished Nickel finish with opal etched glass


ITEM NO.	BULB	W	Н	EXT.	WEIGHT	ADDITIONAL DETAILS
31020/2	(2) 60W Cand.	12″	6″	5″	4 lbs.	
31021/1	(1) 60W Med.	10″	5″	4″	2 lbs.	ADA Compliant
31022/2	(2) 60W Med.	17″	5″	4″	4 lbs.	ADA Compliant
31023/4	(4) 60W Med.	28″	5″	4″	8 lbs.	ADA Compliant
31024/3	(3) 60W Med.	16″	7″	_	5 lbs.	



Matte Nickel and Polished Nickel finish with scalloped frosted glass

ITEM NO.	BULB	W	Н	EXT.	WEIGHT	ADDITIONAL DETAILS
11595/1	(1) 60W G9 (included)	5″	7″	6″	2 lbs.	
11596/2	(2) 60W G9 (included)	15″	5″	6″	4 lbs.	lu oka kata b
11597/3	(3) 60W G9 (included)	22″	5″	6″	6 lbs.	
11598/4	(4) 60W G9 (included)	29″	5″	6″	7 lbs.	
11761/3	(3) 60W G9 (included)	13"	13"	- 0	7 lbs.	







E P S O M

Polished Chrome finish with white etched glass

ITEM NO.	BULB	W	Н	EXT.	WEIGHT	ADDITIONAL DETAILS
81030/1	(1) 5W-415 Lumen LED (included)	7"	7"	4"	2 lbs.	ADA Compliant
81031/2	(2) 5W-415 Lumen LED (included)	16"	7"	4"	3 lbs.	ADA Compliant
81032/3	(3) 5W-415 Lumen LED (included)	25"	7"	4"	5 lbs.	ADA Compliant









LINTON

Satin Nickel finish with etched and clear glass

ITEM NO.	BULB	W	Н	EXT.	WEIGHT	ADDITIONAL DETAILS
81070/1	(1) 5W-415 Lumen LED (included)	8"	5"	4"	1 lb.	ADA Compliant
81072/3	(3) 5W-415 Lumen LED (included)	18"	5"	4"	3 lbs.	ADA Compliant

*Satin Nickel finish coordinates with Brushed Nickel finish.





REILLY

Brushed Nickel finish with solid brushed aluminum light holder

ITEM NO.	BULB	W	Н	EXT.	WEIGHT	ADDITIONAL DETAILS
54010/1	(1) 5W-450 Lumen LED (integrated)	5"	7"	6"	1 lb.	3000K, 80 CRI
54011/2	(2) 5W-450 Lumen LED (integrated)	14"	5"	8"	1 lb.	3000K, 80 CRI
54012/3	(3) 5W-450 Lumen LED (integrated)	22"	5"	8"	2 lbs.	3000K, 80 CRI



S P I V A

Polished Chrome finish with crystal banding

ITEM NO.	BULB	W	н	EXT.	WEIGHT	ADDITIONAL DETAILS
54000/1	(1) 4W-360 Lumen LED (integrated)	5″	6″	7″	1 lb.	3000K, 80 CRI
54001/2	(2) 4W-360 Lumen LED (integrated)	14″	6″	8″	2 lbs.	3000K, 80 CRI
54002/3	(3) 4W-360 Lumen LED (integrated)	21″	6″	8″	3 lbs.	3000K, 80 CRI
54003/4	(4) 4W-360 Lumen LED (integrated)	30″	6″	9″	4 lbs.	3000K, 80 CRI



CALAIS

Polished Chrome finish clear crystal glass

ITEM NO.	BULB	W	Н	EXT.	WEIGHT	ADDITIONAL DETAILS
31162/1	(1) 40W G9 (included)	6"	7"	6"	2 lbs.	
31163/2	(2) 40W G9 (included)	13"	7"	7"	3 lbs.	
31164/3	(3) 40W G9 (included)	21"	7"	7"	4 lbs.	
31165/4	(4) 40W G9 (included)	30"	7"	7"	5 lbs.	

ΟΡΤΙΧ

Polished Chrome finish with 32% leaded crystal

ITEM NO.	BULB	W	Н	EXT.	WEIGHT	ADDITIONAL DETAILS
1990/3	(3) 60W Cand.	12″	7″	-	4 lbs.	
1991/1	(1) 100W Med.	10″	13″		5 lbs.	
2595/1	(1) 60W Cand.	5″	11″	6″	2 lbs.	
2993/3	(3) 60W Cand.	23″	12″	13″	5 lbs.	
11228/1	(1) 60W Cand.	5″	7″	4″	2 lbs.	ADA Compliant
11229/2	(2) 60W Cand.	14″	7″	4″	4 lbs.	ADA Compliant
11230/3	(3) 60W Cand.	21″	7″	4″	6 lbs.	ADA Compliant















CRYSTAL WAVE

Polished Chrome finish with clear wave patterned glass

ITEM NO.	BULB	W	Н	EXT.	WEIGHT	ADDITIONAL DETAILS
11800/1	(1) 60W G9 (included)	5″	6″	5″	1 lb.	
11801/2	(2) 60W G9 (included)	14″	5″	5″	3 lbs.	
11802/3	(3) 60W G9 (included)	21″	5″	5″	4 lbs.	
11803/4	(4) 60W G9 (included)	28″	5″	5″	6 lbs.	

LINDALE

Polished Chrome finish with scalloped frosted and clear glass

ITEM NO.	BULB	W	Н	EXT.	WEIGHT	ADDITIONAL DETAILS
11790/1	(1) 60W G9 (included)	5″	7″	6″	2 lbs.	
11791/2	(2) 60W G9 (included)	13″	5″	6″	3 lbs.	
11792/3	(3) 60W G9 (included)	20″	5″	6″	5 lbs.	
11793/4	(4) 60W G9 (included)	27″	5″	6″	6 lbs.	



C R Y S T A L L U R E

Polished Chrome finish with laser cut shade and square crystal

ITEM NO.	BULB	W	Н	EXT.	WEIGHT	ADDITIONAL DETAILS
11225/2	(2) 60W Med.	13"	8"	—	7 lbs.	Polished Chrome finish
31346/1	(1) 60W Cand.	4″	14″	5″	2 lbs.	
31347/3	(3) 60W Cand.	25″	4″	5″	4 lbs.	



Satin Nickel finish with clear glass

ITEM NO.	BULB	W	Н	EXT.	WEIGHT	ADDITIONAL DETAILS
17130/1	(1) 40W G9 (included)	4"	4"	5"	2 lbs.	
17131/3	(3) 40W G9 (included)	15"	7"	6"	3 lbs.	
17132/4	(4) 40W G9 (included)	21"	7"	6"	4 lbs.	

*Satin Nickel finish coordinates with Brushed Nickel finish.















C O N T O U R

Polished Chrome finish with clear diamond patterned glass

ITEM NO.	BULB	W	Н	EXT.	WEIGHT	ADDITIONAL DETAILS
46156/1	(1) 60W G9 (included)	7″	5″	4″	1 lb.	ADA compliant
46157/2	(2) 60W G9 (included)	12″	5″	4″	2 lbs.	
46158/3	(3) 60W G9 (included)	18″	5″	4″	3 lbs.	

ARCHES

Polished Chrome finish with opal white glass

ITEM NO.	BULB	W	Н	EXT.	WEIGHT	ADDITIONAL DETAILS
10030/1	(1) 40W G9 (included)	9″	10″	7″	3 lbs.	
10031/2	(2) 40W G9 (included)	20″	7″	6″	5 lbs.	
10032/3	(3) 40W G9 (included)	30″	7″	6″	7 lbs.	



Polished Chrome finish with opal white glass

ITEM NO.	BULB	W	Н	EXT.	WEIGHT	ADDITIONAL DETAILS
17080/1	(1) 40W G9 (included)	7″	6″	4″	2 lbs.	ADA Compliant
17081/2	(2) 40W G9 (included)	18″	7″	4″	3 lbs.	ADA Compliant
17082/3	(3) 40W G9 (included)	29″	7″	4″	5 lbs.	ADA Compliant
17083/4	(4) 40W G9 (included)	40″	7″	4″	6 lbs.	ADA Compliant
20131/3	(3) 60W Med.	16"	6"		7 lbs.	Polished Chrome finish

17083/4

EASTBROOK







TIT

17080/1



17082/3













N E W

Brushed Nickel with rounded cut corner frosted white glass

ITEM NO.	BULB	W	Н	EXT.	WEIGHT	ADDITIONAL DETAILS
66185/1	(1) 60W Med.	5″	7″	6″	2 lbs.	
66186/2	(2) 60W Med.	14″	6″	6″	4 lbs.	de la la sub ere de
66187/3	(3) 60W Med.	23″	6″	6″	6 lbs.	
66188/4	(4) 60W Med.	32″	6″	6″	8 lbs.	

HAVEN







ELYSBURG

Satin Nickel finish with white marbleized glass

ITEM NO.	BULB	W	Н	EXT.	WEIGHT	ADDITIONAL DETAILS
7630/1	(1) 60W Med.	7″	12″	8″	2 lbs.	G16 1/2 bulbs recommended
7631/2	(2) 60W Med.	18″	8″	9″	4 lbs.	G16 1/2 bulbs recommended
7632/3	(3) 60W Med.	25″	10″	9″	5 lbs.	G16 1/2 bulbs recommended
7633/2	(2) 60W Med.	16″	15″		6 lbs.	G16 1/2 bulbs recommended
17019/4	(4) 60W Med.	36″	9″	9″	7 lbs.	G16 1/2 bulbs recommended







ELYSBURG

Aged Bronze finish with tea stained brown swirl glass

ITEM NO.	BULB	W	Н	EXT.	WEIGHT	ADDITIONAL DETAILS
7640/1	(1) 60W Med.	7″	12″	8″	2 lbs.	G16 1/2 bulbs recommended
7641/2	(2) 60W Med.	18″	8″	9″	4 lbs.	G16 1/2 bulbs recommended
7642/3	(3) 60W Med.	25″	10″	9″	5 lbs.	G16 1/2 bulbs recommended
7643/2	(2) 60W Med.	16″	15″		6 lbs.	G16 1/2 bulbs recommended
17029/4	(4) 60W Med.	36″	9″	9″	7 lbs.	G16 1/2 bulbs recommended

*Satin Nickel finish coordinates with Brushed Nickel finish.



Polished Chrome finish with white marbleized glass

ITEM NO.	BULB	W	Н	EXT.	WEIGHT	ADDITIONAL DETAILS
17020/1	(1) 60W Med.	7″	12″	8″	2 lbs.	G16 1/2 bulbs recommended
17021/2	(2) 60W Med.	18″	8″	9″	3 lbs.	G16 1/2 bulbs recommended
17023/3	(3) 60W Med.	25″	10″	9″	5 lbs.	G16 1/2 bulbs recommended
17024/4	(4) 60W Med.	36″	9″	9″	7 lbs.	G16 1/2 bulbs recommended

Aged Bronze finish with white marbleized glass

ITEM NO.	BULB	W	Н	EXT.	WEIGHT	ADDITIONAL DETAILS
1743/2	(2) 60W Med.	16″	15″		6 lbs.	G16 1/2 bulbs recommended
17640/1	(1) 60W Med.	7″	12″	8″	2 lbs.	G16 1/2 bulbs recommended
17641/2	(2) 60W Med.	18″	8″	9″	4 lbs.	G16 1/2 bulbs recommended
17642/3	(3) 60W Med.	25″	10″	9″	5 lbs.	G16 1/2 bulbs recommended
17643/4	(4) 60W Med.	36″	9″	9″	7 lbs.	G16 1/2 bulbs recommended









1472/3CAR

REFRACTIO N

Polished Chrome finish with etched glass

ITEM NO.	BULB	W	Н	EXT.	WEIGHT	ADDITIONAL DETAILS
1470/1	(1) 40W G9 (included)	7″	5″	9″	1 lb.	and the fact that we have
1471/2	(2) 40W G9 (included)	16″	7″	8″	3 lbs.	
1472/3	(3) 40W G9 (included)	25″	7″	8″	4 lbs.	

REFRACTION

Polished Chrome finish with mars, jasper, creme white or caribbean glass

ITEM NO.	BULB	W	Н	EXT.	WEIGHT	ADDITIONAL DETAILS
1470/1*	(1) 40W G9 (included)	7″	5″	9″	1 lb.	
1471/2*	(2) 40W G9 (included)	16″	7″	8″	3 lbs.	
1472/3*	(3) 40W G9 (included)	25″	7″	8″	4 lbs.	

Refraction fixtures may be purchased in 4 colors in additon to frosted glass. Please indicate color code after item number when ordering. MARS=MAR JASPER=JAS CREME WHITE=CRW CARIBBEAN=CAR













JONAS

Cast metal sockets, pipes, valve wheels with weathered finish and wood accented backplate

ITEM NO.	BULB	W	Н	EXT.	WEIGHT	ADDITIONAL DETAILS
14280/1	(1) 60W Med.	5"	7"	7"	2 lbs.	Bulb #1092 optional
14281/2	(2) 60W Med.	12"	8"	6"	4 lbs.	Bulb #1092 optional
14282/3	(3) 60W Med.	19"	8"	6"	6 lbs.	Bulb #1092 optional
14283/4	(4) 60W Med.	26"	8"	6"	7 lbs.	Bulb #1092 optional

RETRO	
-------	--

Polished Chrome finish with opal white glass

ITEM NO.	BULB	W	Н	EXT.	WEIGHT	ADDITIONAL DETAILS
17050/1	(1) 60W Med.	8″	9″	11″	3 lbs.	
17051/2	(2) 60W Med.	18″	9″	11″	5 lbs.	
17052/3	(3) 60W Med.	28″	9″	11″	8 lbs.	
17053/1	(1) 60W Med.	8″	9″		3 lbs.	



S P E C T I V E S





UTICA


Polished Chrome finish with white blown glass and polished chrome banding

ITEM NO.	BULB	W	Н	EXT.	WEIGHT	ADDITIONAL DETAILS
11415/1	(1) 60W G9 (included)	6″	10″	8″	2 lbs.	
11416/2	(2) 60W G9 (included)	18″	8″	8″	5 lbs.	
11417/3	(3) 60W G9 (included)	29″	8″	8″	7 lbs.	
15015/2	(2) 60W Med.	13″	6″		7 lbs.	Polished Chrome finish









N O R T H P O R T

Satin Nickel finish with opal white glass

ITEM NO.	BULB	W	Н	EXT.	WEIGHT	ADDITIONAL DETAILS
11440/2	(2) 60W Med.	13"	5"		4 lbs.	Brushed Nickel finish, opal white glass
17100/1	(1) 100W Med.	5″	8″	7″	2 lbs.	
17101/2	(2) 100W Med.	13″	9″	7″	3 lbs.	
17102/3	(3) 100W Med.	20″	9″	7″	4 lbs.	
17103/4	(4) 100W Med.	28″	9″	7″	5 lbs.	

*Satin Nickel finish coordinates with Brushed Nickel finish.











ITEM NO.	BULB	W	Н	EXT.	WEIGHT	ADDITIONAL DETAILS
11400/1	(1) 100W Med.	7″	9″	9″	2 lbs.	alater a second
11401/2	(2) 100W Med.	18″	9″	9″	4 lbs.	
11402/3	(3) 100W Med.	26″	9″	9″	5 lbs.	



FREELAND

Brushed Nickel finish with opal white glass

ITEM NO.	BULB	W	Н	EXT.	WEIGHT	ADDITIONAL DETAILS
17260/1	(1) 60W Med.	7″	12″	9″	3 lbs.	
17261/2	(2) 60W Med.	17″	7″	8″	4 lbs.	
17262/3	(3) 60W Med.	26″	7″	8″	6 lbs.	
17263/4	(4) 60W Med.	36″	7″	8″	8 lbs.	

*Brushed Nickel finish is the same as our Satin Nickel finish.





S E R E N I T Y

Oiled Bronze finish with tan cubic glass

ITEM NO.	BULB	W	Н	EXT.	WEIGHT	ADDITIONAL DETAILS
11436/1	(1) 60W G9 (included)	5″	7″	6″	2 lbs.	
11437/2	(2) 60W G9 (included)	13″	7″	6″	4 lbs.	
11438/3	(3) 60W G9 (included)	23″	7″	6″	5 lbs.	
11475/1	(1) 60W G9 (included)	10″	10″	5″	3 lbs.	

Polished Chrome finish with polished chrome glass which is opaque when not lit

ITEM NO.	BULB	W	Н	EXT.	WEIGHT	ADDITIONAL DETAILS
10070/1	(1) 60W Med.	5″	8″	7″	2 lbs.	
10071/2	(2) 60W Med.	18″	8″	8″	3 lbs.	
10072/3	(3) 60W Med.	23″	8″	8″	4 lbs.	





BRYANT

Satin Nickel finish with opal white glass

ITEM NO.	BULB	W	Н	EXT.	WEIGHT	ADDITIONAL DETAILS
11264/1	(1) 100W Med.	5″	9″	6″	3 lbs.	and the fact that the first of the
11265/2	(2) 100W Med.	14″	9″	6″	4 lbs.	
11266/3	(3) 100W Med.	23″	9″	6″	6 lbs.	
11267/4	(4) 100W Med.	32″	9″	6″	7 lbs.	
11465/3	(3) 60W Med.	15"	5"		7 lbs.	Brushed Nickel finish, opal white glass

*Satin Nickel finish coordinates with Brushed Nickel finish.

LED option LED option available. When ordering include -LED after item number.

JAYDEN

Polished Chrome finish with ribbed frosted glass

A

ITEM NO.	BULB	W	Н	EXT.	WEIGHT	ADDITIONAL DETAILS
11680/1	(1) 100W Med.	5″	9″	6″	4 lbs.	
11681/2	(2) 100W Med.	13″	10″	6″	6 lbs.	
11682/3	(3) 100W Med.	21″	10″	6″	9 lbs.	
11683/4	(4) 100W Med.	29″	10″	6″	11 lbs.	



N bed frosted glas













ACADIA

Brushed Nickel finish with opal white reeded pressed glass

ITEM NO.	BULB	W	Н	EXT.	WEIGHT	ADDITIONAL DETAILS
52000/1	(1) 100W Med.	5″	10″	7″	3 lbs.	
52001/2	(2) 100W Med.	13″	10″	7″	6 lbs.	
52002/3	(3) 100W Med.	22″	10″	7″	9 lbs.	
52003/4	(4) 100W Med.	30″	10″	7″	11 lbs.	



Oil Rubbed Bronze finish with amber reeded pressed glass

ITEM NO.	BULB	W	Н	EXT.	WEIGHT	ADDITIONAL DETAILS
52010/1	(1) 100W Med.	5″	10″	7″	3 lbs.	
52011/2	(2) 100W Med.	13″	10″	7″	6 lbs.	lu o in si kara da
52012/3	(3) 100W Med.	22″	10″	7″	9 lbs.	
52013/4	(4) 100W Med.	30″	10″	7″	11 lbs.	





DAWSON

Brushed Nickel finish with opal white blown glass

ITEM NO.	BULB	W	Н	EXT.	WEIGHT	ADDITIONAL DETAILS
11660/1	(1) 100W Med.	5″	10″	6″	3 lbs.	
11661/2	(2) 100W Med.	15″	10″	6″	5 lbs.	
11662/3	(3) 100W Med.	23″	10″	6″	7 lbs.	
11663/4	(4) 100W Med.	31″	10″	6″	9 lbs.	그는 옷 가지 못하는 것이 같아.



Oil Rubbed Bronze finish with opal white blown glass

ITEM NO.	BULB	W	Н	EXT.	WEIGHT	ADDITIONAL DETAILS
11670/1	(1) 100W Med.	5″	10″	6″	3 lbs.	
11671/2	(2) 100W Med.	15″	10″	6″	5 lbs.	
11672/3	(3) 100W Med.	23″	10″	6″	7 lbs.	
11673/4	(4) 100W Med.	31″	10″	6″	9 lbs.	





BRISTOL W A Y

Oil Rubbed Bronze finish with opal white blown glass

ITEM NO.	BULB	W	Н	EXT.	WEIGHT	ADDITIONAL DETAILS
11590/1	(1) 100W Med.	5″	10″	6″	2 lbs.	
11591/2	(2) 100W Med.	13″	10″	6″	4 lbs.	
11592/3	(3) 100W Med.	21″	10″	6″	5 lbs.	
11593/4	(4) 100W Med.	29″	10″	6″	7 lbs.	

W A Y BRISTOL

Brushed Nickel finish with opal white blown glass

ITEM NO.	BULB	W	Н	EXT.	WEIGHT	ADDITIONAL DETAILS
11580/1	(1) 100W Med.	5″	10″	6″	2 lbs.	
11581/2	(2) 100W Med.	13″	10″	6″	4 lbs.	
11582/3	(3) 100W Med.	21″	10″	6″	5 lbs.	
11583/4	(4) 100W Med.	29″	10″	6″	7 lbs.	

11593/4







66212-2









Lamp arm swivels to up or down position



Q U I N T O N PARLOR

Oiled Bronze finish with white hand-blown glass

ITEM NO.	BULB	W	Н	EXT.	WEIGHT	ADDITIONAL DETAILS
66211-1	(1) 60W Med.	5"	12″	7″	2 lbs.	Lamp arm swivels to up or down position
66212-2	(2) 60W Med.	13"	12"	9″	4 lbs.	Lamp arm swivels to up or down position
66213-3	(3) 60W Med.	20"	12″	9″	5 lbs.	Lamp arm swivels to up or down position
66214-4	(4) 60W Med.	29"	12"	9″	7 lbs.	Lamp arm swivels to up or down position
66221-1	(1) 75W Med.	11"	11″		3 lbs.	







S M I T H F I E L D

Brushed Nickel finish with opal white blown glass shades and brushed nickel banding

ITEM NO.	BULB	W	Н	EXT.	WEIGHT	ADDITIONAL DETAILS
11600/1	(1) 60W Med.	6″	12″	8″	3 lbs.	Shades included
11601/2	(2) 60W Med.	16″	13″	8″	4 lbs.	Shades included
11602/3	(3) 60W Med.	25″	13″	8″	7 lbs.	Shades included
11603/4	(4) 60W Med.	34″	13″	8″	8 lbs.	Shades included





PARK **RIDGE**

Polished Nickel finish with reeded opal white blown glass

ITEM NO.	BULB	W	Н	EXT.	WEIGHT	ADDITIONAL DETAILS
11640/1	(1) 60W Med.	5″	9″	8″	2 lbs.	
11641/2	(2) 60W Med.	11″	9″	8″	4 lbs.	Nether Content of State
11642/3	(3) 60W Med.	19″	9″	8″	5 lbs.	
11643/4	(4) 60W Med.	26″	9″	8″	7 lbs.	

PARK

Oil Rubbed Bronze finish with reeded light amber blown glass

ITEM NO.	BULB	W	н	EXT.	WEIGHT	ADDITIONAL DETAILS
11650/1	(1) 60W Med.	5″	9″	8″	2 lbs.	
11651/2	(2) 60W Med.	11″	9″	8″	4 lbs.	
11652/3	(3) 60W Med.	19″	9″	8″	5 lbs.	그 것은 남자 정신은 여기 것 것
11653/4	(4) 60W Med.	26″	9″	8″	7 lbs.	
11654/2	(2) 60W Med.	13"	11"		4 lbs.	

RIDGE





ERWICK В

Brushed Nickel finish with white glass

ITEM NO.	BULB	W	Н	EXT.	WEIGHT	ADDITIONAL DETAILS
11440/2	(2) 60W Med.	13"	5″	-	4 lbs.	Brushed Nickel finish, opal white glass
67020-1	(1) 100W Med.	7″	8″	9″	2 lbs.	
67021-2	(2) 100W Med.	17″	8″	9″	4 lbs.	
67022-3	(3) 100W Med.	27″	8″	9″	6 lbs.	







BERWICK

Polished Chrome finish with white glass

ITEM NO.	BULB	W	Н	EXT.	WEIGHT	ADDITIONAL DETAILS
20131/3	(3) 60W Med.	16"	6"	10-0	7 lbs.	Polished Chrome finish
67010-1	(1) 100W Med.	7″	8″	9″	2 lbs.	
67011-2	(2) 100W Med.	17″	8″	9″	4 lbs.	
67012-3	(3) 100W Med.	27″	8″	9″	6 lbs.	














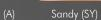
Espresso (ES) White Swirl (WS)







Autumn (A)






Sapphire (S)



Cocoa (C)



Canary (CN) Scarlet Red (SC) Creme (CR)



Gold Leaf (GLD) White (WHT)

Multi (M)

Copper (CPR)

Silver (SLV)











Aged Bronze bars shown with Espresso glass (ES)

ITEM NO.	BULB	W	Н	EXT.	WEIGHT	ADDITIONAL DETAILS
570/1B*	(1) 75W Med.	5″	10″	8″	2 lbs.	Aged Bronze finish
570/2B*	(2) 75W Med.	14″	7″	8″	4 lbs.	Aged Bronze finish
570/3B*	(3) 75W Med.	20″	7″	8″	5 lbs.	Aged Bronze finish
570/4B*	(4) 75W Med.	27″	7″	8″	8 lbs.	Aged Bronze finish

Due to its hand-made nature, each piece of blown glass will vary slightly in color and pattern.

* When ordering, please include glass color code after item number.





Satin Nickel bars shown with Snow White glass (SW)





Polished Chrome bars shown with Multi glass (M)

ITEM NO.	BULB	W	Н	EXT.	WEIGHT	ADDITIONAL DETAILS
570/1N*	(1) 75W Med.	5″	10″	8″	2 lbs.	Satin Nickel finish
570/2N*	(2) 75W Med.	14″	7″	8″	4 lbs.	Satin Nickel finish
570/3N*	(3) 75W Med.	20″	7″	8″	5 lbs.	Satin Nickel finish
570/4N*	(4) 75W Med.	27″	7″	8″	8 lbs.	Satin Nickel finish
570/1C*	(1) 75W Med.	5″	10″	8″	2 lbs.	Polished Chrome finish
570/2C*	(2) 75W Med.	14″	7″	8″	4 lbs.	Polished Chrome finish
570/3C*	(3) 75W Med.	20″	7″	8″	5 lbs.	Polished Chrome finish
570/4C*	(4) 75W Med.	27″	7″	8″	8 lbs.	Polished Chrome finish

**Satin Nickel finish coordinates with Brushed Nickel finish.





LINCOLN SQUARE

Polished Nickel finish with hand-cut crystal elements and crystalline glass

ITEM NO.	BULB	W	Н	EXT.	WEIGHT	ADDITIONAL DETAILS
11200/1	(1) 75W Med.	6″	10″	8″	2 lbs.	
11201/3	(3) 75W Med.	28″	9″	8″	8 lbs.	

REGENCY

ITEM NO.	BULB	W	Н	EXT.	WEIGHT	ADDITIONAL DETAILS
2150/1	(1) 75W Med.	6″	18″	7″	5 lbs.	
2151/2	(2) 75W Med.	20″	11″	8″	7 lbs.	
2152/3	(3) 75W Med.	30″	11″	8″	10 lbs.	
2153/4	(4) 75W Med.	39″	11″	8″	12 lbs.	
2156/2	(2) 60W Med.	16″	10″		9 lbs.	
2157/3	(3) 60W Med.	19″	20″		16 lbs.	



Burnt Bronze finish with weathered gold leaf accents and caramel amber glass

LED option LED option available. When ordering include -LED after item number.

www.elklighting.com * ELK 583



LAWRENCEVILLE

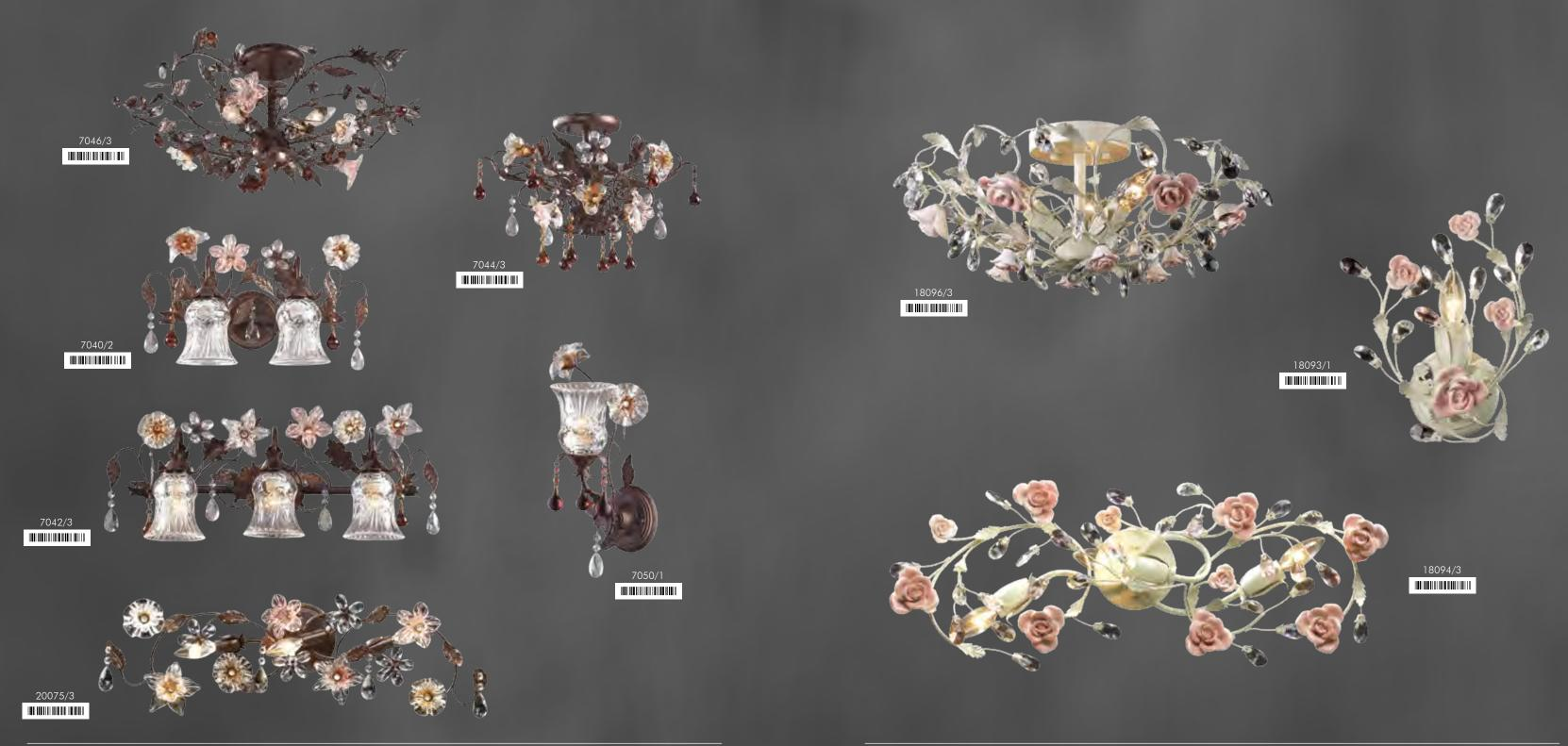
Mocha finish with antique amber glass

ITEM NO.	BULB	W	Н	EXT.	WEIGHT	ADDITIONAL DETAILS
9319/2	(2) 60W Med.	16″	9″	—	5 lbs.	
9320/1	(1) 75W Med.	6″	13″	7″	1 lb.	
9321/2	(2) 75W Med.	16″	10″	7″	3 lbs.	
9322/3	(3) 75W Med.	24″	10″	7″	6 lbs.	



Aged Silver finish with crystal accents and amber glass

ITEM NO.	BULB	W	Н	EXT.	WEIGHT	ADDITIONAL DETAILS
3820/2	(2) 60W Cand.	20″	11″	8″	5 lbs.	
3821/3	(3) 60W Cand.	30″	11″	8″	7 lbs.	
3822/4	(4) 60W Cand.	39″	11″	8″	10 lbs.	
3823/1	(1) 60W Cand.	5″	19″	8″	3 lbs.	
3825/3	(3) 60W Cand.	17″	14″	_	4 lbs.	



CRISTALL 0 R E F \mathbf{O}

Deep Rust finish with hand-blown glass florets and drops of amber and clear crystal

ITEM NO.	BULB	W	Н	EXT.	WEIGHT	ADDITIONAL DETAILS
7040/2	(2) 100W Med.	18″	11″	9″	7 lbs.	
7042/3	(3) 100W Med.	26″	11″	9″	10 lbs.	
7044/3	(3) 60W Cand.	19″	13″		8 lbs.	
7046/3	(3) 60W Cand.	27″	12″		7 lbs.	
7050/1	(1) 100W Med.	6″	14″	9″	3 lbs.	
20075/3	(3) 60W Cand.	30″	8″	6″	4 lbs.	Sect Assent Control Director

HERITAGE

Cream finish with porcelain pink roses and pink crystal

ITEM NO.	BULB	W	Н	EXT.	WEIGHT	ADDITIONAL DETAILS
18093/1	(1) 60W Cand.	7″	12″	6″	2 lbs.	
18094/3	(3) 60W Cand.	27″	11″	6″	4 lbs.	
18096/3	(3) 60W Cand.	17″	8″		6 lbs.	







MINIPENDANTS Stylish Task Oriented Lighting





HAMMERED GLASS *Bulb #1092 optional



10331/1HAQ Hammered Aqua



10331/1HRD Hammered Red





10243/1FC Frosted Clear **SYNTHESIS**



10243/1FSM

W	Н	MAX. H	WEIGHT	ADDITIONAL DETAILS
5″	8″	82″	2 lbs.	Includes 6 feet of clear cord, Satin Nickel finish
5″	8″	82″	2 lbs.	Includes 6 feet of clear cord, Satin Nickel finish
5″	8″	82″	2 lbs.	Includes 6 feet of clear cord, Satin Nickel finish
5″	10″	84″	2 lbs.	Includes 6 feet of cord, Oil Rubbed Bronze finish
5″	10″	84″	2 lbs.	Includes 6 feet of cord, Oil Rubbed Bronze finish
5″	10″	84″	2 lbs.	Includes 6 feet of cord, Oil Rubbed Bronze finish
5″	10″	84″	2 lbs.	Includes 6 feet of cord, Oil Rubbed Bronze finish
9″	5″	79″	2 lbs.	Includes 6 feet of cord, Oil Rubbed Bronze finish



Please see pages 622-627 for pendant hanging options.





















ITEM NO.	BULB	W	Н	MAX. H	WEIGHT	ADDITIONAL DETAILS
60052-1	(1) 60W Med.	6"	10"	84″	2 lbs.	Includes 6 feet of clear cord, Polished Chrome finish
60053-1	(1) 60W Med.	6"	11″	85″	2 lbs.	Includes 6 feet of clear cord, Polished Chrome finish
60054-1	(1) 60W Med.	5"	12"	86″	2 lbs.	Includes 6 feet of clear cord, Polished Chrome finish
60055-1	(1) 75W Med.	8"	16"	90″	3 lbs.	Includes 6 feet of clear cord, Polished Chrome finish
60056-1	(1) 60W Med. (included)	2"	3"	77″	1 lb.	Includes 6 feet of clear cord, Polished Chrome finish
60057-1	(1) 60W Med.	6"	9"	83″	2 lbs.	Includes 6 feet of clear cord, Polished Chrome finish
60064-1	(1) 60W Med.	5"	12"	86″	2 lbs.	Includes 6 feet of clear cord, Polished Chrome finish
60065-1	(1) 75W Med.	8"	16"	90″	3 lbs.	Includes 6 feet of clear cord, Polished Chrome finish

* Please see pages 622-627 for pendant hanging options. (Pendants shown here for example only)



MENLOW PARK *Bulb #1092 optional









ITEM NO.	BULB	W	Н	MAX. H	WEIGHT	ADDITIONAL DETAILS
60042-1	(1) 60W Med.	6"	10"	84″	2 lbs.	Includes 6 feet of brown cord, Oil Rubbed Bronze finish
60043-1	(1) 60W Med.	6"	11"	85″	2 lbs.	Includes 6 feet of brown cord, Oil Rubbed Bronze finish
60044-1	(1) 60W Med.	5"	12"	86″	2 lbs.	Includes 6 feet of brown cord, Oil Rubbed Bronze finish
60045-1	(1) 75W Med.	8"	16"	90″	3 lbs.	Includes 6 feet of brown cord, Oil Rubbed Bronze finish
60046-1	(1) 60W Med. (included)	2"	3"	77″	1 lb.	Includes 6 feet of brown cord, Oil Rubbed Bronze finish
60047-1	(1) 60W Med.	6"	9"	83″	2 lbs.	Includes 6 feet of brown cord, Oil Rubbed Bronze finish
60066-1	(1) 60W Med.	6"	10"	84"	2 lbs.	Includes 6 feet of brown cord, Oil Rubbed Bronze finish

Due to its hand-made nature, each piece of blown glass will vary slightly in color and pattern.

60046-1











10433/1 Amber Teak

6

ORBITAL *Bulb #1092 optional



10432/1 Amber Teak



10435/1 Clear



Clear

ORBITAL



SKYLAR





ITEM NO.	BULB	W	Н	MAX. H	WEIGHT	ADDITIONAL DETAILS
10422/1	(1) 60W Med.	10″	12″	86″	2 lbs.	Includes 6 feet of clear cord, Polished Chrome finish
10423/1	(1) 60W Med.	6″	10″	84″	3 lbs.	Includes 6 feet of clear cord, Polished Chrome finish
10424/1	(1) 60W Med.	8″	7″	81″	2 lbs.	Includes 6 feet of clear cord, Polished Chrome finish
10432/1	(1) 60W Med.	10″	12″	86″	2 lbs.	Includes 6 feet of brown cord, Oil Rubbed Bronze finish
10433/1	(1) 60W Med.	6″	10″	84″	3 lbs.	Includes 6 feet of brown cord, Oil Rubbed Bronze finish
10434/1	(1) 60W Med.	8″	7″	81″	2 lbs.	Includes 6 feet of brown cord, Oil Rubbed Bronze finish
17205/1	(1) 75W Med.	7"	16"	90"	4 lbs.	Bulb #1099 optional, Oil Rubbed Bronze finish
46005/1	(1) 60W Med.	5"	11"	85″	3 lbs.	Includes 6 feet of brown cord, Oil Rubbed Bronze finish

Due to its hand-made nature, each piece of blown glass will vary slightly in color and pattern.





10440/1

ITEM NO.	BULB	W	Н	MAX. H	WEIGHT	ADDITIONAL DETAILS
10435/1	(1) 60W Med.	10″	9″	83″	4 lbs.	Includes 6 feet of brown cord, Oil Rubbed Bronze finish
10436/1	(1) 60W Med.	10″	9″	55″	4 lbs.	Includes 18″of chain, 2 feet rope, Oil Rubbed Bronze finish
10437/1	(1) 60W Med.	5″	9″	83″	2 lbs.	Includes 6 feet of brown cord, Oil Rubbed Bronze finish
10438/1	(1) 60W Med.	7″	12″	56″	3 lbs.	Includes 18" of chain, 2 feet rope, Oil Rubbed Bronze finish
10440/1	(1) 60W Med.	9″	8″	82″	2 lbs.	Includes 6 feet of clear cord, Polished Chrome finish
10441/1	(1) 60W Med.	6″	10″	84″	3 lbs.	Includes 6 feet of clear cord, Polished Chrome finish
10450/1	(1) 60W Med.	9″	8″	82″	2 lbs.	Includes 6 feet of brown cord, Oil Rubbed Bronze finish
10451/1	(1) 60W Med.	6″	10″	84″	3 lbs.	Includes 6 feet of brown cord, Oil Rubbed Bronze finish

* Please see pages 622-627 for pendant hanging options. (Pendants shown here for example only) 🌇 📗





10436/1 Rustic Mercury

10437/1 Clear Sugar

HAND FORMED GLASS

10438/1 Spotted Mercury





10450/1 Amber Teak

GEOMETRICS *Bulb #1092 optional



10451/1

Amber Teak



46014/1





46018/1







46000/1

DARIEN



DANICA



Due to its hand-made nature, each piece of blown glass will vary slightly in color and pattern.



31080/1AMB Amber

ITEM NO.	BULB
31080/1AMB	(1) 100W Med.
31080/1CLR	(1) 100W Med.
31080/1GRN	(1) 100W Med.
46000/1	(1) 60W Med.
46010/1	(1) 60W Med.
46170/1	(1) 60W Med.
46171/1	(1) 60W Med.
46172/1	(1) 60W Med.

Please see pages 622-627 for pendant hanging options. (Pendants shown here for example only) 👔



46171/1



46170/1 **DUNCAN** *Bulb #1092 optional





VIVA



W	Н	MAX. H	WEIGHT	ADDITIONAL DETAILS
7″	7″	81″	2 lbs	Includes 6 feet of clear cord, Polished Chrome finish
7″	7″	81″	2 lbs	Includes 6 feet of clear cord, Polished Chrome finish
7″	7″	81″	2 lbs	Includes 6 feet of clear cord, Polished Chrome finish
6″	7″	81″	1 lb.	Includes 6 feet of brown cord, Oiled Bronze finish
6″	7″	81″	1 lb.	Includes 6 feet of clear cord, Polished Chrome finish
6″	11″	84″	2 lbs.	Includes 6 feet of brown cord, Antique Gold Leaf finish
6″	11″	84″	2 lbs.	Includes 6 feet of clear cord, Polished Chrome finish
6″	11″	84″	2 lbs.	Includes 6 feet of brown cord, Oil Rubbed Bronze finish





85″ 4 lbs. Includes 6 feet of clear cord, Polished Chrome finish

83″

85″

2 lbs.

4 lbs.

Due to its hand-made nature, each piece of blown glass will vary slightly in color and pattern.

Includes 6 feet of brown cord, Oil Rubbed Bronze finish

Includes 6 feet of clear cord, Polished Chrome finish

(1) 60W Med.

(1) 100W Med.

(1) 100W Med.

10474/1

31380/1CMP

31380/1SMK

LED option LED option available. When ordering include -LED after item number.

Please see pages 622-627 for pendant hanging options. (Pendants shown here for example only)

(1) 40W G9 (included)

(1) 40W G9 (included)

46161/1

46162/1



10240/1CHR Chrome

CASSANDRA

10240/1WH



46162/1

CARVED GLASS

W	Н	MAX. H	WEIGHT	ADDITIONAL DETAILS
8″	9″	83″	3 lbs.	Includes 6 feet of clear cord, Polished Chrome finish
8″	9″	83″	3 lbs.	Includes 6 feet of clear cord, Polished Chrome finish
3″	5″	79″	2 lbs.	Includes 6 feet of clear cord, Satin Nickel finish
4″	8″	82″	1 lb.	Includes 6 feet of clear cord, Satin Nickel finish
6"	10"	84"	2 lbs.	Includes 6 feet of clear cord, Polished Chrome finish
4″	6″	80″	2 lbs.	Includes 6 feet of clear cord, Brushed Nickel finish
4″	6″	80″	2 lbs.	Includes 6 feet of brown cord, Oil Rubbed Bronze finish







for pendant hanging options. (Pendants shown here for example only)





31539/1CG Cream/Green

SURREAL

31615/1

CANYON

31495/1

HORIZON

W	Н	MAX. H	WEIGHT	ADDITIONAL DETAILS
5″	9″	83″	3 lbs.	Includes 6 feet of clear cord, Polished Chrome finish
6″	7″	81″	3 lbs.	Includes 6 feet of clear cord, Satin Nickel finish
6″	7″	81″	3 lbs.	Includes 6 feet of clear cord, Satin Nickel finish
5″	10″	83″	2 lbs.	Includes 6 feet of clear cord, Satin Nickel finish
5″	8″	82″	3 lbs.	Includes 6 feet of clear cord, Satin Nickel finish
5″	9″	83″	2 lbs.	Includes 6 feet of clear cord, Satin Nickel finish
6″	9″	81″	3 lbs.	Includes 6 feet of clear cord, Satin Nickel finish
6″	9″	81″	3 lbs.	Includes 6 feet of clear cord, Satin Nickel finish







Satin Nickel finish

Oil Rubbed Bronze finish

2 lbs.

2 lbs.

LED option LED option available. When ordering include -LED after item number.

(1) 60W Cand.

(1) 60W Cand.

10467/1WH

10477/1

Please see pages 622-627 for pendant hanging options. (Pendants shown here for example only)

(1) 60W Med.

(1) 60W Med.

10466/1

10476/1



10476/1

10143/1PB Pebbled Blue

10143/1PW Pebbled Gray-White

CIRA

W	Н	MAX. H	WEIGHT	ADDITIONAL DETAILS
4″	13″	87″	3 lbs.	Includes 6 feet of clear cord, Satin Nickel finish
4″	13″	87″	3 lbs.	Includes 6 feet of clear cord, Satin Nickel finish
6″	6″	80″	2 lbs.	Includes 6 feet of clear cord, Satin Nickel finish
6″	6″	80″	2 lbs.	Includes 6 feet of clear cord, Satin Nickel finish
4″	8″	82″	2 lbs.	Includes 6 feet of clear cord, Satin Nickel finish
4″	8″	82″	4 lbs.	Includes 6 feet of clear cord, Satin Nickel finish
5″	9″	83″	2 lbs.	Includes 6 feet of clear cord, Satin Nickel finish
5″	7″	81″	1 lb.	Includes 6 feet of clear cord, Satin Nickel finish
5″	7″	81″	1 lb.	Includes 6 feet of clear cord, Satin Nickel finish

Frank.

asesses of a t



LED option LED option available. When ordering include -LED after item number.

for pendant hanging options. (Pendants shown here for example only)

* Please see pages 622-627











10415/1 Multi Bunched Shells

SHELLS



10414/1 Ribbed Shells





10465/1BRF

10465/1SVF

FISSURE




20000/1

SEASHORE Hand-Painted



10416/1 Multi Bunched Shells

Multi



GLASS MOSAIC

ITEM NO.	BULB	W	Н	MAX. H	WEIGHT	ADDITIONAL DETAILS
10412/1	(1) 60W Med.	5″	7″	81″	2 lbs.	Includes 6 feet of clear cord, Satin Nickel finish
10414/1	(1) 60W Med.	6″	8″	82″	3 lbs.	Includes 6 feet of clear cord, Satin Nickel finish
10415/1	(1) 60W Med.	6″	8″	82″	3 lbs.	Includes 6 feet of clear cord, Satin Nickel finish
10416/1	(1) 60W Med.	6"	8″	82"	3 lbs.	Includes 6 feet of white cord, Matte White finish
10419/1	(1) 60W Med.	5″	7″	81″	3 lbs.	Includes 6 feet of clear cord, Polished Chrome finish
10429/1	(1) 60W Med.	5″	7″	81″	3 lbs.	Includes 6 feet of clear cord, Polished Chrome finish
20000/1	(1) 100W Med.	7″	10″	84″	3 lbs.	Includes 6 feet of clear cord, Satin Nickel finish

Due to its hand-made nature, each piece of blown glass will vary slightly in color and pattern.





Ruby



ITEM NO.	BULB
546-1RBY-CRC	(1) 100W Med.
546-1SLV-CRC	(1) 100W Med.
546-1SLVM-CRC	(1) 100W Med.
10144/1FS	(1) 100W Med.
10208/1CLD	(1) 100W Med.
10208/1SLV	(1) 100W Med.
10208/1WN	(1) 100W Med.
10465/1BRF	(1) 60W Med.
10465/1SVF	(1) 60W Med.

* Please see pages 622-627 for pendant hanging options. (Pendants shown here for example only) 👔



W	Н	MAX. H	WEIGHT	ADDITIONAL DETAILS
6″	13″	87″	4 lbs.	Includes 6 feet of clear cord, Satin Nickel finish
6″	13″	87″	4 lbs.	Includes 6 feet of clear cord, Satin Nickel finish
6″	13″	87″	4 lbs.	Includes 6 feet of clear cord, Satin Nickel finish
7″	7″	81″	3 lbs.	Includes 6 feet of black cord, Oil Rubbed Bronze finish
5″	7″	81″	2 lbs.	Includes 6 feet of clear cord, Satin Nickel finish
5″	7″	81″	2 lbs.	Includes 6 feet of clear cord, Satin Nickel finish
5″	7″	81″	2 lbs.	Includes 6 feet of clear cord, Satin Nickel finish
5″	7″	81″	1 lb.	Includes 6 feet of clear cord, Satin Nickel finish
5″	7″	81″	1 lb.	Includes 6 feet of clear cord, Satin Nickel finish



IEM NO.	BOLB	VV	H	MAX. H	WEIGHT	ADDITIONAL DETAILS
10220/1EMB	(1) 100W Med.	5″	8″	82″	2 lbs.	Includes 6 feet of clear cord, Satin Nickel finish
10220/1FBR	(1) 100W Med.	5″	8″	82″	2 lbs.	Includes 6 feet of clear cord, Satin Nickel finish
10220/1SUN	(1) 100W Med.	5″	8″	82″	2 lbs.	Includes 6 feet of clear cord, Satin Nickel finish
10253/BC	(1) 60W Med.	5″	9″	83″	2 lbs.	Includes 6 feet of clear cord, Satin Nickel finish
10253/CL	(1) 60W Med.	5″	9″	83″	2 lbs.	Includes 6 feet of clear cord, Polished Chrome finish
10255/1	(1) 60W Med.	5″	7″	81″	1 lb.	Includes 6 feet of clear cord, Satin Nickel finish
10256/1	(1) 60W Med.	5″	7″	81″	1 lb.	Includes 6 feet of clear cord, Satin Nickel finish
31147/1	(1) 100W Med.	4″	8″	82″	3 lbs.	Includes 6 feet of clear cord, Satin Nickel finish



* Please see pages 622-627 for pendant hanging options. (Pendants shown here for example only) 👔

(1) 60W Med.

(1) 60W Med.

(1) 100W Med.

10460/1CS

10460/1LS 10460/1SF

31138/1

31538/1



10460/1LS

ABSTRACTIONS

GEOLOGIC

W	Н	MAX. H	WEIGHT	ADDITIONAL DETAILS
6″	10″	84″	3 lbs.	Includes 6 feet of clear cord, Satin Nickel finish
5″	10″	84″	2 lbs.	Includes 6 feet of clear cord, Satin Nickel finish
5″	7″	81″	1 lb.	Includes 6 feet of clear cord, Satin Nickel finish
5″	7″	81″	1 lb.	Includes 6 feet of clear cord, Satin Nickel finish
5″	7″	81″	1 lb.	Includes 6 feet of clear cord, Satin Nickel finish
5″	11″	85″	2 lbs.	Includes 6 feet of clear cord, Satin Nickel finish
7″	10″	84″	3 lbs.	Includes 6 feet of clear cord, Satin Nickel finish
6″	10″	84″	2 lbs.	Includes 6 feet of clear cord, Satin Nickel finish





LED option LED option available. When ordering include -LED after item number.







31133/1ASH Ashflow

FORMATIONS



10089/1EVG Evergreen



31133/1PLN

10089/1RV Rainbow

MINI VORTEX

W	Н	MAX. H	WEIGHT	ADDITIONAL DETAILS
5″	11″	85″	3 lbs.	Includes 6 feet of clear cord, Satin Nickel finish
5″	11″	85″	2 lbs.	Includes 6 feet of clear cord, Satin Nickel finish
5″	11″	85″	2 lbs.	Includes 6 feet of clear cord, Satin Nickel finish
5″	12″	86″	4 lbs.	Includes 6 feet of clear cord, Satin Nickel finish
4″	7″	81″	2 lbs.	Includes 6 feet of clear cord, Satin Nickel finish
4″	7″	81″	2 lbs.	Includes 6 feet of clear cord, Satin Nickel finish
5″	9″	83″	2 lbs.	Includes 6 feet of clear cord, Satin Nickel finish
5″	9″	83″	2 lbs.	Includes 6 feet of clear cord, Satin Nickel finish



* Please see pages 622-627

for pendant hanging options. (Pendants shown here for example only)









522-1SC



CILINDRO

Scarlet

MULINELLO



Multi



White Swirl

MAX. H WEIGHT ADDITIONAL DETAILS Includes 6 feet of clear cord, Satin Nickel finish 3 lbs. Includes 6 feet of clear cord, Satin Nickel finish 3 lbs. Includes 6 feet of clear cord, Satin Nickel finish Includes 6 feet of clear cord, Satin Nickel finish 3 lbs. 85″ 3 lbs. Includes 6 feet of clear cord, Satin Nickel finish 86″ 3 lbs. Includes 6 feet of clear cord, Satin Nickel finish 86″ 3 lbs. Includes 6 feet of clear cord, Satin Nickel finish 4″ 86″ 3 lbs. Includes 6 feet of clear cord, Satin Nickel finish 12″ 86″ 3 lbs. Includes 6 feet of clear cord, Satin Nickel finish



416-1CN



















ARCO BALENO

416-1SC Scarlet



ITEM NO.	BULB	W	Н	MAX. H	WEIGHT	ADDITIONAL DETAILS
416-1C	(1) 100W Med.	5″	8″	82″	2 lbs.	Includes 6 feet of clear cord, Satin Nickel finish
416-1CN	(1) 100W Med.	5″	8″	82″	2 lbs.	Includes 6 feet of clear cord, Satin Nickel finish
416-1M	(1) 100W Med.	5″	8″	82″	2 lbs.	Includes 6 feet of clear cord, Satin Nickel finish
416-15	(1) 100W Med.	5″	8″	82″	2 lbs.	Includes 6 feet of clear cord, Satin Nickel finish
416-1SC	(1) 100W Med.	5″	8″	82″	2 lbs.	Includes 6 feet of clear cord, Satin Nickel finish
416-1WS	(1) 100W Med.	5″	8″	82″	2 lbs.	Includes 6 feet of clear cord, Satin Nickel finish



[•] Please see pages 622-627 for pendant hanging options. (Pendants shown here for example only) 🕻





Snow White



110-1FR Fire Red



110-1MT Mountain



110-1WH Simple White



110-1BL Starburst Blue

MILAN



110-1YW Yellow Blaze

W	Н	MAX. H	WEIGHT	ADDITIONAL DETAILS
3″	7″	81″	2 lbs.	Includes 6 feet of clear cord, Satin Nickel finish
3″	7″	81″	2 lbs.	Includes 6 feet of clear cord, Satin Nickel finish
3″	7″	81″	2 lbs.	Includes 6 feet of clear cord, Satin Nickel finish
3″	7″	81″	2 lbs.	Includes 6 feet of clear cord, Satin Nickel finish
3″	7″	81″	2 lbs.	Includes 6 feet of clear cord, Satin Nickel finish
3″	7″	81″	2 lbs.	Includes 6 feet of clear cord, Satin Nickel finish
3″	7″	81″	2 lbs.	Includes 6 feet of clear cord, Satin Nickel finish





406-1FR Fire Red



406-1ES Espresso



406-1MT Mountain



406-1WH Simple White





502-1ES Espresso

Fire Red

502-1FR



406-1SW Snow White



406-1BL Starburst Blue



406-1YW Yellow Blaze

ITEM NO.	BULB	W	Н	MAX. H	WEIGHT	ADDITIONAL DETAILS
406-1BL	(1) 100W Med.	5″	7″	81″	3 lbs.	Includes 6 feet of black cord, Oil Rubbed Bronze finish
406-1ES	(1) 100W Med.	5″	7″	81″	3 lbs.	Includes 6 feet of black cord, Oil Rubbed Bronze finish
406-1FR	(1) 100W Med.	5″	7″	81″	3 lbs.	Includes 6 feet of black cord, Oil Rubbed Bronze finish
406-1MT	(1) 100W Med.	5″	7″	81″	3 lbs.	Includes 6 feet of black cord, Oil Rubbed Bronze finish
406-1SW	(1) 100W Med.	5″	7″	81″	3 lbs.	Includes 6 feet of black cord, Oil Rubbed Bronze finish
406-1WH	(1) 100W Med.	5″	7″	81″	3 lbs.	Includes 6 feet of black cord, Oil Rubbed Bronze finish
406-1YW	(1) 100W Med.	5″	7″	81″	3 lbs.	Includes 6 feet of black cord, Oil Rubbed Bronze finish

Due to its hand-made nature, each piece of blown glass will vary slightly in color and pattern.





ITEM NO.	BULB
501-1ES	(1) 60W Cand.
501-1FR	(1) 60W Cand.
501-1SW	(1) 60W Cand.
502-1BL	(1) 100W Med.
502-1ES	(1) 100W Med.
502-1FR	(1) 100W Med.
502-1SW	(1) 100W Med.
502-1YW	(1) 100W Med.

* Please see pages 622-627 for pendant hanging options. (Pendants shown here for example only)



502-1SW Snow White

VERONA



502-1BL Starburst Blue



502-1YW Yellow Blaze



501-1FR Fire Red

LUNGO

Total and

الفيفيفي الملط الم



501-1SW Snow White

W	Н	MAX. H	WEIGHT	ADDITIONAL DETAILS
3″	13″	87″	2 lbs.	Includes 6 feet of clear cord, Satin Nickel finish
3″	13″	87″	2 lbs.	Includes 6 feet of clear cord, Satin Nickel finish
3″	13″	87″	2 lbs.	Includes 6 feet of clear cord, Satin Nickel finish
5″	12″	86″	3 lbs.	Includes 6 feet of clear cord, Satin Nickel finish
5″	12″	86″	3 lbs.	Includes 6 feet of clear cord, Satin Nickel finish
5″	12″	86″	3 lbs.	Includes 6 feet of clear cord, Satin Nickel finish
5″	12″	86″	3 lbs.	Includes 6 feet of clear cord, Satin Nickel finish
5″	12″	86″	3 lbs.	Includes 6 feet of clear cord, Satin Nickel finish



Espresso



101-1FR Fire Red



MELA

101-1MT Mountain



101-1SW Snow White



10455/1





Starburst Blue

Yellow Blaze

MELA







MELONY

ITEM NO.	BULB	W	Н	MAX. H	WEIGHT	ADDITIONAL DETAILS
101-1BL	(1) 60W Med.	6″	6″	80″	1 lb.	Includes 6 feet of clear cord, Satin Nickel finish
101-1ES	(1) 60W Med.	6″	6″	80″	1 lb.	Includes 6 feet of clear cord, Satin Nickel finish
101-1FR	(1) 60W Med.	6″	6″	80″	1 lb.	Includes 6 feet of clear cord, Satin Nickel finish
101-1MT	(1) 60W Med.	6″	6″	80″	1 lb.	Includes 6 feet of clear cord, Satin Nickel finish
101-1SW	(1) 60W Med.	6″	6″	80″	1 lb.	Includes 6 feet of clear cord, Satin Nickel finish
101-1YW	(1) 60W Med.	6″	6″	80″	1 lb.	Includes 6 feet of clear cord, Satin Nickel finish
10421/1JD	(1) 40W G9 (included)	4″	5″	79″	2 lbs.	Includes 6 feet of clear cord, Satin Nickel finish
10421/1TS	(1) 40W G9 (included)	4″	5″	79″	2 lbs.	Includes 6 feet of clear cord. Satin Nickel finish

Due to its hand-made nature, each piece of blown glass will vary slightly in color and pattern.





ITEM NO.	BULB
10341/1	(1) 40W G9 (included)
10342/1	(1) 40W G9 (included)
10343/1	(1) 60W Med.
10455/1	(1) 40W G9 (included)
10456/1	(1) 40W G9 (included)
10457/1	(1) 40W G9 (included)
10458/1	(1) 60W Cand.

* Please see pages 622-627 for pendant hanging options. (Pendants shown here for example only)

10457/1









10343/1

10342/1

KERSEY

W	Н	MAX. H	WEIGHT	ADDITIONAL DETAILS
5"	6"	80"	2 lbs.	Includes 6 feet of clear cord, Satin Nickel finish
5"	6"	80"	2 lbs.	Includes 6 feet of clear cord, Satin Nickel finish
4"	8"	82"	2 lbs.	Includes 6 feet of clear cord, Satin Nickel finish
5″	6″	80″	2 lbs.	Includes 6 feet of clear cord, Satin Nickel finish
5″	6″	80″	2 lbs.	Includes 6 feet of clear cord, Satin Nickel finish
4″	7″	81″	2 lbs.	Includes 6 feet of clear cord, Satin Nickel finish
4″	8″	82″	2 lbs.	Includes 6 feet of clear cord, Satin Nickel finish









CYNTHIA







SPUN ALUMINUM





17165/1 LED ALEA



46180/1





46182/1

WATERCUBE Bulb #1092 optional (1) 6", (1) 12" & (1) 18" extension rods w/hang straight included

ITEM NO.	BULB	W	Н	MAX. H	WEIGHT	ADDITIONAL DETAILS
17165/1	(1) 5W-600 Lumen LED (included)	3"	5"	79"	2 lbs.	3200K, 80 CRI, Polished Chrome finish
31486/1	(1) 60W Cand.	3"	8"	82"	2 lbs.	Includes 6 feet of clear cord, Polished Chrome finish
31487/1	(1) 60W Cand.	3"	8"	82"	2 lbs.	Includes 6 feet of clear cord, Polished Chrome finish
31488/1	(1) 60W Cand.	4"	8"	82"	3 lbs.	Includes 6 feet of clear cord, Polished Chrome finish
31489/1	(1) 60W Cand.	5"	8"	82"	3 lbs.	Includes 6 feet of clear cord, Polished Chrome finish
46180/1	(1) 60W Med.	5"	8"	46"	2 lbs.	Antique Gold Leaf finish, clear glass
46181/1	(1) 60W Med.	5"	8"	46"	2 lbs.	Polished Chrome finish, clear glass
46182/1	(1) 60W Med.	5"	8"	46"	2 lbs.	Oil Rubbed Bronze finish, teak glass

Due to its hand-made nature, each piece of blown glass will vary slightly in color and pattern.



202020

ITEM NO.	BULB
17042/1ALM	(1) 60W Cand.
17170/1	(1) 5W-700 Lumen LED (included)
17190/1	(1) 100W Med.
17195/1	(1) 75W Med.
17196/1	(1) 75W Med.
17200/1	(1) 75W Med.
17210/1	(1) 75W Med.
17220/1	(1) 75W Med.
20064/1	(1) 100W Med.

for pendant hanging options. (Pendants shown here for example only) **LED** option LED option available. When ordering include -LED after item number.

Z

PENDANT OPTIONS

3 LIGHT TRIANGULAR

When ordering triangular pan only, use item number below. When ordering with pendants, use item number of single pendant + /3 (for 3 light pan) + color code of glass (if applicable). See item numbers of 3 light pendants on this page as examples.







ITEM NO.	W	WEIGHT	ADDITIONAL DETAILS
3T-CHR	10″	1 lb.	Polished Chrome finish
3T-OB	10″	1 lb.	Oiled Bronze finish
3T-SN	10″	1 lb.	Satin Nickel finish



When ordering linear bar only, use item number below. When ordering with pendants, use item number of single pendant + /3L (for 3 light linear bar) + color code of glass (if applicable). See item numbers of 3 light linear pendants on this page as examples.





3L-CHR 3L-OB 3L-SN



31078/3L






W	WEIGHT	ADDITIONAL DETAILS
36″	2 lbs.	Polished Chrome finish
36″	2 lbs.	Oiled Bronze finish
36″	2 lbs.	Satin Nickel finish



6 LIGHT RECTANGULAR

When ordering pan only, use item number below. When ordering with pendants, use item number of single pendant + /6rc (for 6 light rectangular pan) + color code of glass (if applicable) See item numbers of 6 light pendants on this page as examples.



ITEM NO.	W	WEIGHT	ADDITIONAL DETAILS
6RC-CHR	30″x9″	2 lbs.	Polished Chrome finish
6RC-OB	30″x9″	2 lbs.	Oiled Bronze finish
6RC-SN	30″x9″	2 lbs.	Satin Nickel finish

6 LIGHT H BAR

When ordering H bar only, use item number below. When ordering with pendants, See item numbers of 6 light pendants on this page as examples.





ROD KIT

When ordering, use rod kit item number only found below. Order single pendant separately.









ITEM NO.	W	WEIG
ROD KIT-CHR		1 lb
ROD KIT-OB		1 lb
ROD KIT-SN		1 lb

- use item number of single pendant + /6 (for 6 light H bar) + color code of glass (if applicable).
- Note: This item does not come in Polished Chrome, but Satin Nickel can be used to coordinate with Chrome hardware pendants.



6 LIGHT ROUND

When ordering pan only, use item number below. When ordering with pendants, use item number of single pendant + /6r (for 6 light round pan) + color code of glass (if applicable) See item numbers of 6 light pendants on this page as examples.









181





When ordering pan only, use item number below. When ordering with pendants, use item number of single pendant + /8r (for 8 light round pan) + color code of glass (if applicable). See item numbers of 8 light pendants on this page as examples.



ITEM NO.
8R-CHR
8R-OB
8R-SN















W	WEIGHT	ADDITIONAL DETAILS
18″	4 lbs.	Polished Chrome finish
18″	4 lbs.	Oiled Bronze finish
18″	4 lbs.	Satin Nickel finish









57080/1







57040/1











66870/1





GHT	ADDITIONAL DETAILS
os.	(1) 6", (1) 12" & (1) 18" extension rods w/hang straight included
os.	Bulb #1102 optional
os.	Bulb #1102 optional
os.	Polished Nickel finish
os.	Gloss White Shade, Polished Nickel finish
os.	Brushed Nickel finish
os.	Oil Rubbed Bronze finish
os.	Weathered Zinc Shade, Polished Nickel finish
os.	Brushed Nickel finish
os.	Oil Rubbed Bronze finish
os.	Gloss White Shade, Polished Chrome finish
os.	Bulb #1099 optional



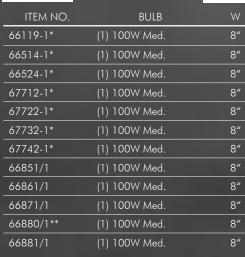












* 1-6" and 2-12" extension rods with hang straight included ** (1) 6", (1) 12" & (1) 18" extension rods w/hang straight included



12"

39-71"

5 lbs.

Weathered Zinc shade, Polished Nickel finish







66761-1































66781-1



















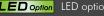


ITEM NO.		BULB	
31510/1	(1)	60W Med.	
55011/1	(1)	100W Med.	
55021/1	(1)	100W Med.	
55031/1	(1)	100W Med.	
55041/1	(1)	100W Med.	
66151-1*	(1)	100W Med.	
66161-1*	(1)	100W Med.	
66171-1*	(1)	100W Med.	
66181-1*	(1)	100W Med.	
66422-1*	(1)	100W Med.	
66432-1*	(1)	100W Med.	
66442-1*	(1)	100W Med.	
66671-1*	(1)	100W Med.	
* 1-6" and 2-12"	extension	rods with hana	straiaht inclu

630 ♦ ELK www.elklighting.com

LED option LED option available. When ordering include -LED after item number.

* 1-6" and 2-12" extension rods with hang straight included



5"

43″ 4 lbs. Oiled Bronze finish with White Glass



67042/1 (1) 60W Med.

(1) 60W Med.

(1) 60W Med.

(1) 60W Med.

(1) 100W Med.

(1) 100W Med.

(1) 100W Med.

(1) 60W Med.

(1) 60W Med.

(1) 60W Med.

LED option LED option available. When ordering include -LED after item number.



ncluded ** 1-6" and 2-12" extension rods with hang straight included

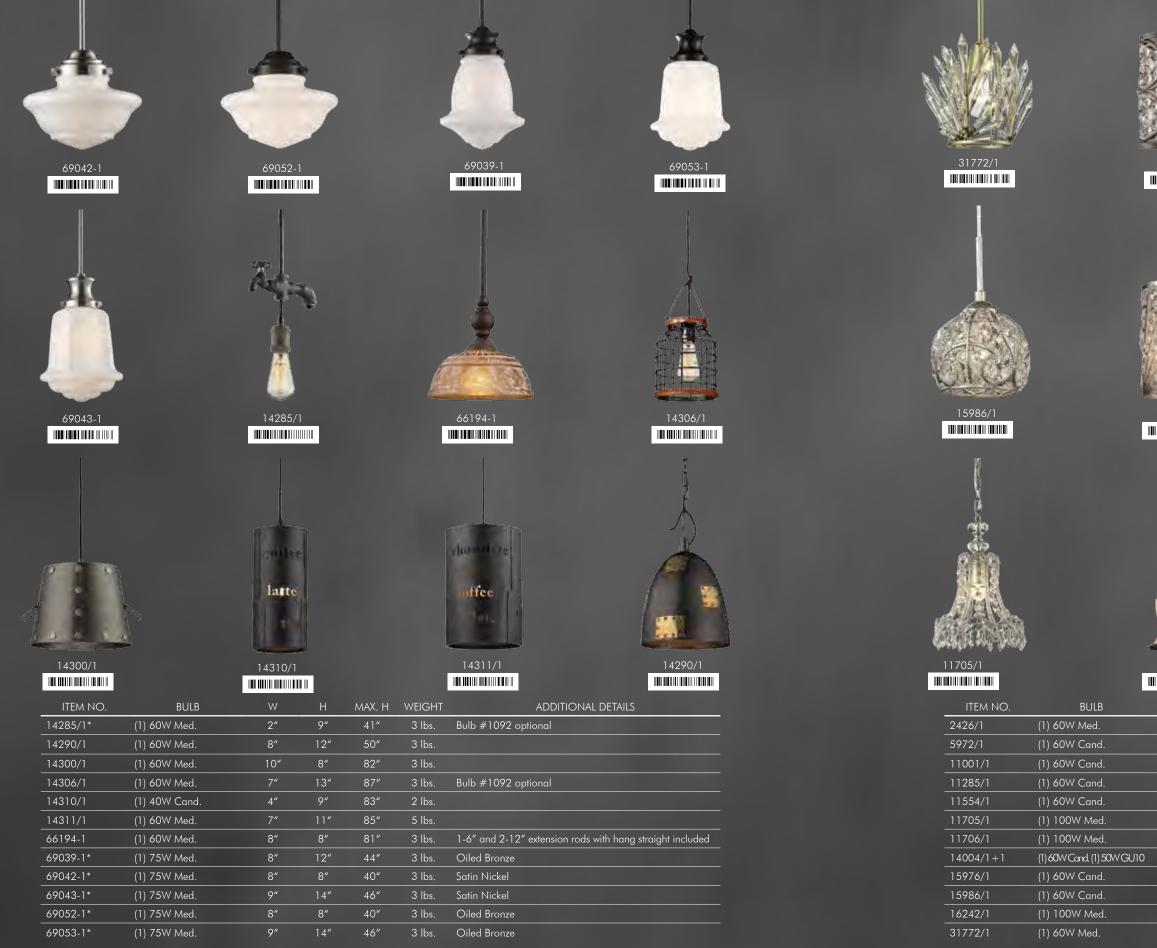
www.elklighting.com * ELK 633

INI PENDANT



* 1-6" and 2-12" extension rods with hang straight included





*1-6" and 2-12" extension rods with hang straight included









078-TB-09



078-TB-04



078-TB-10

Tiffany Bronze Finish Size: W: 6" H: 24" Max Height: 62" 18" Stem 36" Chain Lamp: (1) 75W Med. Weight: 5 lbs.



S H A D E S

X - N - <u>M A T C H</u>

Due to its hand-made nature, each piece of tiffany glass will vary slightly in color and pattern.

LED option LED option available. When ordering include -LED after item number.

078-TB-21





52″

3 lbs.

8"

(1) 6" & (2) 12" extension rods w/hang straight included





70046-1



46200/1





31554/1





















31340/1BW







ITEM NO.	BULB
1474/1	(1) 40W G9 (included)
1474/1CAR	(1) 40W G9 (included)
1474/1CRW	(1) 40W G9 (included)
1474/1JAS	(1) 40W G9 (included)
1474/1MAR	(1) 40W G9 (included)
10073/1	(1) 60W Med.
31340/1BW	(1) 50W GU10 (included)
31340/1DW	(1) 50W GU10 (included)
31340/1MO	(1) 50W GU10 (included)
31340/1OB	(1) 50W GU10 (included)
31340/1SN	(1) 50W GU10 (included)
72021-1	(1) 60W Med.

642 ⊕ ELK www.elklighting.com













31073/1



53000/1



5123/1

2997/1A

10172/1

19031/1

19061/1

31037/1

31045/1

31073/1

31102/1

53000/1



(1) 60W Med.

(1) 60W Cand.

(1) 60W Cand.

(1) 60W Med.

(1) 100W Med. (1) 100W Med.

(1) 60W Med.





10"

8"

8"



11″

8"

13"

13"

8"

82"





		5137/1 5123/1
MAX. H	WEIGHT	ADDITIONAL DETAILS
85"	2 lbs.	White finish, includes 6 feet of clear cord
83"	3 lbs.	Satin Nickel finish, includes 6 feet of clear cord
80"	2 lbs.	Includes 6 feet of clear cord
40"	4 lbs.	(1) 6" & (2) 12" extension rods w/ hang straight included
81"	2 lbs.	White Sawgrass, Includes 6 feet of clear cord
81"	2 lbs.	Bamboo Stems, Includes 6 feet of clear cord
87"	2 lbs.	Includes 6 feet of clear cord
87"	2 lbs.	Includes 6 feet of clear cord
87"	2 lbs.	Includes 6 feet of cord
87"	2 lbs.	Includes 6 feet of cord
38"	4 lbs.	(1) 6" & (2) 12" extension rods w/ hang straight included

Includes 6 feet of clear cord

(1) 6" & (2) 12" extension rods w/ hang straight included



ITEM NO.	BULB
LA100	

R	Ε	С

5 lbs.

1 lb.

Adapter screws into a medium base recessed socket, making it ready to install a light fixture (up to 5 lbs.) in less than five minutes.

- •No assembly required
- •No need for an electrician
- •No costly & messy construction
- •No painting or finish work
- •Best of all, NO HASSLE

It's as simple as 1,2,3





W	Н	EXT.	WEIGHT	ADDITIONAL DETAILS
8″	-		1 lb.	White finish

ESSED LIGHTING CONVERSION KIT



SWINGARMS







66826-1

ITEM NO.	BULB	W	Н	EXT.	WEIGHT	ADDITIONAL DETAILS	ITEM NO.	BULB
31332/1	(1) 100W Med.	10"	16"	27"	4 lbs.	Comes w/cord cover that can be removed for direct wiring into junction box. Polished Nickel finish	 66815-1	(1) 100W Med.
31477/1	(1) 100W Med.	12"	20"	12-25"	3 lbs.	Comes w/cord cover and plug that can be removed for direct wiring into junction box. Polished Nickel finish	 66816-1	(1) 60W Med.
63050-1	(1) 100W Med.	11"	15"	12-26"	4 lbs.	Shade included, Comes w/cord cover and plug that can be re- moved for direct wiring into junction box. Silvered Graphite finish	 66825-1	(1) 100W Med.
63060-1	(1) 100W Med.	11"	15"	12-26"	4 lbs.	Shade included, Comes w/cord cover and plug that can be removed for direct wiring into junction box. Aged Bronze finish	 66826-1	(1) 60W Med.

63050-1

63060-1





W	Н	EXT.	WEIGHT	ADDITIONAL DETAILS
7"	18"	33"	5 lbs.	Comes w/cord cover that can be removed for direct wiring into junction box. Weathered Zinc finish
9"	18"	34"	5 lbs.	Comes w/cord cover that can be removed for direct wiring into junction box. Oiled Bronze finish
7"	18″	33"	5 lbs.	Comes w/cord cover that can be removed for direct wiring into junction box. Oiled Bronze finish
9"	18"	34"	5 lbs.	Comes w/cord cover that can be removed for direct wiring into junction box. Weathered Zinc finish











17016/1

17027/1 17047/1

ITEM NO.	BULB	W	Н	EXT.	WEIGHT	ADDITIONAL DETAILS
11210/1	(1) 3-Way 150W Med.	12″	15″	12-25″	3 lbs.	Comes w/cord cover and plug that can be removed for direct wiring into junction box. Polished Chrome finish
11220/1	(1) 3-Way 150W Med.	12″	15″	12-25″	3 lbs.	Comes w/cord cover and plug that can be removed for direct wiring into junction box. Antique Brass finish
31520/1	(1) 100W Med.	11"	16"	12-25"	4 lbs.	Comes w/cord cover and plug that can be removed for direct wiring into junction box. Brushed Antique Brass finish
31530/1	(1) 100W Med.	11"	16"	12-25"	4 lbs.	Comes w/cord cover and plug that can be removed for

(1) 3-Way 150W Med.

(1) 3-Way 150W Med.

(1) 3-Way 150W Med.

(1) 3-Way 150W Med.



W	н	EXT.	WEIGHT	ADDITIONAL DETAILS
12″	17″	24″	2 lbs.	Comes w/cord cover and plug that can be removed for direct wiring into junction box. Satin Nickel finish
12″	17″	24″	2 lbs.	Comes w/cord cover and plug that can be removed for direct wiring into junction box. Aged Bronze finish
14″	56″	22″	11 lbs.	Aged Bronze finish
14″	56″	22″	11 lbs.	Satin Nickel finish

			<image/>	<image/> <image/>
ITEM NO. BULB	<image/> <image/>	.DETAILS	<image/> <image/> <image/> <image/>	<image/> <image/>
10108/1 (1) 3-Way 150W Med. 10109/1 (1) 3-Way 150W Med.	12" 16" 12-22" 3 lbs. Polished Chrome finish 14-21" 64" – 16 lbs. Polished Chrome finish		10106/1 (1) 3-Way 150W Med. 11" 13" 12-25' 10160/1 (1) 60W Med. 10" 14" 10-26'	
10292/1 (1) 3-Way 150W Med.	12" 16" 12-22" 3 lbs. Aged Bronze finish		10260/1 (1) 60W Med. 10" 14" 10-26 10260/1 (1) 60W Med. 10" 14" 10-26'	
10293/1 (1) 3-Way 150W Med.	14-21″ 64″ – 16 lbs. Aged Bronze finish		10291/1 (1) 3-Way 150W Med. 11" 13" 12-25"	

















	·	<u> </u>	<u>.</u>	 -/		

ITEM NO.	BULB	W	Н	EXT.	WEIGHT	ADDITIONAL DETAILS
17150/1	(1) 75W Med.	7"	13"	15-20"	2 lbs.	Brushed Nickel finish
17153/1	(1) 75W Med.	9"	12"	11-16"	2 lbs.	Brushed Nickel finish
31540/1	(1) 100W Med.	11"	16"	12-24"	4 lbs.	Comes w/cord cover and plug that can be removed for

ITEM NO.	BULB
10112/1	(1) 40W G9 (included)
31048/1	(1) 100W Med.
31069/1	(1) 100W Med.
54018/1	(1) 5W-450 Lumen LED (integrated)

W	Н	EXT.	WEIGHT	ADDITIONAL DETAILS
7"	11"	9-22″	3 lbs.	Satin Nickel finish
10″	15″	11-24″	3 lbs.	Comes w/cord cover and plug that can be removed for direct wiring into junction box. Aged Bronze finish
10"	15"	11-24"	3 lbs.	Comes w/cord cover and plug that can be removed for direct wiring into junction box. Aged Bronze finish
5"	5"	16-28"	3 lbs.	3000K, 80 CRI, Brushed Nickel finish











079-TB-09









Lamp: (1) 75W Med. Weight: 5 lbs.



079-TB-28

079-TB-04























ITEM NO.	BULB
10151/1PC-*	(1) 100W Med.
10151/1DR-*	(1) 100W Med.

Due to its hand-made nature, each piece of blown glass will vary slightly in color and pattern.

Due to its hand-made nature, each piece of tiffany glass will vary slightly in color and pattern.

MIX-N-MATCH E S S Η D А





W	Н	EXT.	WEIGHT	ADDITIONAL DETAILS
22″	10″	10-22″	3 lbs.	Polished Chrome finish
22″	10″	10-22″	3 lbs.	Dark Rust finish

* Item numbers shown are for frame Please include glass color code after item #



POCKET SCONCES



31505/1



66280-2



31480/1





31420/1



31210/1



63020-1











ITEM NO.	BULB	W	Н	EXT.	WEIGHT	ADDITIONAL DETAILS
11780/2	(2) 60W Cand.	14"	10"	7"	4 lbs.	Pocket Sconce
31095/1	(1) 60W Cand.	8"	9"	4"	2 lbs.	ADA Compliant
31210/1	(1) 60W Med.	7"	12"	4"	5 lbs.	ADA Compliant, Bulb #1092 optional
31420/1	(1) 60W Med.	8"	10"	4"	3 lbs.	ADA compliant
31480/1	(1) 60W Med.	8"	10"	4"	4 lbs.	Bulb #1092 optional, Pocket Sconce, ADA compliant
31505/1	(1) 60W Med.	10"	15″	5"	5 lbs.	Bulb #1092 Optional
31770/2	(2) 60W Cand.	15"	8"	8"	4 lbs.	Pocket Sconce
63020-1	(1) 60W Med.	7"	12"	4"	5 lbs.	ADA Compliant, Bulb #1092 optional
66280-2	(2) 60W Cand.	11"	13″	6"	6 lbs.	Pocket Sconce



ITEM NO.	BULB
2400/2	(2) 60W Cand.
2490/1	(1) 60W Cand.
5970/2	(2) 60W Cand.
6238/2	(2) 60W Cand.
11284/2	(2) 60W Cand.
11584/1	(1) 60W Cand.
12023/2	(2) 60W Cand.
16241/2	(2) 60W Cand.
46040/2	(2) 60W Cand.





11584/1









W	Н	EXT.	WEIGHT		ADDITIONAL DETAILS
14"	8"	6"	7 lbs.	Pocket Sconce	
7"	11"	5"	4 lbs.	Pocket Sconce	
13"	7"	6"	4 lbs.	Pocket Sconce	
14"	6"	6"	5 lbs.	Pocket Sconce	
11"	11"	6"	4 lbs.	Pocket Sconce	
6″	9″	4″	3 lbs.	ADA Compliant	
14"	8"	8"	7 lbs.	Pocket Sconce	
11″	8″	5″	3 lbs.	Pocket Sconce	
12"	18"	5"	4 lbs.	Pocket Sconce	

















ITEM NO.	BULB
1510/1	(1) 60W Med.
1520/1	(1) 60W Med.
10270/2	(2) 40W G9 (included)
10280/2	(2) 40W G9 (included)
22000/2	(2) 60W Cand.
31450/1	(1) 60W Cand.
31455/1	(1) 60W Cand.
31460/1	(1) 60W Cand.
31465/1	(1) 60W Cand.











наненененененене





11237/1



14050/1

ITEM NO.	BULB	W	Н	EXT.	WEIGHT	ADDITIONAL DETAILS
08028-CB	(2) 60W Med.	14"	8"	4"	2 lbs.	Pocket Sconce ADA Compliant
08030-AB	(2) 60W Med.	14"	8"	4"	2 lbs.	Pocket Sconce ADA Compliant
08032-BC	(2) 60W Med.	14"	7"	4"	2 lbs.	Pocket Sconce ADA Complaint
11237/1	(1) 60W Cand.	10"	10"	5"	2 lbs.	Pocket Sconce
14050/1	(1) 60W Med.	14″	16″	9″	7 lbs.	Pocket Sconce
18130/2	(2) 60W Cand.	12"	9"	7"	3 lbs.	Pocket Sconce
70064-2	(2) 60W Med.	10"	6"	5"	2 lbs.	Pocket Sconce
70098-2	(2) 60W Med.	16"	8"	8"	3 lbs.	Pocket Sconce
72077-1	(1) 60W Med.	13"	6"	7"	3 lbs.	Pocket Sconce





8"	16"	5"	4 lbs.	Pocket Sconce
8″	16"	5"	4 lbs.	Pocket Sconce
7"	14"	3"	4 lbs.	Pocket Sconce, ADA Compliant
7"	14"	3"	4 lbs.	Pocket Sconce, ADA Compliant
12"	7"	7"	3 lbs.	Pocket Sconce
6"	14"	5"	4 lbs.	Oil Rubbed Bronze finish
7"	18"	4"	2 lbs.	Polished Nickel finish, ADA compliant
6"	14"	5"	4 lbs.	Polished Nickel finish
7"	18"	4"	2 lbs.	Antique Gold Leaf finish, ADA compliant





72000-2

14200/1















73030-2




ITEM NO.	BULB	W	Н	EXT.	WEIGHT	ADDITIONAL DETAILS
10370/1	(1) 60W Med.	12"	6"	3"	3 lbs.	Pocket Sconce, ADA Compliant
10371/1	(1) 60W Med.	12"	6"	3"	3 lbs.	Pocket Sconce, ADA Compliant
10380/1	(1) 60W Med.	12"	6"	3"	2 lbs.	Pocket Sconce, ADA Compliant
14200/1	(1) 60W Cand.	10"	16"	6"	7 lbs.	Bulb #1101 optional
60016-2	(2) 60W Cand.	6"	14"	4"	4 lbs.	Sconce ADA Compliant
70044-2	(2) 60W Cand.	9"	12"	5"	3 lbs.	Pocket Sconce
72000-2	(2) 60W Cand.	10"	6"	5"	3 lbs.	Pocket Sconce
73020-2	(2) 60W Cand.	7"	15"	3"	3 lbs.	Sconce ADA Compliant
73030-2	(2) 60W Cand.	7"	15"	3"	3 lbs.	Sconce ADA Compliant





ITEM NO.	BULB
8884/2	(2) 60W Cand.
8894/2	(2) 60W Cand.
9003/2	(2) 60W Cand.
66920/2	(2) 60W Cand.
66930/1	(1) 60W Cand.
66940/1	(1) 60W Cand.
66950/1	(1) 60W Cand.
72060-2	(2) 60W Cand.
72070-2	(2) 60W Cand.



8884/2



72070-2



66950/1

8894/2



72060-2

W	Н	EXT.	WEIGHT	ADDITIONAL DETAILS
12"	6"	6"	5 lbs.	Pocket sconce
12″	6"	6"	5 lbs.	Pocket sconce
17"	10"	6"	6 lbs.	Pocket sconce
14"	14"	7"	3 lbs.	
8"	11"	5"	2 lbs.	
8"	11"	5"	2 lbs.	
7"	9"	4"	2 lbs.	ADA Compliant
7"	10"	5"	3 lbs.	
7"	10"	5"	3 lbs.	

LED option LED option available. When ordering include -LED after item number.





















31040/2







10088/1

ITEM NO.	BULB
426-1M	(1) 60W Med.
426-1WS	(1) 60W Med.
10088/1	(1) 60W Cand.
31020/2	(2) 60W Cand.
31021/1	(1) 60W Med.
31030/1	(1) 60W Cand.
31100/2	(2) 60W Cand.





31070/2



ADDITIONAL DETAILS 10360/1 (1) 60W Med. (1) 60W Med. 14120/1 3 lbs. 19030/2 (2) 60W Med. White Sawgrass, ADA Compliant 3 lbs. 19060/2 (2) 60W Med. Bamboo Stems, ADA Compliant (2) 60W Cand. Pocket Sconce 2 lbs. 31040/2 (2) 60W Cand. 2 lbs. Pocket Sconce 31044/2 11" (2) 60W Cand. Pocket Sconce 2 lbs. (2) 60W Cand. 2 lbs. Pocket Sconce 53002/1 (1) 60W Cand. Pocket Sconce



















426-1M



W	Н	EXT.	WEIGHT	ADDITIONAL DETAILS
8"	10"	4"	2 lbs.	Multi glass, ADA Compliant
8"	10"	4"	2 lbs.	White Swirl glass, ADA Compliant
6″	8″	3″	2 lbs.	ADA Compliant
12″	6"	5"	4 lbs.	Pocket Sconce
10"	5"	4"	2 lbs.	Pocket Sconce, ADA Compliant
10″	10″	4″	3 lbs.	Pocket Sconce, ADA Compliant
10"	6"	4"	2 lbs.	Pocket Sconce, ADA Compliant

LED option LED option available. When ordering include -LED after item number.



S C O N C E S

(2) 75W Med.









ADDITIONAL DETAILS 2 lbs. Brushed Nickel finish, 3000K Brushed Nickel finish 1 lb. Brushed Nickel finish, 3000K 8" Brushed Nickel finish 1 lb. Brushed Nickel finish 1 lb. 9" 2 lbs. Brushed Nickel finish





IIEM NO.	BULB	W	Н	EXI.	WEIGHT	ADDITIONAL DETAILS
46030/1	(1) 60W Med.	8"	23"	5"	1 lb.	Silver Leaf finish, textured white linen shade
61040-1	(1) 60W Cand.	5"	14"	6"	1 lb.	Oiled Bronze finish, white fabric shade
66250-1+1	(1) 60W Cand. (1) 20W MR16	5″	12″	5″	4 lbs.	Oiled Bronze finish, opal etched glass

S C O N C E S



10150/1PC-*



10150/1DR-*





ITEM NO.	BULB
10150/1PC-*	(1) 60W Med.
10150/1DR-*	(1) 60W Med.

Due to its hand-made nature, each piece of blown glass will vary slightly in color and pattern.

This collection showcases blown glass with a simple, yet elegant frame finished in Polished Chrome and Dark Rust. Choose from various glass options to complement your décor.





* Item numbers shown are for frame Please include glass color code after item #

Fixtures shown with Fire Red, Snow White, and Espresso glass as examples. This collection is also available with glass colors shown.

CELINA



SPRIG

Inspired by a wall climbing vine, the sprig series blends complimentary elements into a stunning wall art sculpture or dining room fixture. Offsetting thick branches provide a realistic appearance, while a hand applied Silver Leaf finish and cream fabric shades add flair for a more modern designer statement.

These dramatic torchiere style wall sconces cast a warm, inviting light. Each sconce has a highly detailed frame with a rich, multi-layered finish and a unique shade that compliments the design.



W	н	EXT.	WEIGHT	ADDITIONAL DETAILS
8"	29"	6"	5 lbs.	On/Off switch, Comes w/cord cover and plug that can be removed for direct wiring into junction box.
6"	32"	4"	6 lbs.	ADA Compliant, On/Off switch, Comes w/cord cover and plug that can be removed for direct wiring into junction box.
8"	29"	6"	4 lbs.	On/Off switch, Comes w/cord cover and plug that can be removed for direct wiring into junction box.

TORCH SCONCES





TIFFANY LIGHTING

The stained glass Billiard Collection takes its cues from the game, sporting colorful, detailed illustrations and classic Victorian themes. Use over a pool table or kitchen island for optimal illumination.

70083-4











ITEM NO.	BULB	W	Н	EXT.	WEIGHT	ADDITIONAL DETAILS
08030-AB	(2) 60W Med.	14″	8″	4″	2 lbs.	Tiffany Bronze Pocket Sconce ADA Compliant
190-11-TB-T8	(3) 100W Med.	58″	16″	14″	29 lbs.	Tiffany Bronze with Tiffany Glass Shades
70053-4	(4) 100W Med.	44"	18"	14"	28 lbs.	Tiffany Bronze with Tiffany Glass Shade
70083-4	(4) 100W Med.	44"	18"	14″	28 lbs.	Tiffany Bronze with Tiffany Glass Shade
70113-4	(4) 100W Med.	44"	18"	14″	28 lbs.	Tiffany Bronze with Tiffany Glass Shade

All fixtures have 3 ft. of chain and 12 ft. of wire.

Due to its hand-made nature, each piece of tiffany glass will vary slightly in color and pattern.







ITEM NO.	BULB	W	Н	EXT.	WEIGHT	ADDITIONAL DETAILS
348-VA	(3) 100W Med.	54"	24"	16"	31 lbs.	Vintage Antique with Tiffany Glass Shades
361-VA	(1) 75W Med.	8″	9″	9″	4 lbs.	Vintage Antique, Can be mounted up or down
70023-4	(4) 100W Med.	44"	18"	14″	28 lbs.	Tiffany Bronze with Tiffany Glass Shade
70061-3	(3) 100W Med.	60″	14″	14″	19 lbs.	Tiffany Bronze finish with Mica and Tiffany glass
70064-2	(2) 60W Med.	10"	6"	5"	2 lbs.	Pocket Sconce
770-3-MB-A	(3) 100W Med.	61″	14″	14″	19 lbs.	Mission Bronze finish with Mica and Tiffany glass

All fixtures have 3 ft. of chain and 12 ft. of wire.

676 ⊕ ELK www.elklighting.com

Due to its hand-made nature, each piece of tiffany glass will vary slightly in color and pattern.

LED option LED option available. When ordering include -LED after item number.

DESIGNER CLASSICS

The Designer Classics Collection runs the gamut from spirited, fun-loving billiard lights inspired by the game itself..... to an array of stunning, rich designs that make an eye catching statement for any gameroom, bar or kitchen island. Use in any setting where optimal illumination is desired.





190-1-SN-G1



190-1-BK-G1

ITEM NO.	BULB	W	Н	EXT.	WEIGHT	ADDITIONAL DETAILS	ITEM NO.	BULB	W	Н	EXT.	WEIGHT	ADDITIONAL DETAILS
190-1-BK-G1	(3) 100W Med.	58"	14"	16"	29 lbs.	Matte Black with White Faux-Alabaster Glass Shades	190-1-BK-M	(3) 100W Med.	58"	14"	16"	24 lbs.	Matte Black with Metal Shades
190-1-SN-G1	(3) 100W Med.	58"	14"	16"	29 lbs.	Satin Nickel with White Faux-Alabaster Glass Shades	190-1-SN-M	(3) 100W Med.	58"	14"	16"	24 lbs.	Satin Nickel with Metal Shades
190-P-BK-G1	(1) 100W Med.	16"	14"		9 lbs.	Matte Black with White Faux-Alabaster Glass Shade							

All fixtures have 3 ft. of chain and 12 ft. of wire.

*All billiard balls are made from a resin composite, the same as genuine pool balls.

All fixtures have 3 ft. of chain and 12 ft. of wire. *All billiard balls are made from a resin composite, the same as genuine pool balls.



LED option LED option available. When ordering include -LED after item number.



191-TB





ITEM NO.	BULB	W	н	EXT.	WEIGHT	ADDITIONAL DETAILS
182-AC-M2	(3) 100W Med.	58"	15"	16"	22 lbs.	Antique Copper with Textured Iron Shades
191-TB	(3) 100W Med.	63"	21"	16"	25 lbs.	Tiffany Bronze with Metal Shades

Any billiard fixture which has G series glass is fully interchangeable with other G series Glass and can be ordered on a special order basis.



G1 Glass



ITEM NO.	BULB	W	Н	EXT.	WEIGHT	ADDITIONAL DETAILS
194-WD-G1	(3) 100W Med.	59"	14″	16"	25 lbs.	Wood Patina with White Faux-Alabaster Glass Shades
194-WD-G6	(3) 100W Med.	59"	9"	16"	25 lbs.	Wood Patina with Amber Gratina Glass Shades

All fixtures have 3 ft. of chain and 12 ft. of wire.






ITEM NO.	BULB	W	Н	EXT.	WEIGHT	ADDITIONAL DETAILS
66115-3	(3) 100W Med.	47"	21"	13"	15 lbs.	Polished Nickel finish
66125-3	(3) 100W Med.	47"	21"	13"	15 lbs.	Satin Nickel finish
66135-3	(3) 100W Med.	47"	21"	13"	15 lbs.	Oiled Bronze finish
66145-3	(3) 100W Med.	47"	21"	13"	15 lbs.	Antique Copper finish

* 1-6" and 2-12" extension rods with hang straight included

ITEM NO.	BULB	W	Н	EXT.	WEIGHT	ADDITIONAL DETAILS
66110-1	(1) 100W Med.	5"	13"	7"	4 lbs.	Polished Nickel finish with White Glass
66130-1	(1) 100W Med.	5"	13"	7"	4 lbs.	Oiled Bronze finish with Amber Glass
66215-3*	(3) 100W Med.	47"	21"	13"	24 lbs.	Polished Nickel finish with White Glass
66225-3*	(3) 100W Med.	47"	21"	13"	24 lbs.	Satin Nickel finish with White Glass
66235-3*	(3) 100W Med.	47"	21"	13"	24 lbs.	Oiled Bronze finish with Amber Glass
66245-3*	(3) 100W Med.	47"	21"	13"	24 lbs.	Antique Copper finish with White Glass

* 1-6" and 2-12" extension rods with hang straight included









ITEM NO.	BULB	W	Н	EXT.	WEIGHT	ADDITIONAL DETAILS
66155-3*	(3) 100W Med.	47"	21"	13"	15 lbs.	Polished Nickel finish, Gloss White metal shades
66165-3*	(3) 100W Med.	47"	21"	13"	15 lbs.	Satin Nickel finish, Gloss White metal shades
66175-3	(3) 100W Med.	52"	16"	14"	14 lbs.	Aged Bronze finish with White glass
66190-1	(1) 60W Med.	8"	8″	10"	2 lbs.	Oiled Bronze with Amber Restoration Glass
66195-3	(3) 100W Med.	57"	14"	16"	19 lbs.	Oiled Bronze with Amber Restoration Glass

* 1-6" and 2-12" extension rods with hang straight included

All fixtures have 3 ft. of chain and 12 ft. of wire.

ITEM NO.	BULB	W	Н	EXT.	WEIGHT	ADDITIONAL DETAILS
66410-1	(1) 100W Med.	5"	13"	7"	4 lbs.	Polished Nickel finish with Cappa Shells
66415-3*	(3) 100W Med.	47"	21"	13"	24 lbs.	Polished Nickel finish with Cappa Shells
66425-3*	(3) 100W Med.	47"	21"	13"	24 lbs.	Satin Nickel finish with Cappa Shells
66430-1	(1) 100W Med.	5"	13"	7"	4 lbs.	Oiled Bronze finish with Cappa Shells
66435-3*	(3) 100W Med.	47"	21"	13"	24 lbs.	Oiled Bronze finish with Cappa Shells
66445-3*	(3) 100W Med.	47"	21"	13"	24 lbs.	Antique Copper finish with Cappa Shells

* 1-6" and 2-12" extension rods with hang straight included





73046-3





ITEM NO.	BULB	W	Н	EXT.	WEIGHT	ADDITIONAL DETAILS
63010-2	(2) 60W Cand.	12"	17"	7"	4 lbs.	Aged Bronze finish, tan linen shades included
63040-2	(2) 60W Cand.	11"	19"	6"	6 lbs.	Aged Bronze finish, white shades
73045-3	(3) 75W Med.	54"	17"		9 lbs.	Aged Bronze finish, white shades
73046-3	(3) 100W Med.	54"	19"		9 lbs.	Aged Bronze finish, tan linen shades included

6502/3 (3) 75W Med. (3) 75W Med. (1) 75W Med. (1) 75W Med. 7640/1



W	Н	EXT.	WEIGHT	ADDITIONAL DETAILS
43"	26-38″	12"	11 lbs.	Satin Nickel finish
43"	26-38″	12"	11 lbs.	Aged Bronze finish
7"	12"	8"	2 lbs.	G16 1/2 bulbs recommended, Satin Nickel finish
7"	12"	8"	2 lbs.	G16 1/2 bulbs recommended, Aged Bronze finish




ITEM NO.	BULB	W	Н	EXT.	WEIGHT	ADDITIONAL DETAILS	ITEM NO.	BULB	W	Н	EXT.	WEIGHT	ADDITIONAL DETAILS
16552/3	(3) 75W Med.	43″	26-38″	12″	11 lbs.	Oil Rubbed Bronze with white glass shades	168-SN	(3) 150W Med.	51"	15"	14"	10 lbs.	Satin Nickel with Metal Shades
17640/1	(1) 60W Med.	7″	12″	8″	2 lbs.	G16 1/2 bulbs recommended	14040/1	(1) 100W Med.	19"	20"	-	7 lbs.	Dark Rust finish, (16) wine glasses included
55047/3	(3) 100W Med.	59"	16"	14"	18 lbs.	Oil Rubbed Bronze with opal white glass shades	65151-3	(3) 100W Med.	56"	33-54"	13"	17 lbs.	Oiled Bronze finish with Metal Shades




NOVELTY Innovative Lighting For All Ages









WILD RIDE

Cruise proudly with this chopper style motorcycle light. Chrome accents, flames, and an actual working headlight highlight this Wild Ride.

ITEM NO.	BULB	W	Н	EXT.	WEIGHT	ADDITIONAL DETAILS
5082/2	(2) 60W Med.	26″	7″	9″	9 lbs.	Satin Nickel finish
5093/3	(2) 60W Cand. (1) 20W MR16 (included)	23″	23″ 9″ 7″ 11 lb:		11 lbs.	Satin Nickel & Polished Chrome finish
5112/1	(1) 60W Med.	24″	6″	5″	3 lbs.	Chrome finish, includes 3' of cable




Fly away with this Satin Nickel prop plane, made of satin and clear glass.



Experience the adventure of a ride in this barnstormer of yesteryear. Satin glass with a Walnut finish.

ITEM NO.	BULB	W	Н	EXT.	WEIGHT	ADDITIONAL DETAILS
5051/1	(1) 60W Med.	19″	16″	16″	6 lbs.	Satin Nickel finish
5052/2	(2) 60W Med.	23″	16″	7″	9 lbs.	Satin Nickel finish, comes w/ both blue & gray wheels
5056/3	(3) 60W Med.	24″	13″	5″	9 lbs.	Satin Nickel finish
5084/1	(1) 60W Med.	20″	12″	18″	7 lbs.	Walnut finish








Up, up and away with this helicopter in Satin Nickel with satin and clear glass.






Stay on track with this locomotive light with blue and gray wheels included.





SOCCER BALL





Daydreams will soar to new heights in the company of these fluffy white clouds drifting across a tranquil blue sky.



ITEM NO.	BULB
200-MN	(3) 60W Med.
202-CL	(3) 60W Med.
205-WM	(3) 60W Med.
21002/2	(2) 60W Med.
21005/2	(2) 60W Med.
21007/2	(2) 60W Med.
21008/2	(2) 60W Med.






NIGHT SKY

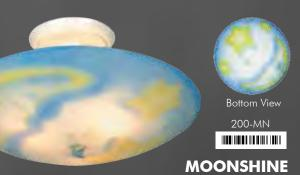
Light up the night with this celestial sky. Satin white glass with stars and moon.

ITEM NO.	BULB	W	Н	EXT.	WEIGHT	ADDITIONAL DETAILS
5123/1	(1) 60W Med.	10″	11″		2 lbs.	White finish, includes 6' of cord
5137/1	(1) 60W Cand.	8″	9″		3 lbs.	Satin Nickel finish
5138/2	(2) 60W Med.	22″	12″	12″	14 lbs.	White finish, includes 6' of cable
5088/3	(3) 60W Med.	16″	5″		5 lbs.	
5089/3	(2) 60W Cand. (1) 60W Med.	16″	10″		6 lbs.	Satin Nickel finish





Your young explorer will travel the world with this illuminated explorer's map.



Glows in the dark! Moonshine offers a playful composition by daylight, while soothing your child into a peaceful slumber by night. Glows gently.

W	Н	EXT.	WEIGHT	ADDITIONAL DETAILS
17"	6"	- 1	6 lbs.	Glows in the dark
17"	6"		6 lbs.	
17"	6"		6 lbs.	
13″	4″		4 lbs.	White finish
13″	4″		4 lbs.	White finish
13″	4″		4 lbs.	White finish
13″	4″		4 lbs.	White finish



OUTDOOR Ambiance for the Exterior







87043/1

LOWELL

The Lowell outdoor collection features an updated design presence with a welcoming cut-corner angular design and clear halophane glass. Made from solid cast aluminum for outdoor longevity, this series is finished in a versatile Matte Black color.

ITEM NO.	BULB	W	Н	MAX. H	EXT.	HCWO	WEIGHT	ADDITIONAL DETAILS
87040/1	(1) 60W Med.	6″	13″	—	7″	5″	3 lbs.	
87041/1	(1) 100W Med.	7″	17″		10″	6″	6 lbs.	
87042/1	(1) 100W Med.	9″	20″		10″	7″	8 lbs.	
87043/1	(1) 100W Med.	7″	13″	51″	_	6-0 - 65	5 lbs.	3′ of chain
87044/1	(1) 100W Med.	7″	17″				5 lbs.	





87040/1

HCWO dimension represents the distance from the center of the junction box to the highest point of the fixture.







BIANCA

The Bianca collection exhibits slender lines and curved seeded glass to provide a fresh update to outdoor settings. The glass is carefully curved to match the frame's profile which is finished in Hazelnut Bronze.

ITEM NO.	BULB	W	Н	MAX. H	EXT.	HCWO	WEIGHT	ADDITIONAL DETAILS
45144/1	(1) 60W Med.	6″	13″	—	7″	3″	5 lbs.	Bulb #1099 optional
45145/1	(1) 100W Med.	8″	16″		10″	4″	8 lbs.	Bulb #1099 optional
45146/1	(1) 100W Med.	10″	20″		12″	4″	15 lbs.	Bulb #1099 optional
45147/1	(1) 100W Med.	8″	14″	52″	0 –	6 0 - 0 -	7 lbs.	Bulb #1099 optional, 3' of chain
45148/1	(1) 100W Med.	8″	15″				7 lbs.	Bulb #1099 optional









42260/1

compliance standards

ITEM NO.	BULB	W	Н	MAX. H	EXT.	HCWO	WEIGHT	ADDITIONAL DETAILS
45090/1	(1) 100W Med.	5″	14″		7″	2″	3 lbs.	
45091/1	(1) 100W Med.	7″	18″		8″	2″	7 lbs.	
45092/1	(1) 100W Med.	5″	13″	51″	- /	_	4 lbs.	3′ of chain

MEDITTERANO

The tapering rectangular design of the Meditterano collection provides transitional styling through its clean lines and clear seedy glass. The Charcoal finish allows the series to be utilized in a range of diverse facades.

ITEM NO.	BULB	W	н	EXT.	HCWO	WEIGHT	ADDITIONAL DETAILS
42260/1	(1) 6W-246 Lumen LED (included)	8″	14″	9″	4″	4 lbs.	
42261/1	(1) 6W-246 Lumen LED (included)	10″	17″	12″	5″	5 lbs.	

HCWO dimension represents the distance from the center of the junction box to the highest point of the fixture.

The Lapuente collection combines the latest in transformer-free LED technology with refined mission styling. A cast aluminum frame finished in Matte Black contrasts nicely with water glass that casts a soft, unobtrusive light.



L A P U E N T E



42096/2





ITEM NO.	BULB	W	Н	EXT.	HCWO	WEIGHT	ADDITIONAL DETAILS
42095/1	(1) 60W Med.	7″	17″	4″	6″	4 lbs.	
42096/2	(2) 60W Med.	9″	22″	5″	9″	7 lbs.	
42395/1	(1) 60W Med.	7″	17″	4″	6″	4 lbs.	
42396/2	(2) 60W Med.	9″	22″	5″	9″	7 lbs.	

ITEM NO.	BULB	W	Н	MAX. H	EXT.	HCWO	WEIGHT	ADDITIONAL DETAILS
45085/1	(1) 100W Med.	6″	12″	- 0	7″	6″	5 lbs.	
45086/1	(1) 100W Med.	7″	15″	-	8″	7″	7 lbs.	
45087/1	(1) 100W Med.	8″	17″	- 1	10″	7″	10 lbs.	

HCWO dimension represents the distance from the center of the junction box to the highest point of the fixture.

TREVOT

The Trevot collection emphasizes a strong geometric design with vertical and horizontal lines surrounding a half cylindrical shape. Finishes include Sunset Silver or Graphite, both with frosted glass.

HCWO dimension represents the distance from the center of the junction box to the highest point of the fixture.

C R O F T W E L L

This series has bold, yet clean styling with a square, opal white blown glass shade and a modern Textured Matte Black finish.













ITEM NO.	BULB	W	Н	MAX. H	EXT.	HCWO	WEIGHT	ADDITIONAL DETAILS
45130/LED	(1) 11W-690 Lumen LED (integrated)	5″	10″		5″		3 lbs.	3000K, 80 CRI
45131/LED	(1) 11W-690 Lumen LED (integrated)	6″	12″		6″		4 lbs.	3000K, 80 CRI
45132/LED	(1) 6W-470 Lumen LED (integrated)	10″	5″	—	-		3 lbs.	3000K, 80 CRI
45133/LED	(1) 6W-470 Lumen LED (integrated)	14″	5″		_	_	4 lbs.	3000K, 80 CRI

COLBY

The Colby outdoor collection is constructed of cast aluminum with Matte Silver finish and uses integrated LED lighting inside of its white acrylic diffuser.

43010/1 (1) 5W-220 Lumen LED (included) 43020/1 (1) 5W-220 Lumen LED (included)

This collection provides energy savings with transformer free LED technology. Made of durable cast aluminum construction, this series is offered in a Hazelnut Bronze finish with amber glass or Matte Black finish with frosted glass.

W	Н	EXT.	HCWO	WEIGHT	ADDITIONAL DETAILS
4″	12″	5″	5″	3 lbs.	Matte Black finish
4″	12″	5″	5″	3 lbs.	Hazelnut Bronze finish

FREEPORT







SEDONA

Simplicity of craft and form gives the Sedona collection a very attractive look through its minimalist approach. Inspired by the architecture and casual lifestyle of the desert Southwest, this collection features clean lines with recessed edges. Finished in Clay Bronze with caramel glass.

(1) 60W Med. (1) 60W Med.

(2) 60W Cand.

(1) 60W Med.

(1) 60W Cand.

42140/1

42141/1

42142/2

42145/1

42146/1







/	Н	EXT.	HCWO	WEIGHT	ADDITIONAL DETAILS
,	13″	7″	3″	5 lbs.	
,	16″	8″	3″	7 lbs.	
"	20″	10″	3″	12 lbs.	
,	18″	6″		7 lbs.	
,	10″	5″	.3″	3 lbs	

HCWO dimension represents the distance from the center of the junction box to the highest point of the fixture. **LED** option LED option available. When ordering include -LED after item number.



MORGANVIEW

The Morganview outdoor collection has a clean transitional design with tapered seedy glass and a Hazelnut Bronze finish.

ITEM NO.	BULB	W	Н	MAX. H	EXT.	HCWO	WEIGHT	ADDITIONAL DETAILS
45150/1	(1) 100W Med.	7″	14″	—	8″	11″	4 lbs.	Bulb #1092 optional
45151/1	(1) 100W Med.	9″	17″	_	10″	13″	6 lbs.	Bulb #1092 optional
45152/1	(1) 100W Med.	11″	20″		12″	16″	9 lbs.	Bulb #1092 optional
45153/1	(1) 100W Med.	9″	14″	52″	_	6-0 - 05	6 lbs.	Bulb #1092 optional, 3' of chain
45154/1	(1) 100W Med.	9″	18″				5 lbs.	Bulb #1092 optional





В	L	А	С	Κ	W	Е	L	L	

Blackwell is one of England's most important surviving houses from the turn of the 20th century and is a superb example of Arts and Crafts movement architecture. This series, with its simple, yet elegant steel frame design embodies the style characteristic of that era with clean lines and finished in Hazelnut Bronze with cream art glass.

ITEM NO.	BULB	W	Н	EXT.	HCWO	WEIGHT	ADDITIONAL DETAILS
42100/1	(1) 100W Med.	8″	16″	9″	8″	7 lbs.	
42101/1	(1) 100W Med.	9″	19″	12″	9″	10 lbs.	
42102/1	(1) 100W Med.	11″	22″	13″	10″	12 lbs.	
42103/1	(1) 100W Med.	11″	18″			12 lbs.	3′ of chain
42104/1	(1) 100W Med.	9″	18″			9 lbs.	
42105/1	(1) 60W Med.	6″	12″	8″	7″	4 lbs.	한 기업 가슴 기억에 걸 지않는
42106/2	(2) 60W Med.	11″	7″	8″		8 lbs.	

HCWO dimension represents the distance from the center of the junction box to the highest point of the fixture.

LED option LED option available. When ordering include -LED after item number.



42180/1

42181/1

42182/1 42183/1 42184/1



GABRIEL S A N

During the late 1800's and early 1900's, Missionary padres from Spain created the California Mission style, which was a simplified version of centuries old Spanish architecture. This style was known for its simplicity of form with minimal ornamentation. The San Gabriel collection pays homage to this design philosophy with smooth, architectural lines and a Hazelnut Bronze finish.

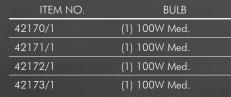
HCWO dimension represents the distance from the center of the junction box to the highest point of the fixture.

(1) 100W Med. (1) 100W Med.

W	Н	EXT.	HCWO	WEIGHT	ADDITIONAL DETAILS
7″	12″	7″	3″	4 lbs.	
9″	16″	10″	2″	6 lbs	
11″	19″	10″	3″	8 lbs.	
11″	18″			10 lbs.	3′ of chain
11″	20″	_		8 lbs.	



"Embracing the everyday, unadorned things in life is to embrace truth". Rarely has any one philosophy had such a clear and defined impact on a garden style as the indelible mark left by Zen on the Japanese garden. Kanso is one of the six basic aesthetic principles embraced by Zen. Simplistic styling, a key tenet of Zen, and cleanliness of form is a repeated motif in Japanese architecture. Constructed of cast aluminum, this series features an Aged Bronze finish with contrasting white alass contrasting white glass.




HCWO dimension represents the distance from the center of the junction box to the highest point of the fixture.





W	Н	EXT.	HCWO	WEIGHT	ADDITIONAL DETAILS
8″	11″	10″	3″	6 lbs.	
10″	13″	11″	3″	9 lbs.	
10″	13″			9 lbs.	3′ of chain
10″	15″			8 lbs.	

0 0







45010/1

45013/1 45014/1



NEWLTON

The Newlton collection projects clean styling and historic character that is carried through the design elements of the frame, arm and backplate. The lantern is constructed of solid cast aluminum, finished in Weathered Charcoal for long lasting durability. The seeded amber linen glass portrays a warm ambiance to your outdoor environment.

HCWO dimension represents the distance from the center of the junction box to the highest point of the fixture.

(1) 100W Med.





W	Н	EXT.	HCWO	WEIGHT	ADDITIONAL DETAILS
7″	12″	9″	3″	4 lbs.	
9″	15″	12″	4″	6 lbs.	
11″	17″	14″	4″	9 lbs.	
9″	13″		-	5 lbs.	3′ of chain
9″	16″			6 lbs.	



ITEM NO.	BULB	W	Н	EXT.	HCWO	WEIGHT	ADDITIONAL DETAILS
64010-1	(1) 6W-246 Lumen LED (included)	8″	10″	7″	4″	3 lbs.	
64011-1	(1) 6W-246 Lumen LED (included)	9″	12″	9″	4″	5 lbs.	
64013-1	(1) 6W-246 Lumen LED (included)	9″	14″	9″		5 lbs.	

SAN FERNANDO

Using the latest in transformer-free LED technology, the San Fernando collection has Arts and Crafts styling and warmly greets visitors with its refined lines and Hazelnut Bronze finish. The cast aluminum frame consists of a double arching top and a rectangular cage with panels of richly frosted amber glass.

ITEM NO.	BULB	W	Н	MAX. H	EXT.	HCWO	WEIGHT	ADDITIONAL DETAILS
45095/1	(1) 100W Med.	6″	12″	b d - n f	7″	6″	4 lbs.	
45096/1	(1) 100W Med.	7″	16″	-	10″	7″	7 lbs.	
45097/1	(1) 100W Med.	9″	18″		11″	7″	9 lbs.	

HCWO dimension represents the distance from the center of the junction box to the highest point of the fixture.

The Winona collection's warm, charming elements of amber glass and a Hazelnut Bronze finish is a welcomed addition to an array of exterior facades. The cylindrical design of the glass and metal accoutrements garners attention from every vantage point.



45096/1

WINONA





Shown with decorative ring (included)





ITEM NO.	BULB
08160-MBG	(1) 100W Med.
08161-MBG	(1) 100W Med.
08162-MBG	(1) 100W Med.
08163-MBG	(1) 100W Med.
08169-MBG	(1) 100W Med.

MADISON

A pristine balance between form and function is achieved with this colonial period rejuvenation series. The Matte Black finish has subtle hand applied gold highlights that grace the antique profile of the fixtures. The water glass diffusers lend a touch of additional texture to complete the stylish impact. Use with or without the decorative ring that is provided with the series.



08162-MBG

W	Н	EXT.	HCWO	WEIGHT	ADDITIONAL DETAILS
11″	17″	-	- 15	9 lbs.	3′ of chain
7″	11″	8″	2″	3 lbs.	Decorative ring included
9″	14″	10″	3″	6 lbs.	Decorative ring included
11″	18″	12″	3″	8 lbs.	Decorative ring included
9″	16″			6 lbs.	Decorative ring included



COSTA MESA

Quality details abound in this mission inspired outdoor series which is crafted from solid cast aluminum, hammered water glass and a Weathered Charcoal finish.

ITEM NO.	BULB	W	Н	MAX. H	EXT.	HCWO	WEIGHT	ADDITIONAL DETAILS
45110/1	(1) 100W Med.	7″	13″	—	10″	3″	3 lbs.	
45111/1	(1) 100W Med.	9″	17″	_	12″	5″	6 lbs.	
45112/1	(1) 100W Med.	11″	20″		14″	5″	8 lbs.	
45113/1	(1) 100W Med.	9″	14″	52″			5 lbs.	3′ of chain
45114/1	(1) 100W Med.	9″	20″				5 lbs.	





R	U	S	Т	313	С	А
• •	•	· ·		-	· ·	· ·

Bring storybook flair to an old English, cottage or Spanish revival-style home with the Rustica Collection. Hand-hammered iron and Scavo seedy-glass cylinders characterize this series, which may be ordered in Matte Black with White Scavo glass and Antique Copper with Amber Scavo glass. They may be used in both indoor and outdoor locations.

ITEM NO.	BULB
381-AC	(1) 75W Med.
381-BK	(1) 75W Med.
385-AC	(1) 75W Med.
385-BK	(1) 75W Med.
388-AC	(1) 75W Med.
388-BK	(1) 75W Med.
389-AC	(3) 60W Cand.
389-BK	(3) 60W Cand.



W	Н	EXT.	HCWO	WEIGHT	ADDITIONAL DETAILS
8″	14″	9″	8″	7 lbs.	Antique Copper finish
8″	14″	9″	8″	7 lbs.	Matte Black finish
10″	19″	14″	14″	11 lbs.	Antique Copper finish
10″	19″	14″	14″	11 lbs.	Matte Black finish
7″	18″			7 lbs.	Antique Copper finish
7″	18″		_	7 lbs.	Matte Black finish
12″	26″		-	14 lbs.	Antique Copper finish
12″	26″			14 lbs.	Matte Black finish





M A D A G A S C A R

This series, finished in Matte Black, is constructed of solid cast aluminum for excellent outdoor durability. With European influences, the unique ball-shaped cage and warm amber glass make for a striking addition to an outdoor entrance.

ITEM NO.	BULB	W	Н	MAX. H	EXT.	HCWO	WEIGHT	ADDITIONAL DETAILS
87020/1	(1) 40W Med.	7″	13″	-	9″	9″	2 lbs.	
87021/1	(1) 60W Med.	9″	16″	_	11″	11″	4 lbs.	
87022/1	(1) 100W Med.	11″	19″		13″	12″	5 lbs.	
87023/1	(1) 60W Med.	9″	14″	53″			3 lbs.	3′ of chain
87024/1	(1) 60W Med.	9″	16″				3 lbs.	





MARITIME

Whether you live by the sea or are a sailor at heart, these fixtures are ideal for those of the nautical persuasion. Finishes include Hazelnut Bronze with a clear, lightly seeded glass or Graphite with frosted glass.

ITEM NO.	BULB
42005/1	(1) 60W Med.
42006/1	(1) 60W Med.
42007/1	(1) 60W Med.
42405/1	(1) 60W Med.
42406/1	(1) 60W Med.



42400	97 I

W	Н	EXT.	HCWO	WEIGHT	ADDITIONAL DETAILS
9″	10″	11″	4″	2 lbs.	Hazelnut Bronze finish
9″	12″	11″	6″	2 lbs.	Hazelnut Bronze finish
9″	10″		-	2 lbs.	3' of chain, Hazelnut Bronze finish
9″	10″	11″	4″	2 lbs.	Graphite finish
9″	12″	11″	6″	2 lbs.	Graphite finish



SEARSPORT

The simple, yet functional design of the Searsport collection features cast aluminum construction finished in Regal Bronze or Weathered Charcoal and a water glass diffuser.

ITEM NO.	BULB	W	Н	EXT.	HCWO	WEIGHT	ADDITIONAL DETAILS
42253/2	(2) 60W Med.	11″	6″	-		5 lbs.	
45030/1	(1) 100W Med.	8″	13″	9″	6″	2 lbs.	
45031/1	(1) 100W Med.	8″	10″		- Sec.	3 lbs.	3′ of chain
45032/1	(1) 100W Med.	8″	15″			3 lbs.	
45040/1	(1) 100W Med.	8″	13″	9″	6″	2 lbs.	
45041/1	(1) 100W Med.	8″	10″			3 lbs.	3′ of chain
45042/1	(1) 100W Med.	8″	15″			3 lbs.	



0	5/1		
		I	













46251/1

ITEM NO.	BULB	W	Н	EXT.	HCWO	WEIGHT	ADDITIONAL DETAILS
47010/1	(1) 60W Med.	8″	8″	9″	4″	1 lb.	
47011/1	(1) 60W Med.	8″	9″		_	2 lbs.	
47020/1	(1) 60W Med.	8″	8″	9″	4″	1 lb.	
47021/1	(1) 60W Med.	8″	9″			2 lbs.	

MARINA

The Marina collection features a charming nautical appeal that will illuminate your outdoor space with distinctive style. Finished in Hazelnut Bronze or Matte Silver.

ITEM NO.	BULB	W	Н	MAX. H	EXT.	HCWO	WEIGHT	ADDITIONAL DETAILS
46250/1	(1) 100W Med.	6″	11″		8″	3″	2 lbs.	
46251/1	(1) 100W Med.	7″	13″		9″	3″	3 lbs.	말 이 있는 것 같은 것 같이 많이 물었다.
46252/1	(1) 100W Med.	7″	15″				3 lbs.	
46253/1	(1) 100W Med.	7″	13″	51″			3 lbs.	3′ of chain

The Meadowview outdoor collection has an updated classic styling exemplified by a frosted glass cylinder and a cast aluminum frame in a Matte Black finish.



MEADOWVIEW



02002-1

BULB

(1) 100W Med.

(1) 100W Med.

ITEM NO.	BULB	W	Н	EXT.	HCWO	WEIGHT	ADDITIONAL DETAILS
66700-1	(1) 60W Med.	9″	12″	10″	2″	2 lbs.	Bulb #1092 optional
66702-1	(1) 60W Med.	9″	14″	14″	7″	3 lbs.	Bulb #1092 optional

HCWO dimension represents the distance from the center of the junction box to the highest point of the fixture.

INSULATOR GLASS

The Insulator Glass collection was inspired by the glass relics that adomed the top of telegraph lines at the turn of the 20th century. Acting as the centerpiece of this series is the recognizable shape of the glass insulator, made from thick clear glass that is complimented by solid cast hardware designed with an industrial aesthetic. Finished in Brushed Aluminum.

ITEM NO.

62000-1

62002-1



1

W	Н	EXT.	HCWO	WEIGHT	ADDITIONAL DETAILS
12″	15″	13″	10″	4 lbs.	
11″	14″	22″	11″	4 lbs.	
13″	18″	26″	14″	6 lbs.	

STREETSIDE CAFÉ

Capture the charm of an outdoor café lantern. The Matte Black ironwork and heavy seeded blown glass achieves an authentic old world style.



ITEM NO.	BULB	W	H	EXT.	HCWO	WEIGHT	ADDITIONAL DETAILS	l
42284/1	(1) 100W Med.	7″	12″	9″	6″	2 lbs.		
42285/1	(1) 100W Med.	11″	18″	13″	8″	5 lbs.		l
42286/1	(1) 100W Med.	11″	16″			4 lbs.	3′ of chain	

ITEM NO.	BULB	٧
47045/1	(1) 60W Med.	8

P O R T S I D E

Years ago, nautical lighting was purpose built to withstand heavy storms and battering winds. Inspired by those nostalgic lighting fixtures, this series has a simple and charming design finished in Matte Black with clear blown glass.

The Westport outdoor sconce, finished in Weathered Charcoal, features a restoration stepped design with an outward flaring ribbed glass diffuser.












VI	LL	А	G	E	L	А	Ν	Т	Е	R	Ν	

Historic charm is captured in the Village Lantern collection. This series has a clear glass fount inside a Weathered Charcoal finished wire frame. The handle that adorns the top of the fixture captures the authenticity reminiscent of the function these type of lights had years ago.

ITEM NO.	BULB	W	Н	MAX. H	EXT.	HCWO	WEIGHT	ADDITIONAL DETAILS
47040/1	(1) 60W Med.	6″	13″		8″	5″	3 lbs.	
47041/1	(1) 60W Med.	8″	21″		_		5 lbs.	
47042/1	(1) 60W Med.	8″	17″		10″	6″	4 lbs.	
47043/1	(1) 60W Med.	8″	17″	91″			5 lbs.	3′ of chain
47044/1	(1) 60W Med.	9″	18″		11″	6″	5 lbs.	





B A R N S I D E

This country barn inspired outdoor sconce extends far from the wall for a wide dispersion of light. Finished in Hazelnut Bronze with a clear glass diffuser pays homage to restoration styling.

Lanterns have been widely used for portable lighting for hundreds of years until the time electricity reached rural farming areas. Its simple design and function made it one of the most practical and widely used devices in history. This series carries on this historic design style with clear water glass and period authentic Matte Black finish.

HCWO dimension represents the distance from the center of the junction box to the highest point of the fixture.

W	Н	EXT.	HCWO	WEIGHT	ADDITIONAL DETAILS
6″	14″	7″	2″	2 lbs.	
6″	14″			2 lbs.	3′ of chain

FARMSTEAD



W I K S H I R E

Reminiscent of turn of the century gas lights, the Wikshire collection is crafted with the same high quality and historical attributes of that period. Crackled blown glass diffuses the light while a Coffee Bronze finish exudes warmth and tradition.



W	Н	EXT.	HCWO	WEIGHT	ADDITIONAL DETAILS
9″	21″	10″	10″	5 lbs.	
11″	22″	10″	10″	6 lbs.	
11″	18″	8″		6 lbs.	3′ of chain
11″	23″	8″		5 lbs.	

WORTHINGTON

Welcome guests with the charm of a classic lantern. Constructed of solid cast aluminum, this collection has reeded detailing, clear seedy glass, and a Weathered Rust finish.

0 0

R





41999/2





ITEM NO. BULB 41999/2 (2) 60W Med. 42000/1 (1) 60W Med. 42001/2 (2) 60W Cand. 42002/3 (3) 60W Cand. 42003/3 (3) 60W Cand. 42004/2 (2) 60W Cand.

HCWO dimension represents the distance from the center of the junction box to the highest point of the fixture.

BURLINGTON JUNCTION

Located on the Eastern shore of Lake Champlain between the Adirondack and Green Mountains, Burlington is charming and idyllic. This series was inspired by this quaint city by the lake that prides itself in the arts. The fine craftsmanship of this collection is evident in the cast aluminum details and scrollwork. Finished in Hazelnut Bronze, this series is available with amber scavo glass.

LED option LED option available. When ordering include -LED after item number.

W	Н	EXT.	HCWO	WEIGHT	ADDITIONAL DETAILS
12″	6″	-	17-18	8 lbs.	
7″	18″	10″	6″	5 lbs.	
9″	23″	12″	8″	8 lbs.	
11″	28″	15″	10″	13 lbs.	
11″	24″			10 lbs.	3′ of chain
9″	22″			6 lbs.	







ITEM NO.	BULB
42030/1	(1) 60W Med.
42031/2	(2) 60W Cand.
42032/3	(3) 60W Cand.
42033/3	(3) 60W Cand.
42034/2	(2) 60W Cand.
42035/1	(1) 60W Med.
42036/1	(1) 60W Med.
42037/2	(2) 60W Med.

BARRINGTON GATE

The design of this series draws its inspiration from historic English Manor houses throughout the Southern region. The traditional design of the cast aluminum framework is accentuated with a Hazelnut Bronze finish and designer water glass.



W	н	EXT.	HCWO	WEIGHT	ADDITIONAL DETAILS
7″	18″	10″	8″	6 lbs.	
9″	24″	13″	11″	12 lbs.	
11″	28″	15″	10″	17 lbs.	
11″	24″			12 lbs.	3′ of chain
9″	22″			8 lbs.	
7″	13″	9″	4″	5 lbs.	
5″	10″	7″	3″	3 lbs.	
12″	6″	_	_	8 lbs.	





TUSCANY COAST

The seaside resort of Marina di Piestrasanta offers wonderful landscapes in a relaxing atmosphere. This series is a dedication to the refined details that abound throughout this coastal resort. This series is crafted from cast aluminum with a durable Weathered Charcoal finish and clear seeded glass.

ITEM NO.	BULB
42060/1	(1) 60W Med.
42061/2	(2) 60W Cand.
42062/3	(3) 60W Cand.
42063/3	(3) 60W Cand.
42064/2	(2) 60W Cand.
42065/1	(1) 60W Med.

W	Н	EXT.	HCWO	WEIGHT	ADDITIONAL DETAILS
7″	14″	10″	6″	5 lbs.	
9″	18″	12″	8″	9 lbs.	
10″	22″	14″	12″	15 lbs.	
11″	19″			11 lbs.	3′ of chain
9″	19″		_	7 lbs.	
6″	9″	7″	3″	3 lbs.	





GLENDALE

The beauty of water glass is encased in a Regal Bronze, cast aluminum frame with a decorative top cap that has ribbed detailing which adds to the classic allure Complete your outdoor presentation with a versatile array of coordinating fixtures in this series for stunning curb appeal.

ITEM NO.	BULB
45000/1	(1) 100W Med.
45001/1	(1) 100W Med.
45002/1	(1) 100W Med.
45003/1	(1) 100W Med.
45004/1	(1) 100W Med.
45005/1	(1) 100W Med.



W	Н	EXT.	HCWO	WEIGHT	ADDITIONAL DETAILS
7″	13″	8″	10″	2 lbs.	
9″	16″	10″	13″	3 lbs.	
7″	14″	7″	8″	2 lbs.	
9″	18″	12″	10″	4 lbs.	그는 이 소설, 소설, 동품 등
11″	11″			3 lbs.	
9″	17″			3 lbs.	





ADDITIONAL DETAILS





ITEM NO.	BULB
45020/1	(1) 60W Med.
45021/2	(2) 60W Cand.
45022/3	(3) 60W Cand.
45023/2	(2) 60W Cand.

RIVERDALE

BULB

(1) 60W Med.

(1) 60W Med.

ITEM NO.

22030/1

22031/1

This outdoor collection is made from solid Brushed Brass for excellent outdoor durability. The clean lined frame supports curved and beveled glass panels, revealing a slender silhouette.

18″

MAX. H EXT. HCWO WEIGHT

8″

8″

3 lbs.

5 lbs.

This classic outdoor design incorporates a beautifully detailed backplate and timeless arching arm that holds a flowing, blown water glass body. Constructed of durable cast aluminum and finished in Regal Bronze.



V V		LAI.		VILIGI II	
8″	16″	10″	8″	5 lbs.	
10″	22″	14″	10″	7 lbs.	
12″	27″	16″	16″	10 lbs.	
10″	21″			5 lbs.	

LAFAYETTE





WELLINGTON PARK

The Wellington Park collection has a hexagonal shaped design with arching seedy glass panels held by a scrolled cast aluminum frame. A Weathered Charcoal finish enhances its stately character.

45050/1 (1) 100W Med. (1) 100W Med. 45051/1 45052/1 45053/1 (1) 100W Med. 45054/1

W	Н	EXT.	HCWO	WEIGHT	ADDITIONAL DETAILS
8″	14″	9″	8″	4 lbs.	
9″	17″	11″	10″	4 lbs.	
13″	22″	14″	12″	7 lbs.	
9″	19″	-	-	7 lbs.	3′ of chain
9″	21″		<u>-</u>	3 lbs.	







									ITEM NO.	BULB	W	Н	MAX. H	EXT.	HCWO	WEIGHT	ADDITIONAL DETAILS
ITEM NO.	BULB	W	Н	MAX. H	EXT.	HCWO	WEIGHT	ADDITIONAL DETAILS	5726-C	(2) 60W Cand.	7″	14″		5″	8″	4 lbs.	
46190/1	(1) 100W Med.	9″	15″		6″	8″	5 lbs.		5727-C	(3) 60W Cand.	8″	25″	<u>–</u>	7″	8″	10 lbs.	

C O V I N A

This classic outdoor wall mount has an arched top with stepped detail and clear glass panels. The cast aluminum and steel frame is distinguished by a rich Matte Black finish.

PROVINCIAL

Solid brass lanterns in Charcoal finish with water glass.





FORGED PROVINCIAL

Lantern collection in Charcoal finish with water glass.



47050/2



ITEM NO.	BULB	W	Н	MAX. H	EXT.	HCWO	WEIGHT	ADDITIONAL DETAILS
47050/2	(2) 60W Cand.	7″	14″		5″	10″	4 lbs.	
47051/3	(3) 60W Cand.	8″	23″		7″	12″	7 lbs.	
47052/2	(2) 60W Cand.	10″	18″		6″	10″	6 lbs.	
47053/3	(3) 60W Cand.	13″	22″		5″	12″	8 lbs.	
47054/3	(3) 60W Cand.	12″	23″		7″	12″	10 lbs.	









FORGED BROOKRIDGE

Lantern collection in Charcoal finish with water glass.

ITEM NO.	BULB	W	Н	MAX. H	EXT.	HCWO	WEIGHT	ADDITIONAL DETAILS
47100/1	(1) 60W Med.	6″	12″		7″	6″	4 lbs.	
47101/2	(2) 60W Cand.	8″	24″		10″	14″	9 lbs.	
47102/3	(3) 60W Cand.	10″	30″		12″	15″	14 lbs.	
47103/4	(4) 60W Cand.	13″	37″		14″	17″	21 lbs.	
47104/3	(3) 60W Cand.	8″	23″	95″	-		7 lbs.	3′ of chain
47105/3	(3) 60W Cand.	8″	23″				5 lbs.	







47066/3

FORGED LANCASTER

Lantern collection in Charcoal finish with water glass.

ITEM NO.	BULB	W	Н	MAX. H	EXT.	HCWO	WEIGHT	ADDITIONAL DETAILS
47061/2	(2) 60W Cand.	10″	18″	_	6″	11″	7 lbs.	
47062/3	(3) 60W Cand.	11″	29″				17 lbs.	
47063/2	(2) 60W Cand.	9″	26″	_	12″	13″	12 lbs.	
47064/3	(3) 60W Cand.	11″	35″		14″	17″	20 lbs.	
47065/2	(2) 60W Cand.	7″	22″	- 17	9″	10″	8 lbs.	
47066/3	(3) 60W Cand.	11″	27″	101″			16 lbs.	3′ of chain





47065/2



FORGED JEFFERSON

Lantern collection in Charcoal finish with water glass.

 ITEM NO.
 BULB
 W

 47070/2
 (2) 60W Cand.
 6"

 47071/2
 (2) 60W Cand.
 7"

 47072/3
 (3) 60W Cand.
 9"

 47073/3
 (3) 60W Cand.
 11"

 47074/3
 (3) 60W Cand.
 9"

 47075/3
 (3) 60W Cand.
 9"



N	Н	MAX. H	EXT.	HCWO	WEIGHT	ADDITIONAL DETAILS
5″	11″		4″	7″	3 lbs.	
711	19″		6″	13″	5 lbs.	
?"	22″		7″	13″	8 lbs.	
]″	27″		9″	16″	11 lbs.	
?"	22″	96″			8 lbs.	3′ of chain
?"	23″				8 lbs.	



ITEM NO.	BULB	W	Н	EXT.	HCWO	WEIGHT	ADDITIONAL DETAILS
701-C	(2) 40W Cand.	6″	11″	4″	7″	6 lbs.	
702-C	(2) 60W Cand.	7″	18″	6″	12″	9 lbs.	
704-C	(3) 60W Cand.	9″	22″	7″	14″	14 lbs.	
706-C	(3) 60W Cand.	11″	27″	9″	14″	14 lbs.	

5720-C (1) 60W Med. 5721-C (2) 60W Cand. 5722-C (3) 60W Cand. 5723-C (3) 60W Cand.

JEFFERSON

Solid brass lanterns in Charcoal finish with water glass.



W	Н	EXT.	HCWO	WEIGHT	ADDITIONAL DETAILS
8″	13″	10″	7″	6 lbs.	
10″	17″	12″	9″	10 lbs.	
12″	20″	14″	11″	12 lbs.	
12″	22″			15 lbs.	

LANDINGS Solid brass lanterns in Charcoal finish with water glass.



ITEM NO.	BULB	W	Н	EXT.	HCWO	WEIGHT	ADDITIONAL DETAILS
6710-C	(1) 60W Med.	8″	20″	12″	10″	11 lbs.	
6711-C	(2) 60W Cand.	10″	26″	13″	11″	15 lbs.	
6712-C	(3) 60W Cand.	12″	33″	15″	14″	25 lbs.	

MANOR

Solid brass lanterns in Charcoal finish with water glass.

5214-C

5215-C

(1) 60W Med.

(2) 60W Cand.

(3) 60W Cand.

(3) 60W Cand.

5214-C

5215-C

5216-C

5217-C



VV	Н	EXI.	HCWO	WEIGHT	ADDITIONAL DETAILS
7″	15″	8″	5″	6 lbs.	
8″	22″	10″	10″	14 lbs.	
11″	31″	13″	15″	22 lbs.	
11″	29″		-	20 lbs.	

BRISTOL Solid brass lanterns in Charcoal finish with beveled glass.







TAOS

Hand forged iron lanterns in Espresso finish with seeded glass.

ITEM NO.	BULB	W	Н	EXT.	HCWO	WEIGHT	ADDITIONAL DETAILS
8449-E	(2) 60W Cand.	6″	19″	10″	11″	10 lbs.	
8450-E	(2) 60W Cand.	8″	21″	12″	11″	13 lbs.	
8451-E	(3) 60W Cand.	10″	26″	13″	13″	19 lbs.	
8453-E	(3) 60W Cand.	10″	23″			15 lbs.	
8454-E	(3) 60W Cand.	10″	21″			16 lbs.	













ITEM NO.	BULB	W	Н	MAX. H	EXT.	HCWO	WEIGHT	ADDITIONAL DETAILS
45080/1	(1) 100W Med.	8″	17″		11″	8″	5 lbs.	
45081/1	(1) 100W Med.	10″	21″		12″	10″	7 lbs.	
45082/1	(1) 100W Med.	12″	24″		14″	13″	13 lbs.	
45083/1	(1) 100W Med.	7″	15″	53″			6 lbs.	3′ of chain
45084/1	(1) 100W Med.	8″	21″				4 lbs.	

ORLEAN

The Orlean collection, finished in Hazelnut Bronze, features a solid cast aluminum design with a carved, detailed backplate and an elegantly scrolled arm. Clear glass sits inside a scrolled motif lantern body.



HCWO dimension represents the distance from the center of the junction box to the highest point of the fixture.



45080/1



45084/1



Made from cast aluminum, the Logansport collection has a highly decorative body with a Hazelnut Bronze finish complimented by warm champagne water glass.





1768



|--|--|

W	Н	MAX. H	EXT.	HCWO	WEIGHT	ADDITIONAL DETAILS
3″	18″		9″	11″	4 lbs.	
0″	22″		11″	13″	5 lbs.	
]″	24″		14″	15″	8 lbs.	
9″	21″				4 lbs.	
0″	20″	58″			4 lbs.	3′ of chain



A N I S E

Classically inspired, the Anise collection has a solid cast aluminum construction with clear seedy glass and a Textured Matte Black finish. The end of the arm has a soft petal floral design while a draping detail around the glass adds a traditional flair.



 ITEM NO.
 BULB
 W

 45075/1
 (1) 100W Med.
 7"

 45076/1
 (1) 100W Med.
 10

 45077/3
 (3) 60W Cand.
 11

 45078/1
 (1) 100W Med.
 9"

 45079/1
 (1) 100W Med.
 9"



N	Н	MAX. H	EXT.	HCWO	WEIGHT	ADDITIONAL DETAILS
7″	17″	—	10″	8″	4 lbs.	
0″	22″	_	12″	9″	5 lbs.	
1″	26″		14″	12″	7 lbs.	
?″	16″	56″			4 lbs.	3′ of chain
?″	20″				4 lbs.	



Hand forged iron lanterns in Castle Bronze finish with water glass.

This three light post light will add the feeling of a small European village to your landscape. A Charcoal finish adds antique charm.



















45101CHRC



ITEM NO.	W	Н	WEIGHT	ADDITIONAL DETAILS	ITEM NO.	W	Н	WEIGHT	ADDITIONAL DETAILS
1000-C	6″	5″	1 lb.	Charcoal	43003GH	6″	3″	1 lb.	Graphite
1001-C	6″	10″	1 lb.	Charcoal	43003HB	6″	3″	1 lb.	Hazelnut Bronze
43001HB	3″	84″	5 lbs.	Hazelnut Bronze	43003WC	6″	3″	1 lb.	Weathered Charcoal
43001WC	3″	84″	5 lbs.	Weathered Charcoal	45100CHRC	10″	73″	5 lbs.	Charcoal finish
43003AGB	6″	3″	1 lb.	Aged Bronze	45101CHRC	14″	7″	3 lbs.	Charcoal finish
43003CB	6″	3″	1 lb.	Clay Bronze	45102CHRC	3″	4″	1 lb.	Charcoal finish

OUTDOORACCESSORIES





GAS LANTERNS





MARYVILLE

Solid brass gas lanterns in Aged Copper finish with matte black accents and tempered glass for safety with a brass control valve for flame adjustment.



NATURAL GAS FLAME

ITEM NO.	LIGHT SOURCE	W	Н	EXT.	HCWO	WEIGHT	ADDITIONAL DETAILS
7900-WP	Gas nozzle	10″	36″	18″	16″	25 lbs.	
7905-WP	Gas nozzle	14″	27″	10″	10″	12 lbs.	
7907-WP	Gas nozzle	14″	34″	12″	17″	42 lbs.	
7909-WP	Gas nozzle	8″	29″	12″	14″	16 lbs.	
7911-WP	Gas nozzle	8″	36″	10″	21″	42 lbs.	
7913-WP	Gas nozzle	10″	20″	11″	8″	9 lbs.	
7915-WP	Gas nozzle	10″	27″	11″	15″	42 lbs.	이 것이 같아요. 것은 것은 것 같아요.
7941-WP	Gas nozzle	9″	17″	7″	7″	15 lbs.	

Gas Lanterns are set up for use with natural gas, can be special ordered for use with propane.





Gas Lanterns are set up for use with natural gas, can be special ordered for use with propane.





MARYVILLE



NATURAL GAS FLAME


ITEM NO.	LIGHT SOURCE
7906-WP	Gas nozzle
7908-WP	Gas nozzle
7910-WP	Gas nozzle
7912-WP	Gas nozzle
7914-WP	Gas nozzle
7916-WP	Gas nozzle







W	Н	EXT.	HCWO	WEIGHT	ADDITIONAL DETAILS
14″	30″	_	_	42 lbs.	
15″	34″	-	-	42 lbs.	
8″	32″			42 lbs.	
9″	36″	—	-	42 lbs.	
10″	23″			42 lbs.	
11″	27″			42 lbs.	





G R A N D E I S L E

Solid brass gas lanterns in Aged Copper finish with matte black accents and tempered glass for safety with a brass control valve for flame adjustment.



NATURAL GAS FLAME

LIGHT SOURCE 7921-WP 7923-WP Gas nozzle 7927-WP Gas nozzle 7929-WP 7933-WP Gas nozzle 7935-WP 7940-WP

Gas Lanterns are set up for use with natural gas, can be special ordered for use with propane.

W	Н	EXT.	HCWO	WEIGHT	ADDITIONAL DETAILS
15″	23″	16″	10″	42 lbs.	
15″	29″	16″	17″	42 lbs.	
8″	15″	10″	8″	42 lbs.	
8″	27″	10″	15″	42 lbs.	
10″	18″	12″	9″	42 lbs.	
10″	25″	12″	16″	42 lbs.	
14″	24″	16″	11″	42 lbs.	
14″	31″	16″	18″	42 lbs.	
8″	16″	7″	7″	15 lbs.	

HCWO dimension represents the distance from the center of the junction box to the highest point of the fixture.





G R A N D E I S L E



GAS FLAME

ITEM NO.	LIGHT SOURCE
7922-WP	Gas nozzle
7924-WP	Gas nozzle
7926-WP	Gas nozzle
7928-WP	Gas nozzle
7930-WP	Gas nozzle
7932-WP	Gas nozzle
7934-WP	Gas nozzle
7936-WP	Gas nozzle

Gas Lanterns are set up for use with natural gas, can be special ordered for use with propane.



W	Н	EXT.	HCWO	WEIGHT	ADDITIONAL DETAILS
15″	25″	—	/ - I	42 lbs.	
16″	30″			42 lbs.	
8″	18″		-	42 lbs.	
9″	22″		-	42 lbs.	
10″	22″	-	_	42 lbs.	
11″	25″			42 lbs.	
14″	27″		-	42 lbs.	
15″	31″			42 lbs.	



7904-WP Decorative side scroll shown mounted to gas lantern

ITEM 7904-WP

U

BAYOU

7917-WP

7918-WP

7919-WP

7920-WP

Gas nozzle

Gas nozzle

Gas nozzle

Solid brass gas lanterns in Aged Copper finish with matte black accents and tempered glass for safety with a brass control valve for flame adjustment.

30″

13″

Gas Lanterns are set up for use with natural gas, can be special ordered for use with propane.

HCWO dimension represents the distance from the center of the junction box to the highest point of the fixture.


23 lbs.

42 lbs.

42 lbs.

21 lbs.

GAS LA









LANTERN ACCESSORY

Side scroll option available for gas lantern collections.







will look great in every room in your home. With four finish options and various configurations, just about any application is possible.





CLICKPLATES[™] The Customizable Outlet Cover

Introducing decorative outlet covers customizable to your receptacle configuration. "We've got you covered" with the most popular models and finishes. Quality cast metal construction will add a finishing touch to your decor. Available in Antique Brass, Brushed Brass, Antique Platinum, and Aged Bronze finishes.




2



4



Insert plates together








Cover any configuration



Easy installation with unlimited combinations!



Each item comes individually packaged with six (6) in each package.



End W: 2.25″ H: 4.75″

Each item comes individually packaged with six (6) in each package.

2506AP







MEDALLONS Decorative Elements For The Ceiling

HARRINGTON ROSS

M1023WH



PENNINGTON



PENNINGTON







M1018AE M1018W M1019A M1019W M1020A M1020V M1023W

M1024W





M1020AB	

M NO.	W	ADDITIONAL DETAILS
В	18″	Antique Bronze finish
/H	18″	White finish
В	28″	Antique Bronze finish
/H	28″	White finish
В	36″	Antique Bronze finish
/H	36″	White finish
/H	27″	White finish
/H	22″	White finish

A C A N T H U S



APOLLO





BRITTANY





C O R I N N A



M1013WH

M1000W M1000A M1010W M1003W M1011W M1011A M1013W

M1013A





M1013AB

M NO.	W	ADDITIONAL DETAILS
/H	11″	White finish
В	11″	Antique Bronze finish
/H	32″	White finish
/H	19″	White finish
/H	33″	White finish
В	33″	Antique Bronze finish
/H	33″	White finish
В	33″	Antique Bronze finish

C A M P I O N E





M1001AB

C O R I N T H I A N







MELON REED



M1001A M1005\ M1005A M1006V M1006A M1009W M1009A

FLORAL WREATH



A CONTRACTOR OF





M1009AB

M NO.	W	ADDITIONAL DETAILS
VH	16″	White finish
\B	16″	Antique Bronze finish
VH	22″	White finish
\B	22″	Antique Bronze finish
VH	24″	White finish
ιB	24″	Antique Bronze finish
VH	32″	White finish
ſВ	32″	Antique Bronze finish

BROOKDALE





ENGLISH STUDY











M1022WH

M1008W M1008A M1002W M1002A M1012W M1012A

M1022W M1022A



M1002AB

M1022AB

M NO.	W	ADDITIONAL DETAILS
/H	30″	White finish
В	30″	Antique Bronze finish
/H	18″	White finish
В	18″	Antique Bronze finish
/H	24″	White finish
В	24″	Antique Bronze finish
/H	32″	White finish
В	32″	Antique Bronze finish

HILLSPIRE



(1) 50



M1007WH









M1007W

M1007A M1017W M1017A M1004W M1004A

M1014W

M1014A

LAURELDALE







M1014AB

M NO.	W	ADDITIONAL DETAILS
/H	24″	White finish
В	24″	Antique Bronze finish
/H	51″	White finish
В	51″	Antique Bronze finish
/H	21″	White finish
В	21″	Antique Bronze finish
/H	30″	White finish
В	30″	Antique Bronze finish

em Number	Page	ltem Number	Page	ltem Number	Page	Item Number	Page	Item Number	Page	Item Number	Page	Item Number	Page	Item Numb
3	194	<u>08096-AGB</u>	158	10159/6+3	352	10422/1	594	11400/1	562	11642/3	<u>576</u>	11785/5+5	187	14260/1
	202	08097-AGB	158	10160/1	346	10423/1	<u> </u>	11401/2	<u> </u>	11643/4	<u> </u>	11790/1	545	14261/1
	218	<u>08098-AGB</u>	161	10162/6	346	10424/1	594	11402/3	562	11650/1	83	11791/2	545	14262/3
	206	08099-AGB	159	10167/6	106	10429/1	387	11415/1	560	11651/2	83	11792/3	545	14270/1
	334	<u>081-TB-01</u>	296	10169/1	603	10431/1	151	11416/2	560	11652/3	83	11793/4	545	14271/1
	259	081-TB-03	285	10172/1	475	10432/1	594	11417/3	560	11653/4	83	11800/1	544	14272/1
	175	081-TB-04	296	10173/3	475	10433/1	594	11430/1	529	11654/2	83	11801/2	544	14273/1
	272	<u>081-TB-07</u>	281	10174/5	475	10434/1	<u> </u>	11431/2	529	11655/3	82	11802/3	544	14280/1
	175	081-TB-09	296	10192/4	98	10435/1	595	11432/3	529	11656/5	82	11803/4	544	14281/2
	175	<u>081-TB-10</u>	293	10193/6	98	10436/1	<u> </u>	11436/1	340	11660/1	570	11805/12+6	266	14282/3
	175	<u>081-TB-12</u>	297	10208/1	607	10437/1	<u> </u>	11437/2	340	11661/2	570	11806/20+6+3	266	14283/4
	175	<u>081-TB-13</u>	291	10220/1	608	10438/1	<u> </u>	<u>11438/3</u>	340	11662/3	570	<u>11810/2</u>	120	14284/1
3	381	<u>081-TB-17</u>	297	<u>10222/1COC</u>	610	10440/1	<u> </u>	11440/2	490	11663/4	570	<u>11811/3</u>	120	14285/1
	381	<u>081-TB-19</u>	297	10223/1	610	<u>10441/1</u>	<u> </u>	11441/2	490	11670/1	571	11820/2	120	14286/2
3	381	<u>081-TB-21</u>	297	10231/6	106	10442/1	605	11445/3	490	11671/2	571	<u>11821/3</u>	120	14290/1
;	381	<u>081-TB-28</u>	297	10240/1	<u>599</u>	10445/1	<u> </u>	11450/2	491	11672/3	571	<u>11825/3</u>	61	14291/1
C	70	<u>08100-AGB</u>	159	10241/6	106	10450/1	<u> </u>	11451/2	490	<u>11673/4</u>	571	<u>11826/4</u>	61	<u>14292/3</u>
	284	<u>08101-AGB</u>	158	10242/1	<u> </u>	10451/1	<u> </u>	11453/3	43	<u>11680/1</u>	261	11827/5	60	14300/1
-01	295	08103-AGB	158	10243/1	591	10455/1	619	11463/3	43	11681/2	261	11830/6	436	14301/3
3-03	284	08160-MBG	722	10245/1	590	10456/1	619	11464/2	491	11682/3	261	12002/1	256	14302/3
04	295	08161-MBG	723	10246/1	590	10457/1	619	11465/3	489	11683/4	261	12008/1	256	14305/1
07	281	08162-MBG	723	10247/1	598	10458/1	619	11475/1	340	11684/1	260	12017/1	256	14306/1
-09	295	<u>08163-MBG</u>	722	10248/1	<u> </u>	10460/1	609	<u>11479/1</u>	340	<u>11685/1</u>	260	12023/2	199	<u>14307/1</u>
10	293	08169-MBG	723	10249/1	598	10464/1	598	11480/3	492	11686/6	260	12024/5	198	14310/1
12	295	1000-C	782	10253/1	608	10465/1	607	11481/4	492	11690/2	209	12025/6	199	14311/1
13	291	1001-C	783	10254/1	609	10466/1	603	11515/1	522	11691/4	209	14000/1+1	225	14312/1
-17	295	10030/1	549	10256/1	608	10467/1	602	11516/2	522	11692/3	208	14003/1	225	<u>1470/1</u>
-19	295	10031/2	549	10260/1	347	10474/1	<u> </u>	11517/3	522	11693/2	209	14004/1+1	225	1471/2
21	295	10032/3	549	10261/2	347	10476/1	603	<u>11518/4</u>	522	11694/4	209	14005/5+5	225	<u>1472/3</u>
-28	295	10070/1	565	10263/6	347	10477/1	602	11540/6	228	11695/8	209	14006/8+4+4	224	1474/1
01	639	10071/2	565	10270/2	384	10480/1	265	11545/9	437	11696/6+3	208	14040/1	<u>689</u>	<u>1475/6</u>
-03	284	10072/3	565	<u>10271/3</u>	384	10481/3	265	11546/16	437	11700/3	307	14050/1	405	<u>1476/6+3</u>
-04	639	10073/1	643	10272/4	384	10482/4	<u> 265</u>	<u>11547/19</u>	436	<u>11701/4</u>	307	<u>14051/3</u>	405	<u>1477/1</u>
-07	281	10076/1	611	10280/2	385	10483/5	264	<u>11551/2</u>	228	11702/4	306	14052/6	405	<u>1477/8R-CA</u>
09	639	10077/1	609	<u>10281/3</u>	385	<u>110-1</u>	615	11554/1	228	11705/1	210	14060/1	461	1478/2
-10	293	10079/1RV	611	10282/4	385	<u>110-8R-BL</u>	627	11560/2	433	11706/1	210	14061/2	461	<u>15015/2</u>
-12	639	10088/1	667	10291/1	653	<u>11000/2</u>	207	11561/6	433	<u>11710/6</u>	193	14062/3	461	15025/2
-13	290	10089/1	611	10292/1	652	<u>11001/1</u>	207	11562/10	433	<u>11711/8</u>	193	14063/6	460	15030/2
-17	639	101-1	618	10293/1	652	<u>11055/4</u>	511	<u>11563/15</u>	432	11720/6	192	14120/1	410	<u>15031/3</u>
-19	639	10106/1	653	10303/3	467	11200/1	<u> </u>	11580/1	573	11721/8	192	<u>14121/1</u>	410	15032/4
21	639	10108/1	652	<u>10313/3</u>	467	<u>11201/3</u>	<u> </u>	11581/2	573	<u>11725/LED</u>	441	14122/4	410	<u>15033/1</u>
3-28	639	10109/1	652	10326/2	107	11210/1	650	11582/3	573	11727/LED	441	14123/6	410	15034/6
-01	656	10112/1	655	10327/3	107	11218/3	305	11583/4	573	<u>11728/LED</u>	441	14130/1	170	15035/5
-03	285	10113/2	353	10328/3	107	11220/1	650	11584/1	191	11729/LED	442	14131/4	170	15036/8+4
3-04	656	10119/3	353	10329/5	107	11225/2	492	11585/2	191	11730/LED	442	14134/6	170	15037/8+8
-07	281	10120/3	352	10330/1TB	603	11226/2	491	11586/4	191	11731/LED	442	14190/1	144	15040/2
3-09	656	10121/6	353	10331/1	150	11227/3	491	11587/6	191	11750/15	435	14191/1	144	15041/3
10	293	10122/2	346	10331/3HAMB	622	11228/1	457	11590/1	572	11751/19	435	14192/1	144	15042/5
12	656	<u>10123/6</u>	346	10332/1	<u>591</u>	11229/2	<u> </u>	<u>11591/2</u>	572	<u>11752/24</u>	435	14200/1	337	<u>15043/6+3</u>
3	291	10125/5	474	<u>10333/1</u>	<u> </u>	11230/3	457	11592/3	572	<u>11753/29</u>	435	14201/1	337	<u>15044/12+</u>
17	<u> </u>	10126/2	105	10341/1	619	11233/3	445	<u>11593/4</u>	572	<u>11754/31</u>	434	14202/2	337	<u>15081/3</u>
-19	<u> </u>	10127/3	105	<u>10342/1</u>	619	11237/1	305	<u>11595/1</u>	355	<u>11760/2</u>	354	14203/5	337	<u>15083/5</u>
-21	<u> </u>	10128/3	105	<u>10343/1</u>	619	11264/1	<u> </u>	11596/2	355	<u>11761/3</u>	355	14204/4+4	336	<u>1510/1</u>
28	656	<u>10129/5</u>	105	<u>10360/1</u>	105	11265/2	<u> </u>	<u>11597/3</u>	355	<u>11762/1</u>	354	14205/4+4	336	<u>1511/2</u>
03	285	10130/5+5+5	104	<u>10370/1</u>	383	11266/3	<u> </u>	11598/4	355	<u>11763/3</u>	354	14210/1	59	<u>1513/2</u>
07	281	10139/2SLV	<u> </u>	<u>10371/1</u>	387	11267/4	<u> </u>	11600/1	<u> </u>	<u>11764/6+3</u>	354	14211/3	<u> </u>	<u>1515/2</u>
0	292	10139/2WHT	515	10380/1	383	11280/1	535	11601/2	575	11770/2	240	14212/3+1	59	1520/1
3	290	10140/2	515	10392/4	99	11281/2	535	11602/3	575	11771/3	241	14213/4+1	58	15900/1
Н	282	10141/1	605	10393/6	99	11282/3	535	11603/4	575	11772/6	241	14214/5+1	58	15901/4
3H	283	10142/1	605	<u>10411/3</u>	382	11283/4	<u>535</u>	11620/1	524	<u>11773/8</u>	238	14240/1	144	15902/5
ВН	283	<u>10143/1</u>	603	10412/1	383	11284/2	<u> 191</u>	11621/2	524	<u>11774/3</u>	241	14241/1	145	<u>15903/8</u>
вн	282	<u>10144/1FS</u>	607	<u>10413/4</u>	382	11285/1	190	11622/3	524	<u>11775/5</u>	238	14242/1	144	<u>15904/14</u>
СВ	662	10147/1	<u> </u>	10414/1	<u> </u>	11286/4	190	11623/4	524	<u>11776/6+3</u>	240	14243/3	145	<u>15974/5</u>
-AB	286	10150/1DR	671	10415/1	383	11287/6	190	11630/1	525	11777/8+4	239	14244/6	145	15975/8
BC	289	10150/1PC	671	10416/1	383	11288/6	190	11631/2	525	11780/2	186	14250/1	339	15976/1
-AGB	160	<u>10151/1DR</u>	<u> </u>	<u>10418/3</u>	387	11360/9	<u> </u>	11632/3	525	<u>11781/4</u>	187	14251/3	339	<u>15986/1</u>
-AGB	160	10151/1PC	657	10419/1	387	11361/8+6	258	11633/4	525	11782/5	187	14252/4+4	338	16011/1
AGB	160	10152/1DR	519	10420/4	386	11365/1	211	11640/1	576	11783/5	186	14253/6+5	339	16012/3
		10152/1PC	519	10421/1	618	11366/6+3	211	11641/2	576	11784/7	186	14259/5	164	16050

	Page	ltem Number	Page	ltem Number	Page	ltem Number	Page
1620/2	371	17231/1	126	<u>194-WD-G6</u>	680	22031/1	754
6239/5	<u> </u>	17232/1	126	<u>194-wD-Go</u> 1990/3	<u>680</u> 456	<u>22031/1</u> 22040/2	<u>754</u> 319
624/6	371	17235/1	129	<u>1991/1</u>	456	<u>22041/8</u>	319
6240/8	200	17240/2	127	200-MN	518	2391/1	257
16241/2	201	17241/1	126	20000/1	606	2392/2	257
16242/1	201	<u>17242/1</u>	127	20001/1	612	<u>2395/3</u>	257
16243/4	201	17245/1	129	20005/1	375	<u>2396/5</u>	257
16244/6	201	17248/1	121	20006/5	375	2400/2	206
16245/6	205	<u>17250/2</u>	127	20007/3	374	2402/6	206
16550/1	368	<u>17251/1</u>	126	20008/3	375	2404/6+6	206
<u>16551/2</u>	368	<u>17252/1</u>	127	20009/5	374	<u>2420/1</u>	221
16552/3	368	<u>17255/1</u>	129	20058/2	251	2424/2	220
<u>168-SN</u>	689	17258/1	121	20059/4	251	2425/3	220
<u>17016/1</u>	358	17260/1	<u> </u>	20061/2	<u> </u>	2426/1	221
<u>17019/4</u>	360	17261/2	563	20064/1	621	2431/6	220
17020/1	365	17262/3	563	20064/3	622	2434/12	221
17021/2	365	17263/4	563	20075/3	247	245-BK	273
17023/3	365	1743/2	369	20089/3	251	247-BK	273
17024/4	365	17640/1	369	20100/2	491	2490/1	219
17026/1	362	17641/2	369	20101/3	491	2493/4	217
<u>17027/1</u>	<u>362</u>	17642/3	369	20131/3	491	2494/6	219
17029/4	<u> </u>	17643/4	369	<u>20150/1</u>	370	2495/6	219
<u>17042/1ALM</u>	<u> </u>	17645/3	<u> </u>	20151/2	370	2496/6+4	217
<u>17047/1</u>	358	17646/5	367	20152/3	370	<u>2490/0+4</u> 2497/6+3+6	210
17050/1	<u> </u>	17647/5	<u> </u>	20154/6	370	2500AB	798
<u>17051/2</u>	<u> </u>	17648/6+3	366	20155/6	370	2500AB 2500AGB	798
<u>17051/2</u> 17052/3	<u> </u>	<u>17048/0+3</u> 18093/1	243	20155/6 20160/12L	469	2500AGB 2500AP	<u> </u>
<u>17052/3</u> <u>17053/1</u>	<u> </u>	<u>18093/1</u> 18094/3	243	20160/12L 20160/12R	469	2500AP 2500BR	<u> </u>
		<u>18094/3</u> <u>18096/3</u>				2500BR 2501AB	<u> </u>
17054/1	<u> </u>		243	20160/20R	468		
17080/1	<u> </u>	<u>18111/2</u>	234	<u>20160/4</u>	468	2501AGB	799
17081/2	<u> </u>	<u>18112/3</u>	234	202-CL	<u> </u>	2501AP	799
17082/3	550	<u>18113/5</u>	234	205-WM	<u> </u>	2501BR	798
17083/4	550	<u>18123/1</u>	235	21005/2	518	<u>2502AB</u>	<u> </u>
<u>17100/1</u>	561	<u>18124/4</u>	235	21007/2	<u> </u>	<u>2502AGB</u>	799
17101/2	561	<u>18125/5</u>	235	21008/2	<u> </u>	2502AP	798
17102/3	561	<u>18130/2</u>	233	<u>2150/1</u>	217	<u>2502BR</u>	<u> </u>
17103/4	561	<u>18132/3</u>	233	2151/2	217	2503AB	798
17130/1	547	18133/1	232	2152/3	217	2503AGB	799
17131/3	547	18134/4	232	2153/4	217	2503AP	799
17132/4	547	18135/5	232	2154/1	216	2503BR	798
<u>17150/1</u>	<u> </u>	18140/2	236	2155/2	216	2504AB	798
<u>17151/2</u>	<u> </u>	18141/1	237	2156/2	216	2504AGB	799
<u>17152/1</u>	<u> </u>	18142/3	237	2157/3	216	2504AP	799
<u>17153/1</u>		<u>18142/5</u>	230	2161/6	215		798
<u>17153/1</u> 17154/2	<u> </u>	<u>18143/5</u> <u>18144/3</u>	237	<u>2163/6</u>	215	<u>2504BR</u> 2505AB	<u> </u>
	<u> </u>						
17155/2	<u> </u>	<u>18145/5</u>	237	2164/6+3	215	2505AGB	799
17156/1	669	<u>18147/8+4</u>	236	<u>2165/8+4</u>	214	2505AP	799
17160/1	669	<u>182-AC-M2</u>	<u> </u>	<u>2166/10+5</u>	214	2505BR	798
17161/2	669	<u>190-1-BK-G1</u>	<u> </u>	2180/2	227	<u>2506AB</u>	<u> </u>
17165/1	450	<u>190-1-BK-M</u>	679	<u>2181/3</u>	227	<u>2506AGB</u>	799
<u>17166/3</u>	450	<u>190-1-SN-G1</u>	<u> </u>	2183/6	226	<u>2506AP</u>	799
<u>17170/1</u>	419	<u>190-1-SN-M</u>	679	<u>2184/6+3</u>	227	<u>2506BR</u>	<u> </u>
<u>17171/3</u>	419	<u>190-11-TB-T8</u>	676	22000/2	316	<u>2507AB</u>	<u> </u>
<u>17180/1</u>	528	<u>190-P-BK-G1</u>	678	22001/6	316	<u>2507AGB</u>	799
17181/2	528	19000/1	391	22002/2	317	2507AP	799
17182/3	528	19003/6	391	22003/2	317	<u>2507BR</u>	798
17183/4	<u> </u>	19030/2	471	22004/4	317	2508AB	798
<u>17190/1</u>	413	19031/1	471	22005/2	315	2508AGB	799
<u>17195/1</u>	423	19033/5	471	22006/3	315	2508AP	799
<u>17196/1</u>		<u>19033/3</u> 19060/2	471	22008/3	315	2508AP 2508BR	
	423						<u> </u>
17200/1	425	<u>19061/1</u>	470	22011/3	314	<u>251-BK</u>	273
<u>17201/1</u>	424	<u>19063/5</u>	470	22012/4	314	<u>2580/1</u>	602
17205/1	<u> </u>	<u>19065/3</u>	470	22013/8	314	<u>2581/1</u>	602
17208/1	122	<u>191-TB</u>	<u> </u>	22016/2	318	<u>2582/1</u>	602
17210/1	425	19100/4	446	22020/1	101	<u>2583/1</u>	602
<u>17211/1</u>	424	<u>19101/4</u>	448	22021/3	101	<u>2595/1</u>	456
17220/1	425	19102/4	447	22025/1	313	26000/2	673
17221/1	424	19103/4	449	22026/3	313	<u>26001/1</u>	673
							673
<u>17230/2</u>	127	<u>194-WD-G1</u>		<u> </u>	<u> </u>	<u>680</u> <u>22030/1</u> <u>754</u>	<u>680</u> <u>22030/1</u> <u>754</u> <u>26004/1</u>

Item Number	Page	ltem Number	Page	Item Number	Page	Item Number	Page
21770/4	101	414 214	400	12020/1	707	45147/1	701
<u>1778/6</u> 1779/6+3	<u> </u>	<u>416-3M</u> 41999/2	<u> </u>	<u>43020/1</u> 44005/6	<u> </u>	<u>45147/1</u> 45148/1	<u> </u>
780/6	182	42000/1	746	45000/1	753	45150/1	711
1781/8	182	42001/2	747	45001/1	753	<u>45151/1</u>	710
1790/1	24	42002/3	746	<u>45002/1</u>	752	<u>45152/1</u>	710
31791/1	25	42003/3	747	<u>45003/1</u>	752	<u>45153/1</u>	711
31792/1	<u> </u>	42004/2	747	45004/1	752	<u>45154/1</u>	711
<u>31801/3</u>	269	<u>42005/1</u>	730	<u>45005/1</u>	753	<u>46000/1</u>	<u> </u>
<u>31802/4</u> <u>31803/6</u>	<u> </u>	<u>42006/1</u> 42007/1	<u>730</u> 730	<u>45010/1</u> 45011/1	<u> </u>	<u>46000/8R 46005/1</u>	<u> </u>
31804/5	268	42030/1	730	<u>45012/1</u>	718	46007/1	<u> </u>
31805/5	268	42031/2	748	45013/1	719	46008/1	147
31811/3	271	42032/3	748	45014/1	719	46008/3L	623
31812/4	271	42033/3	749	45020/1	755	46009/1	147
31813/6	271	42034/2	749	45021/2	755	46010/1	597
31814/5	270	42035/1	748	45022/3	755	46014/1	146
31815/5	270	42036/1	749	45023/2	755	46017/1	146
31820/6	64	42037/2	749	45030/1	733	46018/1	146
31821/12	65	<u>42060/1</u>	751	<u>45031/1</u>	733	<u>46019/1</u>	146
3341/2	213	42061/2	751	45032/1	733	46020/1	309
3343/3	212	<u>42062/3</u>	750	45040/1	732	<u>46021/3</u>	309
3344/6	213	42063/3	751	45041/1	732	46022/4	309
3345/8+4	212	42064/2	751	<u>45042/1</u>	732	46023/1	147
348-VA	279	42065/1	750	<u>45050/1</u>	<u> </u>	46024/1	147
361-VA	280	42095/1	704	<u>45051/1</u>	757	46030/1	670
<u>362-VA</u>	278	42096/2	704	<u>45052/1</u>	756	46031/3	<u> </u>
<u>363-VA</u>	279	42100/1	713	45053/1	757	46040/2	189
<u>366-VA</u>	278	<u>42101/1</u>	713	45054/1	757	46044/4	189
<u>369-VA</u> <u>381-AC</u>	<u> </u>	<u>42102/1</u> 42103/1	712 713	<u>45070/1</u> <u>45071/1</u>	<u> </u>	<u>46045/6</u> <u>46046/3</u>	<u> </u>
<u>381-AC</u> <u>381-BK</u>	728	42103/1	713	45072/1	776	46047/6	188
3820/2	223	42105/1	712	<u>45073/1</u>	777	46048/6+3	188
<u>3821/3</u>	223	42106/2	712	<u>45074/1</u>	777	46049/8+6	189
3822/4	223	42140/1	709	45075/1	779	46060/1	327
3823/1	223	42141/1	709	45076/1	778	46061/3	327
3824/2	222	42142/2	708	45077/3	778	46062/6	327
3825/3	223	42145/1	709	45078/1	779	46063/8	326
3826/5	222	42146/1	709	45079/1	779	46100/2	113
385-AC	726	42170/1	717	45080/1	775	46101/3	113
385-BK	727	<u>42171/1</u>	716	45081/1	774	46102/2	112
388-AC	726	42172/1	717	45082/1	774	46103/3	112
<u>388-BK</u>	727	42173/1	717	45083/1	775	46104/3	113
<u>389-AC</u>	726	42180/1	715	45084/1	775	<u>46105/3</u>	112
389-BK	727	<u>42181/1</u>	715	<u>45085/1</u>	705	<u>46107/1</u>	599
<u>3L-CHR</u>	623	<u>42182/1</u>	714	45086/1	705	46110/2	<u> </u>
<u>3L-OB</u>	623	<u>42183/1</u>	715	45087/1	705	<u>46111/3</u>	117
<u>3L-SN</u>	623	<u>42184/1</u>	715	<u>45089/3</u>	781	46112/2	116
<u>3T-CHR</u>	622	42253/2	732	<u>45090/1</u>	702	<u>46113/3</u>	116
<u>3T-OB</u>	622	42260/1	703	<u>45091/1</u>	702	<u>46114/3</u>	117
<u>3T-SN</u>	622	42261/1	703	<u>45092/1</u>	702	<u>46115/3</u>	116
4000/2	254	42284/1	738	<u>45095/1</u>	<u> </u>	46120/2	111
4001/3	254	42285/1	738	<u>45096/1</u>	<u> </u>	<u>46121/3</u>	<u> </u>
4002/5	254	42286/1	738	<u>45097/1</u>	<u>721</u>	46122/2	110
4003/6+3	<u> </u>	<u>42395/1</u>	704	45100CHRC	783	46123/3	110
4010/2	<u> </u>	42396/2	704	45101CHRC	783	46124/3	111
<u>4011/3</u>	<u> </u>	42405/1	731	45102CHRC	783	46125/3	110
4012/5	<u> </u>	42406/1	731	<u>45105/1</u>	742	46130/2	115
4013/6+3	<u> </u>	<u>426-1M</u>	667	<u>45110/1</u>	725	<u>46131/3</u>	115
4021/1	<u> </u>	426-1WS	667	<u>45111/1</u>	724	46132/2	114
4040/3	<u> </u>	43001HB	783	45112/1	724	46133/3	114
4041/3	256	43001WC	783	<u>45113/1</u>	725	<u>46134/3</u>	115
<u>4050/2</u>	<u> </u>	43003AGB	782	<u>45114/1</u>	725	<u>46135/3</u>	<u> </u>
4051/1	<u> </u>	43003CB	782	45130/LED	706	<u>46156/1</u>	<u> </u>
4052/3	<u> </u>	43003GH	<u> </u>	45131/LED	706	<u>46157/2</u>	<u> </u>
4053/3	<u> </u>	43003HB	782	45132/LED	706	46158/3	<u> </u>
4054/5	252	<u>43003WC</u>	<u> </u>	45133/LED	706	<u>46161/1</u>	<u> </u>
<u>406-1</u>	<u> </u>	<u>43010/1</u>	707	45144/1	<u> </u>	46162/1	<u> </u>
<u>413-AS</u>	<u> </u>	<u>43016/1</u> <u>43017/1</u>	743 743	<u>45145/1</u> <u>45146/1</u>	<u> </u>	<u>46170/1</u> <u>46171/1</u>	<u> </u>
416-1							

Item Number	Page	Item Number	Page	ltem Number	Page	Item Number	Page
(500.4.3	171	(/100.1	50	((10) 0	47	((000/1	00
<u>65004-1</u> 65006-1	<u> </u>	<u>66180-1</u> <u>66181-1</u>	<u> </u>	<u>66431-2</u> <u>66432-1</u>	<u> </u>	<u>66890/1</u> <u>66891/1</u>	<u>23</u> 22
<u>65007-5</u>	<u> </u>	<u>66182-3</u>	<u>55</u>	<u>66433-1</u>	<u> </u>	<u>66892/1</u>	23
<u>6501/2</u>	359	<u>66183-5</u>	53	<u>66435-3</u>	<u> </u>	<u>66893/4</u>	23
6502/3	359	<u>66185/1</u>	551	66441-2	47	<u>66894/6</u>	22
<u>65049-1</u>	70	<u>66186/2</u>	551	<u>66442-1</u>	46	<u>66910/4</u>	76
<u>65051-1</u>	71	<u>66187/3</u>	551	<u>66443-1</u>	39	66911/6	76
<u>65060-1</u>	69	<u>66188/4</u>	551	66445-3	51	66912/10	77
<u>65061-1</u>	<u>68</u>	<u>66190-1</u>	163	66460/1	267	66920/2	304
65070-1	<u> </u>	<u>66191-3</u>	163	66513-1	37	<u>66921/8</u>	304
<u>65071-1</u>	<u> </u>	<u>66194-1</u>	<u>162</u>	66514-1	40	66930/1	403
<u>65072-1</u>	<u> </u>	<u>66195-3</u>	163	66515-1	40	66931/4	403
<u>65073-1</u>	<u> </u>	<u>66196-3</u>	162	66516-1	<u> </u>	66940/1	402
<u>65080-1</u>	<u> </u>	<u>66197-5</u>	<u> </u>	<u>66523-1</u>	37	<u>66941/4</u>	402
<u>65081-1</u>	<u> </u>	<u>66210-1</u>	152	<u>66524-1</u>	<u> </u>	<u>66945/1</u>	169
<u>65090-1</u>	<u> </u>	<u>66211-1</u>	153	<u>66525-1</u>	<u> </u>	<u>66950/1</u>	404
<u>65150-2</u>	<u> </u>	<u>66212-2</u>	<u> </u>	<u>66526-1</u>	<u>40</u>	<u>66951/3</u>	404
<u>65151-3</u>	<u> </u>	<u>66213-3</u>	153	<u>66533-1</u>	37	<u>66955/1</u>	<u> </u>
<u>6550/1</u>	<u> </u>	<u>66214-4</u> <u>66215-3</u>	<u> </u>	<u>66543-1</u> <u>66630-1</u>	<u> </u>	<u>67010-1</u> <u>67011-2</u>	<u> </u>
<u>6551/2</u> 6552/3	<u> </u>	<u>66215-3</u>	<u>50</u> 152	<u>66631-2</u>	<u> </u>	<u>67012-3</u>	<u> </u>
<u>6552/3</u> 66092-3	<u> </u>	<u>66217-1</u>	<u> </u>	<u>66631-2</u> <u>66632-1</u>	<u> </u>	<u>67012-3</u> 67020-1	<u> </u>
<u>66093-4</u>	<u> </u>	<u>66221-1</u>	152	<u>66633-1</u>	<u>44</u> <u>38</u>	<u>67020-1</u> <u>67021-2</u>	<u> </u>
<u>66110-1</u>	<u> </u>	<u>66225-3</u>	<u>152</u> <u>50</u>	<u>66635-3</u>	<u> </u>	<u>67021-2</u> <u>67022-3</u>	<u> </u>
<u>66111-2</u>	<u> </u>	<u>66234-1</u>	<u> </u>	<u>66670-1</u>	<u> </u>	<u>67040/1</u>	<u> </u>
<u>66112-1</u>	45	<u>66235-3</u>	<u> </u>	<u>66671-1</u>	<u>55</u>	<u>67041/1</u>	133
<u>66113-1</u>	<u> </u>	<u>66245-3</u>	<u> </u>	<u>66672-3</u>	<u>55</u>	<u>67041/1</u>	133
<u>66114-1</u>	34	<u>66250-1+1</u>	<u> </u>	<u>66673-5</u>	<u> </u>	<u>67045/1</u>	132
<u>66115-3</u>	48	<u>66254-2</u>	<u> </u>	<u>66700-1</u>	<u>52</u> 736	<u>67046/1</u>	132
<u>66118-1</u>	35	<u>66265-3</u>	174	66702-1	736	<u>67051/1</u>	133
<u>66119-1</u>	42	<u>66280-2</u>	100	<u>66751-1</u>	43	<u>67056/1</u>	132
<u>66120-3</u>	42	<u>66282-6</u>	100	<u>66760-1</u>	43	67060/1	134
<u>66121-2</u>	45	<u>66310-3</u>	310	<u>66761-1</u>	43	<u>67061/1</u>	134
<u>66122-1</u>	44	<u>66311-3</u>	310	<u>66771-1</u>	43	<u>67062/1</u>	134
<u>66123-1</u>	38	<u>66315/1</u>	118	<u>66780-1</u>	43	<u>67063/1</u>	<u>134</u> 134
<u>66124-1</u>	<u> </u>	<u>66316/1</u>	118	<u>66781-1</u>	43	<u>67066/1</u>	132
<u>66125-3</u>	48	<u>66317/1</u>	118	<u>66800-1</u>	<u> </u>	<u>6710-C</u>	770
<u>66128-1</u>	35	<u>66322-4</u>	<u> </u>	<u>66810-1</u>	138	<u>6711-C</u>	770
<u>66130-1</u>	<u> </u>	<u>66323-4</u>	<u> </u>	<u>66812-1</u>	138	<u>6712-C</u>	770
<u>66131-2</u>	<u> </u>	<u>66325/1</u>	118	<u>66813-1</u>	138	<u>67712-1</u>	
<u>66132-1</u>	44	<u>66326/1</u>	<u> </u>	<u>66815-1</u>	138	<u>67713-1</u>	36
<u>66133-1</u>	38	<u>66335-3</u>	<u> </u>	<u>66816-1</u>	138	<u>67722-1</u>	41
<u>66134-1</u>	34	<u>66345/1</u>	130	66817-1	139	<u>67723-1</u>	36
<u>66135-3</u>	<u> </u>	<u>66346/1</u>	131	<u>66818-1</u>	139	<u>67732-1</u>	41
<u>66138-1</u>	35	66350/1	119	66820-1	136	67733-1	36
<u>66139-1</u>	42	<u>66351/1</u>	119	<u>66822-1</u>	136	67742-1	41
<u>66141-2</u>	45	<u>66355/1</u>	130	<u>66823-1</u>	136	67743-1	36
<u>66142-1</u>	44	66356/1	131	66825-1	136	69029-1	<u> </u>
<u>66143-1</u>	38	<u>66360/1</u>	119	<u>66826-1</u>	136	69039-1	155
<u>66144-1</u>	34	<u>66361/1</u>	119	66827-1	137	69040-1	154
66145-3	49	<u>66365/1</u>	130	66828-1	137	69042-1	155
<u>66148-1</u>	35	<u>66366/1</u>	131	<u>66833-1</u>	137	69043-1	154
66149-1	42	<u>66370/1</u>	135	<u>66843-1</u>	139	69044/1	156
66150-1	53	<u>66371/1</u>	135	66850/1	30	69045/1	156
66151-1	55	66375/1	130	66851/1	32	69050-1	154
66152-3	54	<u>66376/1</u>	131	66852/1	31	69052-1	155
<u>66153-5</u>	52	<u>66380/3</u>	511	<u>66853/1</u>	33	<u>69053-1</u>	154
<u>66155-3</u>	49	<u>66410-1</u>	47	<u>66860/1</u>	30	69054/1	156
<u>66159-1</u>	42	<u>66411-2</u>	47	<u>66861/1</u>	32	<u>69055/1</u>	156
66160-1	53	66412-1	46	66862/1	31	6H-OB	625
<u>66161-1</u>	55	<u>66413-1</u>	39	66863/1	33	<u>6H-SN</u>	625
<u>66162-3</u>	<u> </u>	<u>66415-3</u>	<u> </u>	<u>66870/1</u>	<u>30</u>	<u>6R-CHR</u>	626
<u>66163-5</u>	<u> </u>	<u>66418/2</u>	<u> </u>	<u>66871/1</u>	<u>88</u> 32	<u>6R-OB</u>	626
<u>66165-3</u>	49	<u>66419/3</u>	107	66872/1	<u> </u>	<u>6R-SN</u>	626
<u>66170-1</u>	53	66421-2	<u> </u>	<u>66873/1</u>	33	6RC-CHR	<u> </u>
<u>66171-1</u>	<u> </u>	<u>66422-1</u>	<u> </u>	<u>66880/1</u>	<u> </u>	6RC-OB	<u> </u>
<u>66172-3</u>	<u> </u>	<u>66423-1</u>	<u> </u>	<u>66881/1</u>	<u> </u>	<u>BRC-DB</u> <u>BRC-SN</u>	<u> </u>
<u>66173-5</u>	<u> </u>	<u>66425-3</u>	<u> </u>	<u>66882/1</u>	<u> </u>	70000-1CW	<u> </u>
<u>66175-3</u>	<u> </u>		<u> </u>				
	005	<u>66430-1</u>	47	<u>66883/1</u>	33	<u>70000-1HB</u>	640



U LAZY SUSAN

lazysusanusa.com

A PURE CELEBRATION OF STYLE

Discover the beauty of nature and the elegance of modern design. Extraordinary design and superior craftsmanship create an enchanting collection of home accessories.



DIM ND dimondlighting.com

PORTABLE TABLE AND FLOOR LAMPS

Inspired by poetry of light and acclaimed for the elegance with which they are executed, Dimond table and floor lamps transcend the boundaries of innovations and style.



ACCENT FURNITURE, WALL DECOR & ACCESSORIES

Distinctive, innovative & design-driven home furnishings and accessories that uncover styles of the future, while revitalizing themes from the past.





LIGHTING FIXTURES

Lighting fixtures for discerning customers that inspire creativity and reflect a commitment to quality, innovation and style.





HANDMADE FURNITURE

For over 30 years, the GuildMaster brand has represented the finest in handmade accent furniture. Crafted in solid mahogany using Old World techniques, each piece is truly one of a kind.





DECORATIVE MIRRORS

Mirror Masters Company is proud to support many of the most prestigious home furnishing retailers with our products and services, as well as many of the top hospitality projects around the globe.



HOSPITALITY elkhospitality.com

HOSPITALITY INDUSTRY

ELK Hospitality offers a full range of styles across multiple product categories including lighting fixtures, lamps, furniture, wall décor and decorative accessories.

COORDINATE YOUR DECOR WITH ELK BRANDS WHOLE HOME SOLUTIONS

12 Willow Lane / Nesquehoning, PA 18240 / Tel: 800-613-3261 / Fax: 866-613-3264 www.elkgroupinternational.com / sales@elkgroupinternational.com

Atlanta / Dallas / High Point / Las Vegas / New York / Hong Kong / Toronto







LED LIGHTING

With over 50 years of experience and passion creating sophisticated lighting fixtures. We are inspired by the latest in design and technology to conceive functional and premium quality products.

CORNERST

cornerstonelighting.com

CONTRACT LIGHTING

A compact, yet versatile and stylish range of lighting designed with the builder and specifier in mind that allows mix and match capabilities across collections.



Permanent Showrooms

Design Studio 12 West 32nd Street, 11th floor / New York, NY 10001