



HX Series

Horizontal Recessed

Ceiling Fan Coil

Cased and Uncased available

1-1/2 - 3 Tons Cooling

0 - 10 kW Electric Heat






The space-saving HX Series fan coil is only 10" high (11" with enclosure), allowing it to recess in a ceiling. Recessed ceiling fan coils save valuable floor space and eliminate costly "equipment" closets.

The **HX** series is compatible with most splitsystem condensing units and heat pumps (heat pumps with electric heat require field added kit - see P. 2).

All **HX** fan coils include a 240/24V transformer and are completely prewired with 0 to 10 kW of electric heat. A sloped drain pan allows positive drainage of condensate.

For **HX** fan coils factory installed within an enclosure, add "-C" after **the kW** in the model number. For instance, ordering model **18HX5-C** will include an **18HX5** factory installed in a # **9EHX01** enclosure. A optional solid or louvered panel can be used with the C model. (see "Enclosures with Ceiling Panels" on P. 3).

(1) First Co's customer is ultimately responsible for confirming which fan coil models are compatible with selected outdoor unit(s) and which expansion valves (if any) are required. To determine certified indoor/outdoor matches, go to www.firstco.com or contact the factory.



HX Fan Coil



Optional Access Panel (non-louvered shown) (see P. 3 for information)

STANDARD FEATURES:

- Drain pan has 3/4" NPT primary and secondary (overflow) fittings 240V motor, 24V controls
- Highly efficient copper tube/aluminum fin heating and cooling coils. Cooling coil has
 a piston-type metering device or factory or field installed R410A TXV (non-bleed type).
 Contact factory for correct match with outdoor unit.
- Insulated and coated galvanized steel drain pan is sloped for proper drainage.
- Cabinet air leakage is no more than 2% when tested in accordance with ASHRAE 193.



Optional Insulated Enclosure (see P. 3 for information)



Matching Access Panel for Enclosure (non-louvered shown) (see P. 3 for information)

OPTIONAL FEATURES:

- Attractive off-white return air / access panel with captive screws (panels can be field painted)
- **IAQ filter panels** (see P. 3)
- Fully insulated enclosure with matching ceiling panel (enclosure can be pre-installed). Also allows for ducted return air.
- Heat pump kit for all HX models with electric heat (#942-1) (field installed)
- Factory or field installed R410 TXV (non-bleed type)
- Condensate overflow switch (# **\$\$3**) (Field installed)
- Enclosure (Cap" kit for above the ceiling installation (P. 4)
- Optional bolt on Merv-13 rated filter box for cased units.

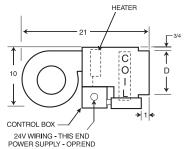
1-1/2 THROUGH 3 TONS

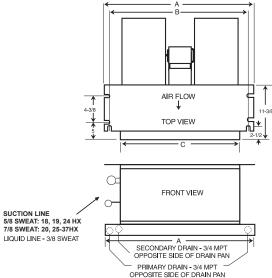
In keeping with its policy of continuous progress and product improvement, First Co. reserves the right to make changes without notice. Maintenance for all First Co. products is available under "Product Maintenance" at www.firstco.com.



Approved for installation with 0" clearance to combustible materials

(See P. 4 for Model Numbers)





PERFORMANCE DATA											
UNIT MODEL		NOM. NOM		HEAT Kw			TOTAL AMPS	MIN. CIR. AMPACITY		(2) MAX FUSE	
		CFM	BTUH	208V	240V	втин	AIVIPS	208V	240V	208V	240V
18HX	-5 -6	600	18,000	2.3 3.8	5 6	17,000 20,500	22.8 27.0	25 30	30 35	25 30	30 35
19HX & 20HX	-0-51 -3 -5 -6 -8	600	18,000	2.3 3.8 4.5 6.0	3 5 6 8	10,200 17,000 20,500 27,300	1.0 13.5 21.8 26.0 34.3	2 15 24 29 38	2 18 30 35 47	15 15 25 30 40	15 20 30 35 50
24, 25HX & 26, 28HX	-0-59 -3 -5 -6 -8 -10	800	24,000	2.3 3.8 4.5 6.0 7.5	3 5 6 8 10	10,200 17,000 20,500 27,300 34,100	2.0 14.5 22.8 27.0 35.3 43.6	3 16 25 29 39 48	3 20 30 35 47 55	15 20 25 30 40 50	15 20 30 35 50 60
30, 31HX & 32HX	-0-63 -3 -5 -6 -8 -10	1000	30,000	2.3 3.8 4.5 6.0 7.5	3 5 6 8	10,200 17,000 20,500 27,300 34,100	2.0 14.5 22.8 27.0 35.3 43.6	3 16 25 29 39 48	3 20 30 35 47 55	15 20 25 30 40 50	15 20 30 35 50
36HX & 37HX	-0-70 -3 -5 -6 -8 -10	1200	36,000	2.3 3.8 4.5 6.0 7.5	3 5 6 8 10	10,200 17,000 20,500 27,300 34,100	2.8 15.3 23.6 27.8 36.1 44.5	4 18 27 31 40 49	4 20 30 35 46 56	15 20 30 35 40 50	15 20 30 35 50 60

(1)	Αll	BTUH	heating	ratings at	: 240V -	derate	heating	capacities l	by 25% for 208V	

(2) Maximum fuse or HACR-type circuit brea	ıker.
--	-------

BLOWER DATA											
UNIT	MOTOR		CFM vs. EXTERNAL STATIC PRESSURE								
MODEL	HP (240V)	0.00	0.05	0.10	0.15	0.20	0.25	0.30			
18HX	1/8	810	775	740	705	670	640	610			
19HX	1/8	820	785	750	715	680	650	620			
20HX	1/8	850	815	780	745	710	670	630			
24, 28HX	1/4	910	875	840	805	770	730	690			
25HX	1/4	930	895	860	825	790	750	710			
26HX	1/4	960	925	890	850	810	770	730			
30, 31HX	1/4	1110	1075	1040	990	940	900	860			
32HX	1/4	1170	1140	1110	1075	1040	1000	960			
36HX	1/3	1410	1370	1330	1290	1250	1210	1170			
37HX	1/3	1460	1420	1380	1340	1300	1250	1200			

PHYSICAL DIM	PHYSICAL DIMENSIONS								
MODEL	Α	В	С	D					
18HX 19HX 24HX	37-1/4	34-11/16	30	6-1/2					
20HX 25HX 30HX	43-1/4	40-11/16	36	6-1/2					
26HX 31HX 36HX	49-1/4	46-11/16	42	6-1/2					
28HX 32HX 37HX	56-1/4	53-11/16	49	6-1/2					

EXPANSION VALVE KITS (Heat pump or cooling only)					
PART NO.	TYPE	FOR			
9EVR410-1	R410A	18 - 37HX (1-1/2 - 3 TON)			

- (1) Above expansion valve kits are approved for both cooling only (non heat pump) or heat pump applications.

 (2) Valves are non-bleed type. Field added.
- Hard start kit may be required
- (3) Valves have screw-on connections.
- (4) Field installed.

HEAT PUMP KIT (FIELD INSTALLED)					
PART NO.	DESCRIPTION				
942-1	KIT FOR HX MODELS WITH ELECTRIC HEAT				

NOTE: Heat pump kit <u>must</u> be field installed for all HX models with electric heat. 0 kW models do not require kit. Contact the factory for compatibility match with condensing unit.

(1) Add .05 static when enclosure is used.

CEILING ACCESS PANELS - For HX's installed without enclosure





965-1, 966-1, 967-7

967

967-1

967-6

967-7

26, 31, 36HX

28, 32, 37HX

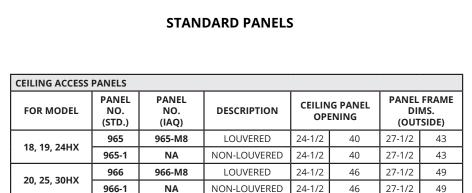
967-M8

NA

967-6-M8

NA

965, 966, 967, 967-6 (Louvers may differ from picture) Louvered panels accept 20x20x1" filter (field supplied)



LOUVERED

NON-LOUVERED

LOUVERED

NON-LOUVERED

24-1/2

24-1/2

24-1/2

24-1/2



965-M8
(accepts 1-20x30x1 filter)
 # 966-M8, 967-M8
(accepts 2-20x20x1 filter)
 # 967-6-M8
(accepts 2-20x25x1 filter)
(GlasFloss ® Industries Series
HV filter or equivalent is

recommended)

IAQ PANELS



ENCLOSURES WITH CEILING PANELS - Panels are sold separately for cased and uncased units.

52-1/2

52-1/2

60

60

27-1/2

27-1/2

27-1/2

27-1/2

55-1/2

55-1/2

63

63

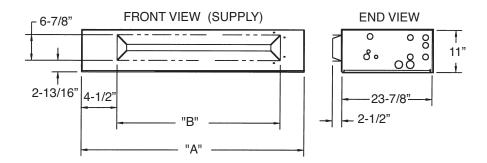
CEILING PANEL	CEILING PANEL / ENCLOSURE INFORMATION										
FOR MODEL	ENCLOSURE NO.	DIMENSION			PANEL PANEL NO. NO.		DESCRIPTION	CEILING PANEL OPENING		PANEL FRAME DIMS (OUTSIDE)	
	NO.	Н	w	D	(STD.)	(IAQ)	(2)	W	L	W	L
18 , 19, 24HX	9EHX01	X01 11 39-3/4		23-7/8	965	965-M8*	LOUVERED	24-1/2	40	27-1/2	43
18 , 19, 24⊓X	SEHAUI	''	39-3/4	25-776	965-1	NA	NON-LOUVERED	24-1/2	40	27-1/2	43
20 25 2011	9EHX02	11	45-3/4	23-7/8	966	966-M8*	LOUVERED	24-1/2	46	27-1/2	49
20, 25, 30HX		11	45-5/4	25-776	966-1	NA	NON-LOUVERED	24-1/2	46	27-1/2	49
26, 31, 36HX	9EHX03	11	51-3/4	23-7/8	967	967-M8*	LOUVERED	24-1/2	52-1/2	27-1/2	55-1/2
20, 31, 3011	9EHA03	11	31-3/4	23-776	967-1	NA	NON-LOUVERED	24-1/2	52-1/2	27-1/2	55-1/2
20 22 2741	9EHX04	11	E0 2/4	22.7/0	967-6	967-6-M8*	LOUVERED	24-1/2	60	27-1/2	63
28, 32, 37HX	958704	11	58-3/4	23-7/8	967-7	NA	NON-LOUVERED	24-1/2	60	27-1/2	63

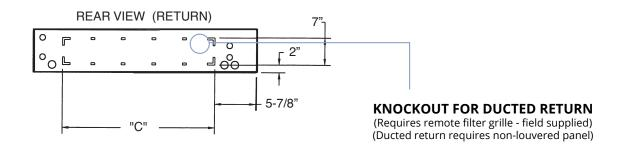
NOTES

- (1) Panels do not mount to cases. See framing detail on page 5
- (2) Panels are sold separately from cases or cased units
- (*) Add -2 to end of panel number for panel that accepts 2" filter.

(See Panel Pictures Above)

ENCLOSURES WITH CEILING PANELS (CONT.) - Panels are sold separately for cased and uncased units.





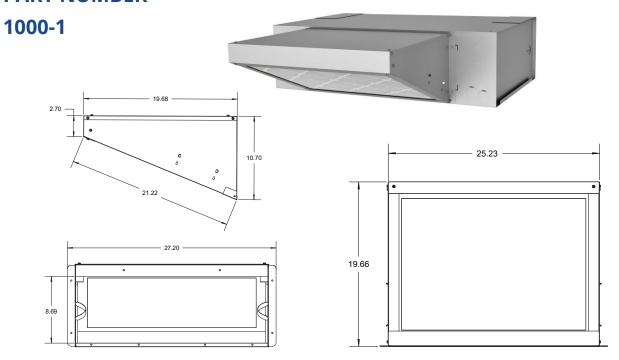


Picture shown is enclosure with installed HX (Available from the factory as a complete unit)

ENCLOSURE DIMENSIONS							
FOR MODEL	ENCLOSURE NO.	Α	В	С			
18, 19, 24HX	9EHX01	39-3/4	30-5/8	28			
20, 25, 30HX	9EHX02	45-3/4	36-5/8	34			
26, 31, 36HX	9EHX03	51-3/4	42-5/8	40			
28, 32, 37HX	9EHX04	58-3/4	50	46-3/4			

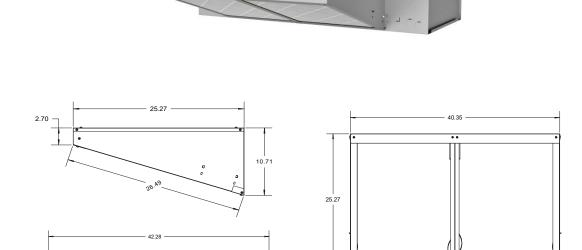
MERV RATED FILTER BOX FOR ENCLOSURES

SINGLE FILTER FOR SIZE 18-30HX AND 9EHX01,9EHX02 PART NUMBER



DOUBLE FILTER FOR SIZE 31-37HX AND 9EHX03,9EHX04 PART NUMBER

1000-2



Note: Add 0.38 static with MERV13 Filter vs 0.30 static with MERV11 Filter (2" Filter)

18.00

1-1/2 THROUGH 3 TONS

MODEL NUMBERS

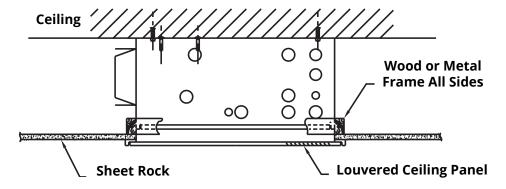
	UNCAS	ED (NO ENCLOSURE)	FACTORY INSTALLED ENCLOSURE			
		FACTORY INSTALLED TXV		FACTORY INSTALLED TXV		
MODEL SIZE (BTU)	MODEL (PISTON)	MODEL (R410 TXV)	MODEL (PISTON)	MODEL (R410 TXV)		
18,000	18HX(*)	18HX(*) R410 TXV	18HX(*)-C	18HX(*)-C R410 TXV		
18,000	19HX(*)	19HX(*) R410 TXV	19HX(*)-C	19HX(*)-C R410 TXV		
18,000	20HX(*)	20HX(*) R410 TXV	20HX(*)-C	20HX(*)-C R410 TXV		
24,000	24HX(*)	24HX(*) R410 TXV	24HX(*)-C	24HX(*)-C R410 TXV		
24,000	25HX(*)	25HX(*) R410 TXV	25HX(*)-C	25HX(*)-C R410 TXV		
24,000	26HX(*)	26HX(*) R410 TXV	26HX(*)-C	26HX(*)-C R410 TXV		
24,000	28HX(*)	28HX(*) R410 TXV	28HX(*)-C	28HX(*)-C R410 TXV		
30,000	30HX(*)	30HX(*) R410 TXV	30HX(*)-C	30HX(*)-C R410 TXV		
30,000	31HX(*)	31HX(*) R410 TXV	31HX(*)-C	31HX(*)-C R410 TXV		
30,000	32HX(*)	32HX(*) R410 TXV	32HX(*)-C	32HX(*)-C R410 TXV		
36,000	36HX(*)	36HX(*) R410A TXV	36HX(*)-C	36HX(*)-C R410 TXV		
36,000	37HX(*)	37HX(*) R410 TXV	37HX(*)-C	37HX(*)-C R410 TXV		

All TXV's are approved for cooling only or heat pump operation (non-bleed type).

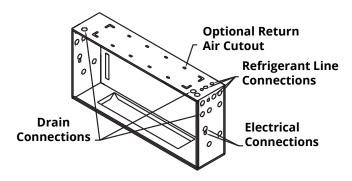
(*) = kW HEAT

Expansion valve requirement depends on the selected outdoor unit. Go to: www.firstco.com or contact the factory for assistance.

ENCLOSURE INSTALLATION SUPPORT FRAMING



ENCLOSURE CONNECTION LOCATIONS



CAP KIT - FOR	CAP KIT - FOR INSTALLATION ABOVE A SUSPENDED CEILING							
PART NO.	FITS ENCLOSURE NO.	FOR UNIT MODEL						
9PHX01	9EHX01	18, 19, 24HX-C						
9PHX02	9EHX02	20, 25, 30HX-C						
9PHX03	9EHX03	26, 31, 36HX-C						
9PHX04	9EHX04	28, 32, 37HX-C						

- (1) Cap kit is an insulated panel that covers the entire bottom opening of the enclosure (requires ducted return)
 (2) Cap kit would be used in lieu of the ceiling panel and mounts
- to the case.



FIRST CO.
P.O. BOX 270969 - DALLAS, TEXAS 75227
PH. (214) 388-5751 | SALES@FIRSTCO.COM
WWW.FIRSTCO.COM