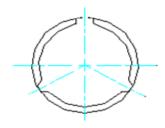
## "A" PROFILE ST SPLIT COUPLER 10" - 60" DIAMETER

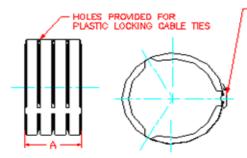
DADT #	DIDE CIZE	Α
PART #	PIPE SIZE	А
0665AA	6 in	4.7 in
	(150 mm)	(119 mm)
1011AA	10 in	5.0 in
	(250 mm)	(128 mm)
1211AA*	12 in	7.7 in
	(300 mm)	(195 mm)
1265AA	12 in	7.7 in
1266AA	(300 mm)	(196 mm)
1565AA	15 in	10.4 in
1566AA	(375 mm)	(263 mm)
1865AA	18 in	10.7 in
1866AA	(450 mm)	(272 mm)
2465AA	24 in	12.6 in
2466AA	(600 mm)	(320 mm)
3065AA	30 in	16.5 in
3066AA	(750 mm)	(419 mm)
3661AA	36 in	21.0 in
3662AA	(900 mm)	(533 mm)
4265AA**	42 in	20.8 in
4266AA**	(1050 mm)	(527 mm)
4865AA**	48 in	21.0 in
4866AA**	(1200 mm)	(533 mm)
6065AA**	60 in	24.0 in
6066AA**	(1500 mm)	(610 mm)

## NOTES:

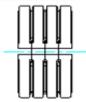
PARTS ENDING WITH "65" OR "61" DO NOT HAVE A GASKET. PARTS ENDING WITH "66" OR "62" ARE THE PREMIUM COUPLING SUPPLIED WITH A GASKET.

- \* PART 1211-11 FOR TWO STAGE SINGLE WALL PIPE ONLY
- \*\* REPRESENTS A TWO-PIECE COUPING SUPPLIED WITH SIX CABLES





-WRAP COUPLING AROUND PIPE ENDS, INSTALL THREE PLASTIC LOCKING CABLES (PART NUMBER 1260-MC) THROUGH HOLES PREMIDED IN COUPLING AND TIGHTEN SECURELY AROUND PIPE \*\*





DRAWING #:	2000A	
DRAWN BY:	JCB	09.05.06
APPROVED BY:	JCB	06.25.07
REVISIONS:	TJR	6/7/2011

NOTE: ALL FITTINGS DIMENSIONS ARE FOR REFERENCE ONLY

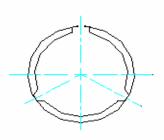
## "H" PROFILE ST SPLIT COUPLER 10" - 60" DIAMETER

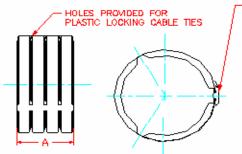
PART#	PIPE SIZE	А
1011AA	10 in (250 mm)	5.0 in (128 mm)
1211AA*	12 in (300 mm)	7.7 in (195 mm)
1265AA	12 in	7.7 in
1266AA	(300 mm)	(196 mm)
1565AA	15 in	10.4 in
1566AA	(375 mm)	(263 mm)
1865AA	18 in	10.7 in
1866AA	(450 mm)	(272 mm)
2465AA	24 in	12.6 in
2466AA	(600 mm)	(320 mm)
3065AA	30 in	16.5 in
3066AA	(750 mm)	(419 mm)
FCCPB360000	36 in	19.1 in
	(900 mm)	(485 mm)
N/A	42 in	23.9 in
19/73	(1050 mm)	(607 mm)
FCCPB480000	48 in	23.9 in
	(1200 mm)	(608 mm)
N/A	60 in	32.0 in
	(1500 mm)	(813 mm)

NOTE:

TOP #: COUPLER ONLY

BOTTOM #: COUPLER WITH GASKET





-WRAP COUPLING AROUND PIPE ENDS, INSTALL THREE PLASTIC LOCKING CABLES (PART NUMBER 1260-MC) THROUGH HOLES PROMDED IN COUPLING AND TIGHTEN SECURELY AROUND PIPE \*\*



DRAWING #:	2000B	
DRAWN BY:	JCB	09.05.06
APPROVED BY:	JCB	06.25.07
REVISIONS:	NJP	06.13.07
-		

NOTE: ALL FITTINGS DIMENSIONS ARE FOR REFERENCE ONLY