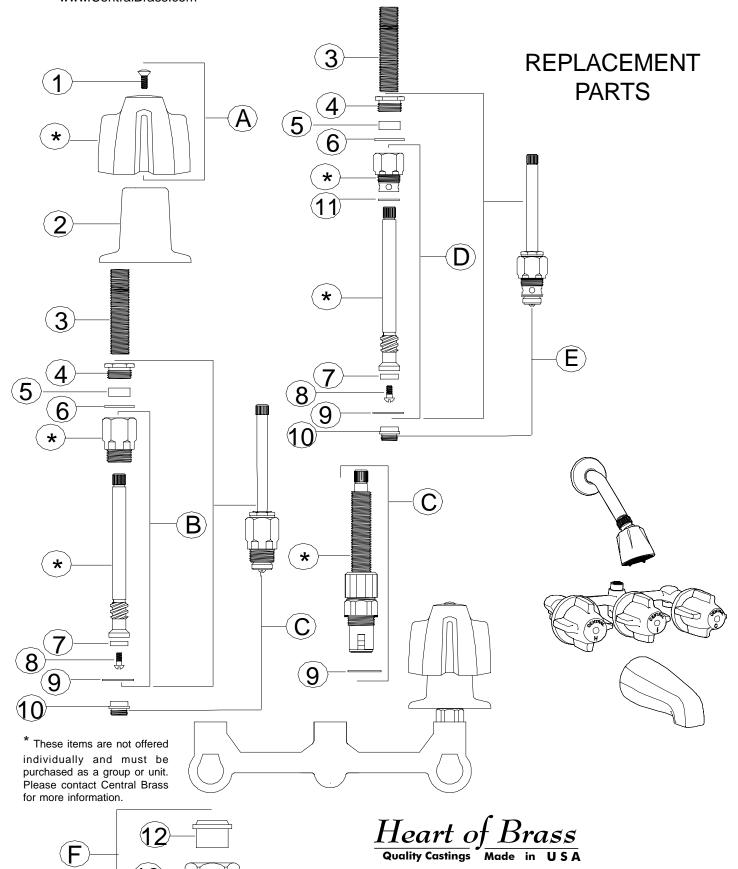
The Easy Choice

2950 East 55<sup>th</sup> St. Cleveland, Ohio 44127 Phone:(216)883-0220 Fax: (216)883-0875 www.CentralBrass.com MODEL NOS. <u>0950</u> <u>0958</u> <u>0968</u> <u>80968</u>

Three-Valve Bath & Shower Fitting
I.P. Unions 8-inch Centers

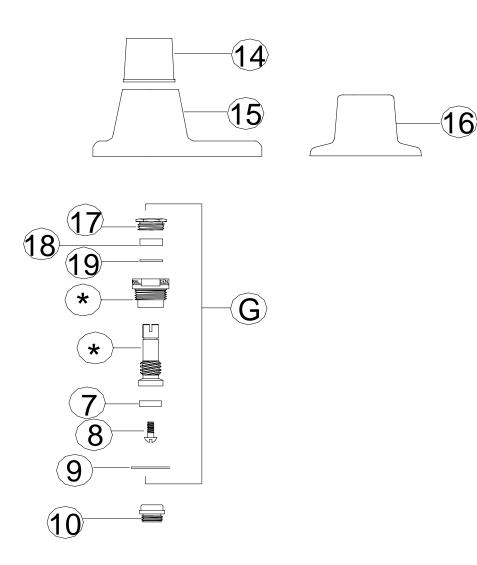


The Easy Choice 2950 East 55<sup>th</sup> St. Cleveland, Ohio 44127 Phone:(216)883-0220 Fax: (216)883-0875 www.CentralBrass.com MODEL NOS. <u>0950</u> <u>0958</u> <u>0968</u> <u>80968</u>

Three-Valve Bath & Shower Fitting
I.P. Unions 8-inch Centers

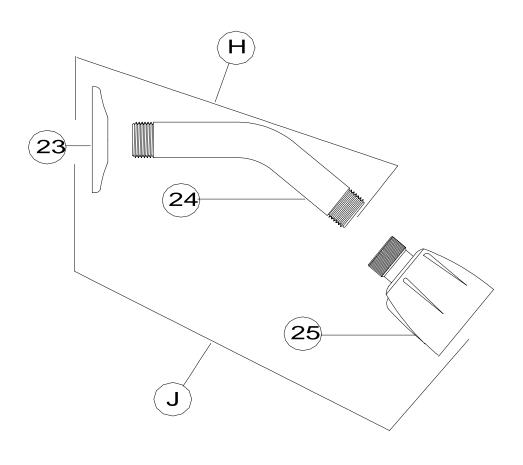
## Parts for Integral Stops

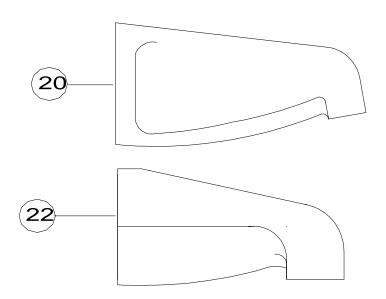
For items with I suffix only



The Easy Choice 2950 East 55<sup>th</sup> St. Cleveland, Ohio 44127 Phone:(216)883-0220 Fax: (216)883-0875 www.CentralBrass.com

# MODEL NOS. <u>0950</u> <u>0958</u> <u>0968</u> <u>80968</u> Three-Valve Bath & Shower Fitting I.P. Unions 8-inch Centers





The Easy Choice 2950 East 55<sup>th</sup> St. Cleveland, Ohio 44127 Phone:(216)883-0220 Fax: (216)883-0875 www.CentralBrass.com

# MODEL NOS. <u>0950</u> <u>0958</u> <u>0968</u> <u>80968</u> Three-Valve Bath & Shower Fitting I.P. Unions 8-inch Centers

### REPLACEMENT PARTS

#	Part #	Description		
Α	G-508-C	Large Canopy Handle indexed C with Screw (X107-F)		
Α	G-508-H	Large Canopy Handle indexed H with Screw (X107-F)		
Α	G-508-D	Large Canopy Handle indexed with Arrow for Diverter with Screw (X107-F)		
В	G-1549-CT	Corner Stem & Bonnet Group with Seat Washer (X901-WN), Screw (X104) & Gasket (1028-Y) for 0950, 0958 & 0968 only		
С	K-3-CT	Complete Corner Stem Assembly with Gasket (X1028-Y) & Bronze Seat (X263-BC) for 0950, 0958 & 0968 only		
С	K-351-C	Ceramic-disc Stem Cartridge Cold with Gasket (X1028-Y) for item 80968 only		
D	G-1588-CT	Diverter Stem & Bonnet Group with Seat Washer (X901-WN) & Screw (X104)		
Е	K-3-DT	Complete Diverter Stem Assembly With Gasket (X1028-Y) & Bronze Seat (X263-BC)		
F	G-30	IP Union Sleeve (X1875) & Nut (X1876-BB)		
G	XSU-353-ERS	Ceramic-disc Stem Cartridge Hot with Gasket (X1028-Y) for item 80997 only		
Н	3007-6	6-inch Shower Arm (714-WT-02) & Flange (X1035-SS)		
J	G-3113-6	Shower Head (3034-1/2-02), 6-inch Shower Arm (714-WT-02) & Flange (X1035-SS)		
1	X107-F	Handle Screw (25 pcs per pack)		
2	521-B	Escutcheon		
3	X269-29/16	2 <sup>9</sup> / <sub>16</sub> Long Nipple (10 pcs per pack)		
4	X765-TA	Packing Nut (6 pcs per pack)		
5	X814-BA	Packing (10 pcs per pack)		
6	X4-L	Packing Washer (6 pcs per pack)		
7	X901-WNN	Seat Washer (25 pcs per pack)		
8	X104	Seat Washer Screw (25 pcs per pack)		
9	X1028-Y	Gasket (25 pcs per pack)		
10	XPF-263-B	Replacement Seat (4 pcs per pack)		
11	X4-N	Celcon Washer for diverter stem (6 pcs per pack)		
12	X1875	IP Union Sleeve (2 pcs per pack)		
13	X1876-BB	Coupling Nut (2 pcs per pack)		
14	1037-ES	Escutcheon Sleeve for I suffix Integral Valve only		
15	1037-ET	Teardrop Escutcheon for I suffix Integral Valve only		
16	1037-ER	Diverter Escutcheon for I suffix Integral Valve only		
17	X353-DH	Packing Nut (10 pcs per pack) for I suffix Integral Valve only		
18	X353-CW	Packing (10 pcs per pack) for I suffix Integral Valve only		
19	X193-B	Brass Washer (6 pcs per pack) for I suffix Integral Valve only		
20	3145-D	1/2 IPS Brass Spout for item 0958, 0968 & 80968 only		
22	3154-Z	Zamak Spout for item 0958-Z, 0968-Z & 80968-Z only		
23	X1035-SS	Shower Arm Flange (10 pcs per pack)		
24	714-WT-02	6-inch Shower Arm		
25	3034-1/2-02	Shower Head 2.5 GPM		
	T-3	Handle Trim Set with Cold, Hot & Arrow indexed handles with screws and three escutcheons packed in a box		

- If faucet has round handles (G-508) or (80 suffix), use two Cold stem assemblies
- If faucet has lever handles, use one Hot and one Cold stem assemblies



The Easy Choice 2950 East 55<sup>th</sup> St. Cleveland, Ohio 44127 Phone:(216)883-0220 Fax: (216)883-0875 www.CentralBrass.com

## MODEL NOS. <u>0950</u> <u>0958</u> <u>0968</u> <u>80968</u> Three-Valve Bath & Shower Fitting I.P. Unions 8-inch Centers

## OPTIONS & REPLACEMENT PARTS for options (see replacement part sheets for individual items)

Suffix Number	Replaces Item #	Part Number	Description
80	Α	K-505-1C	Silver Crown Acrylic Handles with indexed C metal button (G-503-M-02)
		K-505-1H	Silver Crown Acrylic Handles with indexed H metal button (G-503-M-02)
		K-505-1D	Silver Crown Acrylic Handles with indexed with Arrow metal button (503-MD) for diverter
		X126-625B	Handle Screw for Acrylic Handles suffix 80 (6 pcs per pack)
		G-503-M-02	Metal indexed buttons C & H for Acrylic Handles suffix 80 (one pair per pack)
		503-MD	Metal button indexed with an arrow for diverter handle (1 pc)
С	F	G-30-C	Direct Sweat Union Sleeve (X1875) & Nut (X1876-BB) For C suffix items only
	12	X1875-C	Direct Sweat Union Sleeve (2 pcs per pack) for Item with C suffix
	10	X263-BC	Bronze Replacement Seat (10 pcs per pack)
	Н	3007-8	8-inch Shower Arm (714-WT-02) & Flange (X1035-SS)
	F	G-3113-8	8-inch Shower Arm (714-WT-02), Shower Head (3034-1/2-02), & Flange (X1035-SS)
		Accessories	
		G-1548-ET	Stem Extension with Screw (X105-F)
		X105-F	Screw for stem extension (4 pcs per pack)
Prefix Number	Replaces Item #	Part Number	Description
8	С	K-351-C	Ceramic-disc Stem Cartridge Cold with Gasket (X1028-Y)
8	С	K-351-H	Ceramic-disc Stem Cartridge Hot with Gasket (X1028-Y)
		For item	80968 only

- If faucet has round handles (G-508) or (80 suffix), use two K-351-C Cold stem assemblies
- If faucet has lever handles, use one Hot and one Cold stem assemblies



The Easy Choice 2950 East 55<sup>th</sup> St. Cleveland, Ohio 44127 Phone:(216)883-0220 Fax: (216)883-0875 www.CentralBrass.com MODEL NOS. <u>0950</u> <u>0958</u> <u>0968</u> <u>80968</u>

Three-Valve Bath & Shower Fitting
I.P. Unions 8-inch Centers

For item 80968 only

K-351-C

K-351-H

Ceramic-disc Stem Cartridges
with Gasket for Bath Valves

\*

REPLACEMENT
PARTS

#	Part Number	Description
	K-351-C	Ceramic-disc Stem Cartridge Cold with Gasket (X1028-Y)
	K-351-H	Ceramic-disc Stem Cartridge Hot with Gasket (X1028-Y)
1	X1028-Y	Gasket (25 pcs per pack)

- If faucet has round handles (G-508) or (80 suffix), use two K-351-C Cold stem assemblies
- If faucet has lever handles, use one Hot and one Cold stem assemblies

The Easy Choice 2950 East 55th St. Cleveland, Ohio 44127 Phone: (216)883-0220 Fax: (216)883-0875 www.CentralBrass.com

MODEL NOS. <u>0950</u> <u>0958</u> <u>0968</u> <u>80968</u> Three-Valve Bath & Shower Fitting I.P. Unions 8-inch Centers

### K-351-C & K-351-H

Installation Instructions to replace Compression Stem Assemblies with Ceramic-Disc Cartridges

#### **DISASSEMBLY**

- 1. Turn off water supply.
- 2. Remove handle and trim.
- 3. Remove old ceramic stem assembly using an adjustable wrench and turning counterclockwise.

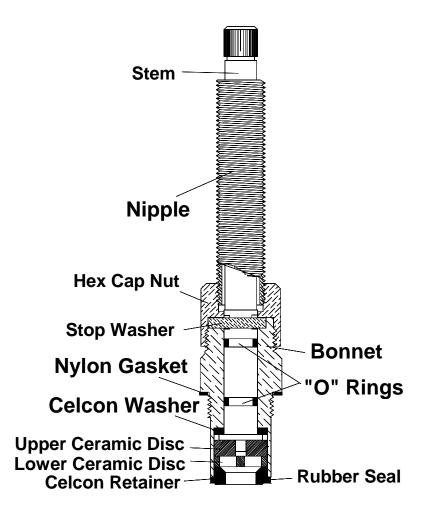
#### **ASSEMBLY**

- 1. Insert stem cartridge (with nylon gasket) into faucet. All components of the ceramic disc unit must be assembled as shown in the illustration.
- 2. Using an adjustable wrench, turn stem assembly clockwise with no more than 18 ft-lbs of torque, until secure.

CAUTION: 18 ft-lbs is produced with a good pull on an 8-inch long wrench. DO NOT OVERTIGHTEN.

- 3. Turn unit to off position and turn on water supplies. Check for leakage around nylon gasket. If leaking, tighten stem slowly until leaking stops.
- 4. If the "on to off" rotation of the handle is incorrect, it may be reversed by removing the hex cap nut from the unit (see diagram) and sliding the stop washer off stem. Turn stop washer over, slide stop washer back onto unit and replace hex cap nut.
- 5. Replace handle and trim.

NOTE: If Cartridge becomes disassembled, replace components as shown in illustration. Ceramic discs must be positioned with the polished seal surfaces together.



- If faucet has round handles (G-508) or (80 suffix), use two K-351-C Cold stem assemblies
- If faucet has lever handles, use one Hot and one Cold stem assemblies