## **Central Brass**

C O M P A N Y Brecksville, Ohio 44141

Phone: (216) 883-0220 Fax: (440) 526-5745

www.CentralBrass.com

MODEL NOS.

0048-TA 80048-TA
SINK FIXTURE

O-Ring Compression **0048-TA** 

1/4-Turn Compression

0048-TA-Q

Ceramic Units

80048-TA

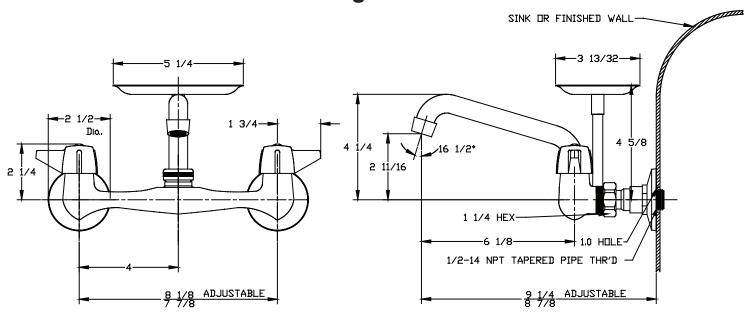
The wall mounted sink fitting is designed with a solid cast brass body with replaceable seats. The flanges are all brass and have 1/2-inch male pipe connections. The inlet supply location is adjustable by rotating the flange to obtain a 1/4-inch center variation. The 6-inch spout has a water saving aerator that limits the flow. The stems are all brass, with a double O-Ring seal and rubber seat washer (for compression stems) or ceramic sealing discs (for ceramic units). The canopy handles are zinc die cast with a chrome plated finish. The faucet and flanges are polished and copper, nickel, and chrome plated. The soap dish and post are brass with a chrome plated finish.

Flow Rate: 2.0 GPM @ 60 psi ADA Compliant and Meets ASME A112.18.1M Certified by IAPMO R&T to NSF/ANSI 61





#### **Installation Drawing**



# **Central Brass**

Brecksville, Ohio 44141

Phone: (216) 883-0220 Fax: (440) 526-5745

www.CentralBrass.com

MODEL NOS.

0048-TA 80048-TA
SINK FIXTURE

Suffix Options & Accessories

### Handle variations available





Faucets with lever, wrist or elbow handles with compression or ceramic stem cartridges are ADA compliant.

## Spout variations available

A1 - Suffix

8-inch Brass Tube Spout

A2 - Suffix

10-inch Brass Tube Spout

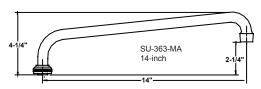
A3 - Suffix

12-inch Brass Tube Spout

A4 - Suffix

14-inch Brass Tube Spout

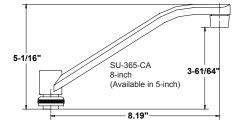
H - Suffix replaces A for hose end



A6 - Suffix

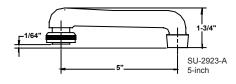
8-inch Brass D-Spout

H - Suffix replaces A for hose end




A9 - Suffix 5-inch Cast Brass Spout

H - Suffix replaces A for hose end



Cast Brass Spout Extension Accessory



## **Central Brass**

C O M P A N Y Brecksville, Ohio 44141

Phone: (216) 883-0220 Fax: (440) 526-5745

www.CentralBrass.com

#### **Parts Breakdown**

Part #

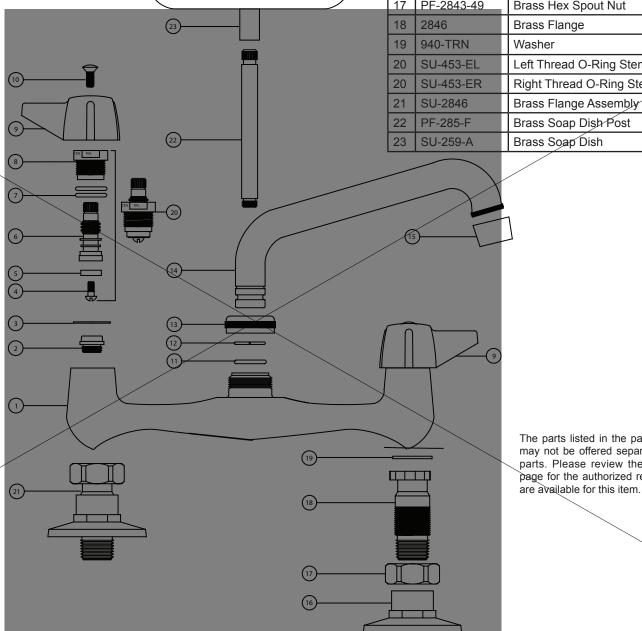
|   |          | 1 0 30 2                       |
|---|----------|--------------------------------|
| # | Part #   | Description                    |
| 1 | 2831-CP  | Brass Farucet Body             |
| 2 | 263-BC   | Bronze Seat                    |
| 3 | 1028-Y   | Nylon Gasket                   |
| 4 | 104      | Brass Seat Washer Screw        |
| 5 | 901-WNN  | Seat Washer                    |
| 6 | 453-FL   | Brass Left Threat O-Ring Stem  |
| 6 | 453-FR   | Brass Right Thread O-Ring Stem |
| 7 | 1038-453 | O-Ring                         |

| 8  | 453-EWC    | Brass Left Thread O-Ring Bonnet   |
|----|------------|-----------------------------------|
| 8  | 453-EWH    | Brass Right Thread O-Ring Bonnet  |
| 9  | 523-C      | Handle Indexed "C"                |
| 9  | 523-H      | Handle Indexed "H"                |
| 10 | 107-F      | Brass Phillips Head Screw         |
| 11 | 1038-KN    | O-Ring                            |
| 12 | 166-FN     | Stainless Steel Snap Ring         |
| 13 | PF-782-D   | Brass Spout Nut                   |
| 14 | PF-2924    | Brass Swivel Spout                |
| 15 | 30-M       | Female Aerator                    |
| 16 | 1146       | Flange                            |
| 17 | PF-2843-49 | Brass Hex Spout Nut               |
| 18 | 2846       | Brass Flange                      |
| 19 | 940-TRN    | Washer                            |
| 20 | SU-453-EL  | Left Thread O-Ring Stem Assembly  |
| 20 | SU-453-ER  | Right Thread O-Ring Stem Assembly |
|    |            |                                   |

Description

MODEL NOS. 0048-TA

**SINK FIXTURE** 



The parts listed in the parts breakdown above may not be offered separately as replacement parts. Please review the Replacement Parts page for the authorized replacement parts that are available for this item.