

ANTIQUE_{TM}

Features

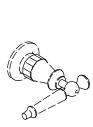
- Brass construction
- Brass valve bodies
- · Quarter-turn washerless ceramic disc valves
- For 8" (203 mm) centers
- Available with six-prong or lever handles

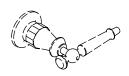
Codes/Standards Applicable

Specified model meets or exceeds the following:

• ASME A112.18.1/CSA B125.1







Colors/Finishes

- CP: Polished Chrome
- PB: Vibrant® Polished Brass
- Other: Refer to Price Book for additional colors/finishes

Accessories

- CP: Polished Chrome
- PB: Vibrant_® Polished Brass
- Other: Refer to Price Book for additional colors/finishes

Specified Model

Model	Description						Q ₀
K-124-3	Valve trim with six-prong handles	☐ CP	□ PB	□ Other			
K-124-4	Valve trim with lever handles				□ CP	□ PB	☐ Other
Optional Accessories							
K-9639	Large lever insert, single				☐ CP	□ PB	
K-9659	Large lever insert, single						☐ Other
56373	Deep roughing-in kit for wall-mount and shower faucets				□ CP		□ Other

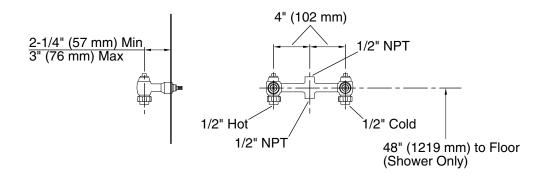
Product Specification

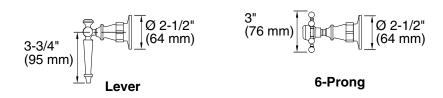
Two-handle valver trim shall be of brass construction and feature brass valve bodies. Valve trim shall feature 1/2" quarter-turn washerless ceramic disc valves. Valve trim shall include 8" (203 mm) centers and handles. Valve trim shall be Kohler Model K-124-____-___.

ANTIQUE_{TM}

Installation Notes

Install this product according to the installation guide.





Product Diagram

