



FEATURES

· Easily adjustable rotary switches

 Mates with LMI and other common metering pumps



GENERAL INFORMATION

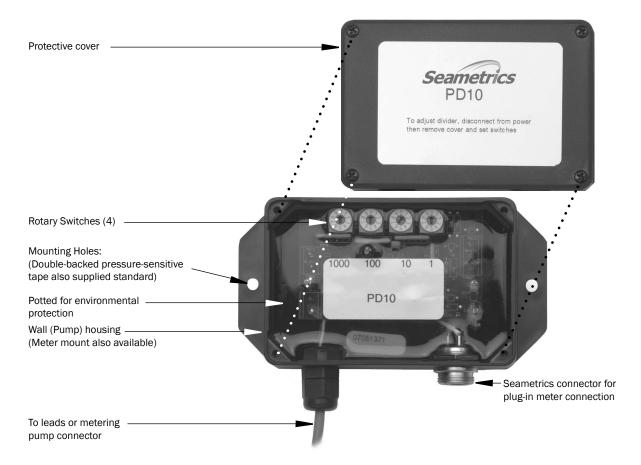
Designed for use as a meter accessory, the PD10 divider is used primarily for pacing electronic metering pumps. Any number from one to 9999 can be set on rotary switches. Each time the divider has received the set number of pulses from the meter, it puts out one pulse to stroke the pump. The PD10 is also useful in boiler and cooling tower feed and bleed operations, and for lowering frequency output of high frequency meters. Compatible with all Seametrics flow meters, the PD10 creates a programmable pulse meter with an easily adjustable pulse rate.

The PD10 comes in two different housings: an enclosure that can be mounted near the pump, and a watertight housing for mounting on the meter.

Power for the PD10 can be supplied by the metering pump if the pump has a sensor power supply. This is the case with LMI externally-paced metering pumps. Some pumps require an external power supply, available from Seametrics. LMI and Seametrics connectors are available.



FEATURES



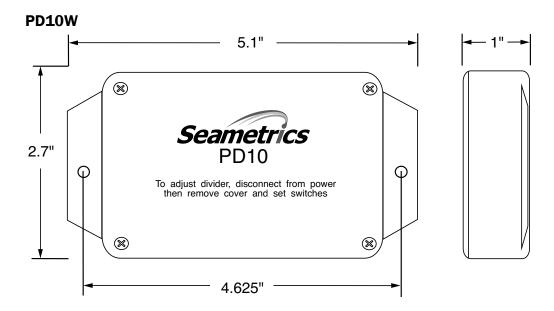
SPECIFICATIONS*

Enclosure	Wall (Pump) Mount	Epoxy-encapsulated ABS housing with cover	
	Meter Mount	Cast aluminum sealed housing	
Temperature		0° to 130° F (-18° to 55° C)	
Divider Range		1 to 9999	
Setting Mechanism		Rotary switches	
Power		7 - 30 Vdc @ 4 mA	
Maximum Sensor Load		20 mA	
Maximum Input Frequency		350 Hz (pulses/second)	
Maximum Output Frequency		8 Hz (pulses/second)	
Output		Solid state relay; 0-250 V, 170 mA max AC/DC	
Output Pulse Width		0.1 second	
Input Connection	Wall Mount	Seametrics connector	
	Meter Mount	Terminal	
Output Connection	n Wall Mount	Pump connector on 24 inch lead	
	Meter Mount	Comes with 18 foot lead	

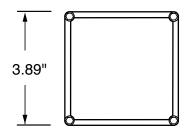
^{*}Specifications subject to change • Please consult our website for current data (www.seametrics.com).

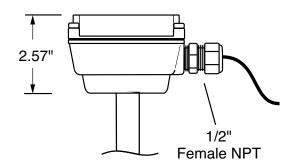


DIMENSIONS



PD10M

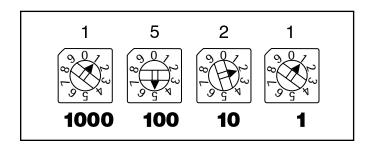


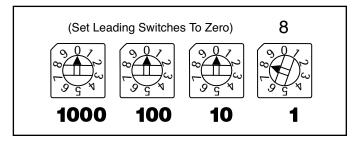


ROTARY SWITCHES

The PD10 allows very easy changing of pulse rates using rotary switches. The four numbered rotary switches marked "1000", "100", "10", and "1" control the ratio of meter pulses to pump strokes, simply by rotating the dials to the appropriate setting.

In the examples below, the pumps would stroke once when the meter pulses 1521 times, or 8 times, respectively.







HOW TO ORDER

MODEL	MOUNTING	OPTIONS
PD10	Meter Mount = M	LMI pump connector, 4 pin = -06
	Wall Mount = W	
		LMI pump connector, 5 pin = -100
ACCESSORIES		
Plug-in power converter, 100	-115 Vac, 24 Vdc (powered applications only) = PC3	
	p, 12 feet (PD10M only) = 100039	

CONTACT YOUR SUPPLIER