Miele

### PureLine 24" Steam Oven

DG 6600





## PureLine 60cm Steam Oven DG 6600





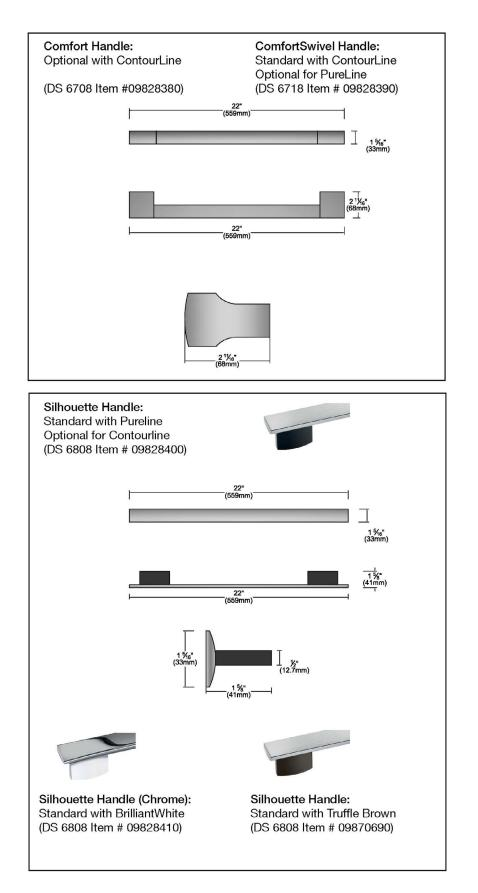
#### DG 6600 Features:

- SensorTronic controls: 5-line TFT display with laterally positioned sensor controls that clearly present menu content
- MultiSteam technology delivers powerful external steam generation and optimum steam distribution via 8 inlet ports
- MultiSteam logo illuminates on the back cavity for a "wow" effect
- 1.34 cu.ft. (38L) cavity 26% more capacity on 4 shelf levels
- Steam reduction creates a safe environment when opening the door and removing your food
- Easy clean-up through stainless steel cavity
- MasterChef menu offers over 150 food types to cook to perfection
- 1/2 gallon dishwasher-safe water container
- A ClearView door and interior lighting allow you to see into the steam oven as it's cooking
- The simple yet sleek Silhouette handle seems to float enhancing its modern design lines

SPECIFICATIONS	
DG 6600 — Item 23660050USA	
Overall Unit Width - Excluding Fascia Dimension	21³/₄" (553 mm)
Overall Height - Excluding Fascia Dimension	17 <sup>9</sup> / <sub>16</sub> " (446 mm)
Overall Unit Depth - Excluding Fascia Dimension	21⁵/₃" (549 mm)
Oven Door Clearance	12 <sup>7</sup> / <sub>8</sub> " (326 mm)
Overall Fascia Dimensions	23 <sup>7</sup> /16" (595 mm) W x 18" (455.5 mm) H x <sup>7</sup> /8" (23 mm) D
Built-In	
Minimum Cabinet Width	22 <sup>1</sup> / <sub>16</sub> " (560 mm)
Minimum Cabinet Depth	21⁵/₃" (550 mm)
Minimum Cabinet Opening Height	17 <sup>11</sup> / <sub>16</sub> " (450 mm)
Minimum Base Support	60 lbs (27 kg)
Additional Cut-outs Required	Power cord cut-out
Electrical	
Electrical Requirements	208/240V, 60Hz, 20A
Power Cord	Molded - NEMA 6-20 plug, 5 ft (1.5 m)
Cut out for power cord	Minimum 3" square
Shipping	
Shipping Weight	65 lbs (29.5 kg)
Shipping Dimensions	26 <sup>7</sup> / <sub>32</sub> " W x 21 <sup>5</sup> / <sub>8</sub> " H x 23 <sup>1</sup> / <sub>16</sub> " L
Support	
Call Miele	800.843.7231
Miele Website	℃ <sup>®</sup> www.mieleusa.com
20/20 Link	ී2020technologies.com

## PureLine 60cm Steam Oven DG 6600

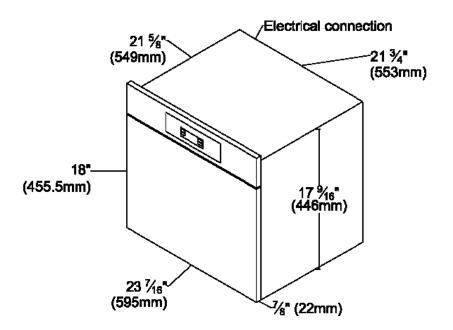




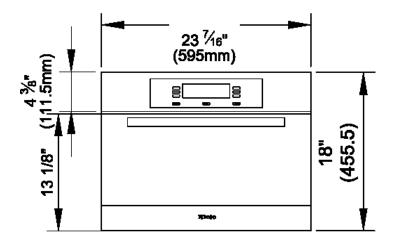


#### **PRODUCT VIEWS**

**Isometric View** 



Front View

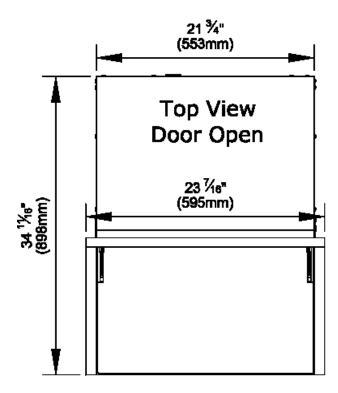


# PureLine 60cm Steam Oven DG 6600

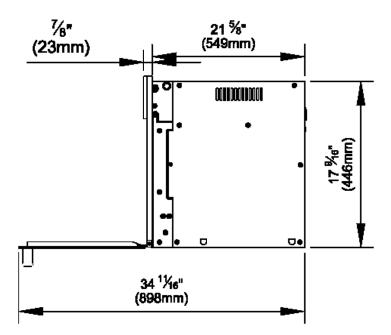


#### **PRODUCT VIEWS**

Top View



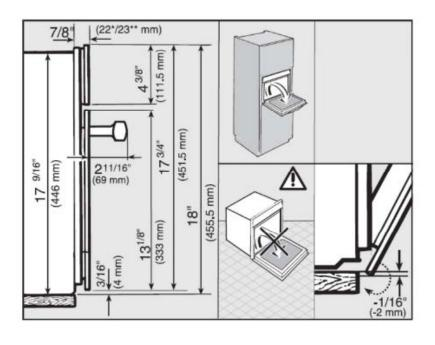
Side View



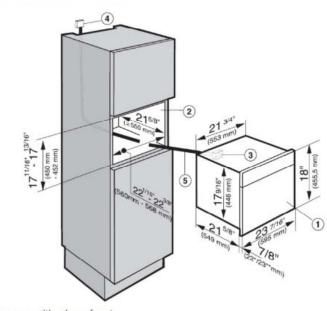


#### INSTALLATION SPECIFICATIONS

Door Swing and Face Detail



#### Installation in Tall Cabinet



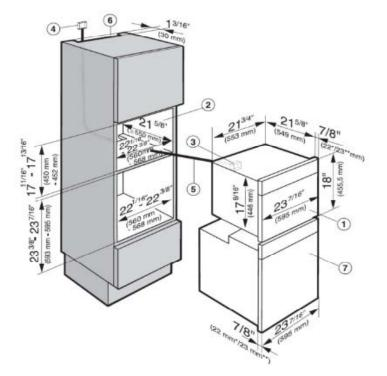
- \* Appliances with glass front \*\* Appliances with metal front
- 1 Built-in steam oven
- Installation niche
- 3 Power cord Connection on the appliance
- ④ Recommended location of the electrical outlet
- S Power cord

### PureLine 60cm Steam Oven DG 6600



#### INSTALLATION SPECIFICATIONS

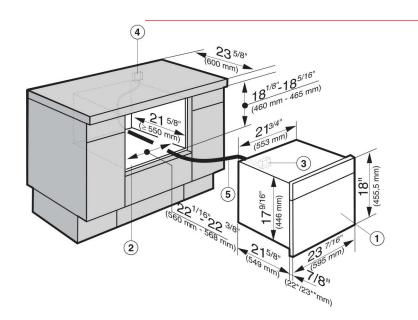
Installation above 60cm Oven



- \* Appliances with glass front
  \*\* Appliances with metal front
- Built-in steam oven
- Installation niche
- 3 Power cord Connection on the appliance
- ④ Recommended location of the electrical outlet
- S Power cord
- (6) Cut-out for ventilation when combined with a self-cleaning oven

Oven

#### Installation Under Counter



- 1 Steam oven
- 2 Niche
- (3) Pass-through for the power cord
- ④ Recommended position for electrical outlet
- (5) Power cord
- \* Glass front / \*\* Metal front