

# **Glass Fillers**

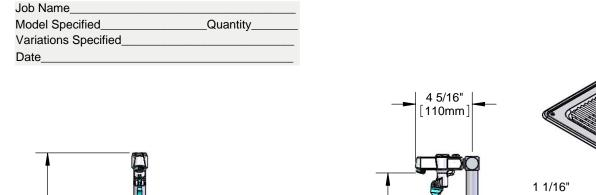
5GF-8P-WS

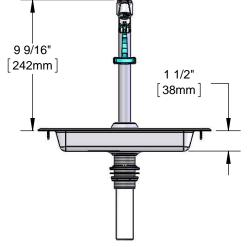
TAG:

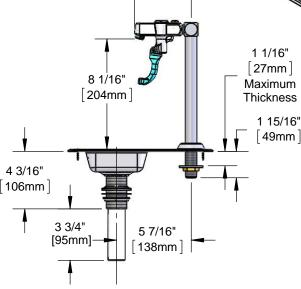
Water Station

## **Architect/Engineering Specifications:**

Deck mount water station with polished chrome plated brass body pedestal type glass filler, adjustable flow outlet, push back actuation arm, pedestal with adjustable deck flange, 18 gauge stainless steel drip pan with drip in grid and 1 1/4" drain. Certiified to ASME A112.18.1\CSA B125.1, NSF 61-Section 9 and NSF 372. Meets ADA ANSI\ICC A117.1 requirments.







#### Features & Benefits:

- · Deck mount water station
- 8" deck mount glass filler w/ polished chrome plated brass body
- · Screw driver adjustable flow outlet
- · Instantaneous shut-off
- 1/2" NPT male inlet
- Pedestal w/ adjustable Ø2" flange
- 1 1/4" Drain
- Material: Polished chrome plated brass body & pedestal, chrome plated metal flange, 18 gauge stainless steel drip pan and stainless steel grid

### **Product Compliance:**

- ASME A112.18.1 / CSA B125.1
- NSF 61 Section 9
- NSF 372 (Low Lead Content)
- ANSI A117.1 (ADA)

## Warranty: One Year (Limited)

#### **Performance Data:**

Pressure: 20 - 125 psi
Temperature: 40°F - 140°F

Flow Rate: 0.25 GPM min @ 60 psi

2.50 GPM max @ 60 psi

Discharge Rate: 18.00 GPM













